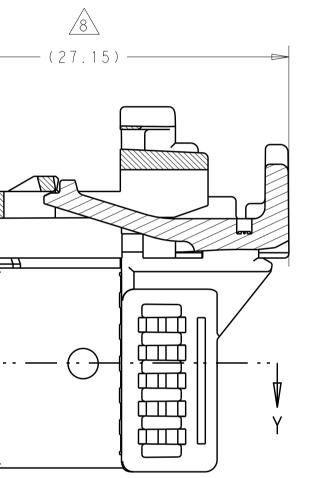
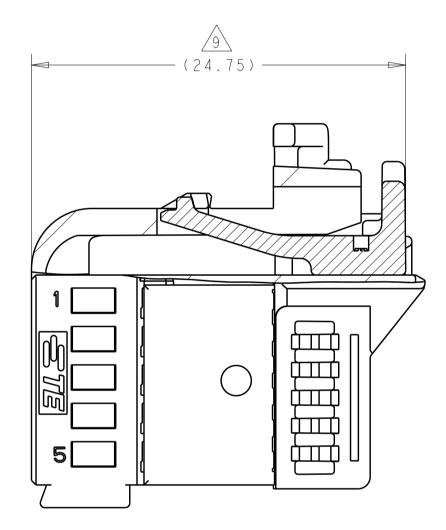


(3.50)

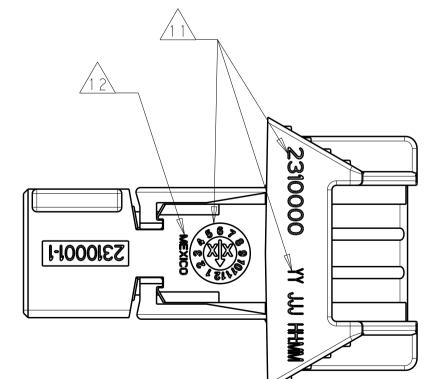
4805 (3/13)

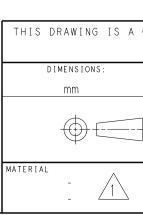
5	4	3	





section X-X CPA SHOWN IN LOCKED POSITION





				1			
			REVISIONS				
Р	LTR		DESCRIPTION		DATE	DWN	APV
	А	REV PER ECO-	19-015814		170CT2019	КM	AS

▲ MATERIAL: HOUSING-PBT GF15% , CPA-PBT GF30%.

2. REFER TO PRODUCT GROUP DRAWING 929454 FOR TERMINAL CONTACT INFORMATION. THIS PLUG WILL NOT WORK WITH TERMINALS DESIGNED FOR INDIVIDUAL WIRE SEALS. 3. SEE APPLICATION SPEC.114-13143 FOR TEST PROBE LOCATION LAYOUT.

WHEN SECONDARY LOCK IS TRANSITIONED FROM THE OPEN TO THE CLOSED POSITION THE PLASTIC ATTACHING THE SECONDARY LOCK IS ALLOWED/ASSUMED TO BREAK AWAY IN THE AREA SHOWN (TYPICAL).

5. REFERENCE TE CONNECTIVITY DRAWING NUMBER 2310000-INT FOR MATING INTERFACE DESIGN.

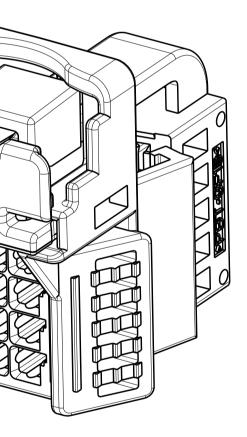
DURING SHIPPING THESE WEBS MAY BE FRACTURED, AND UP TO 1% OF PARTS MAY HAVE ONE OR BOTH SECONDARY LOCKS IN THE CLOSED POSTION. REFER TO APPLICATION SPEC 114-13143 FOR INSTRUCTION ON USING PARTS IN THIS CONDITION.

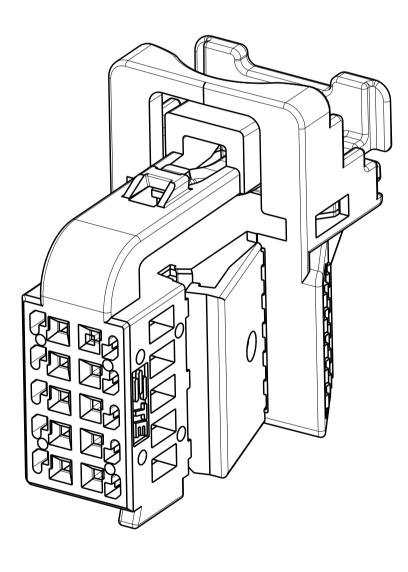
B CPA (WHEN APPLICABLE) TO BE SHIPPED IN THE PRE-LOCKED POSITION.

CPA IN FULLY LOCKED CONDITION.

10. PART NUMBER 2310000-1 SHOWN ON DRAWING.

A MARK WITH THE ASSEMBLY PART NUMBER AND YEAR, JULIAN DATE CODE, HOUR, MINUTE IN YY JJ HH:MM FORMAT ON GENERAL LOCATION. for salable product manufactured in mexico the word "mexico" MUST BE MARKED ON THE PART PER TEC-115-83





ISOMETRIC VIEW

	-	CUSTOMER DRAWING			EET OF REV A	
	FINISH	WEIGHT _	A 1 0 0 7 7 9 C - 2	2310000		
	4 PLC ±- ANGLES ±-	114-13143	SIZE CAGE CODE DRAWING	6 NO	RESTRICTED TO	
	2 PLC ±0.20 3 PLC ±-	APPLICATION SPEC	-			
1 PLC \pm			10 POSITION MQS CONNECTOR			
_	0 PLC ±-	D. BROWN product spec	PLUG ASSEME			
OTHERWISE SPECIFIED: APVD 230CT2017						
		снк 230CT2017 А. STOYANOV			Connectivity	
С	ONTROLLED DOCUMENT.	DWN 230CT2017 M. BHAVANA		те с	`appactivity	
					NUMBER	
			COLOUR	KEYING	PART	
			BLACK	A	2310000-1	
			LIGHT GRA	Y B	2310000-2	