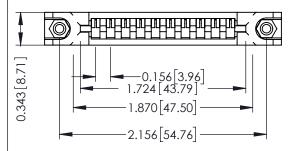
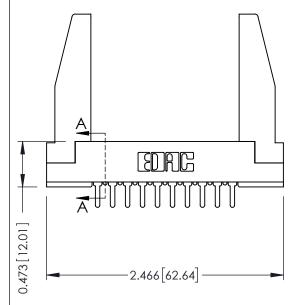
**Mounting Option** In-Line Card Guides **Contact Detail** 

PC Tail .046x.013(1.17x0.33) - Tail LG=.213(5.41) .156 [3.96] Contact Spacing x .200 [5.08] Row Spacing

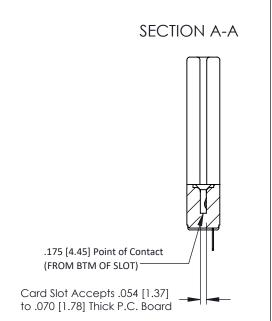






## **See Accompanying Pages for:**

- **Contact Bend Details**
- **Mounting Options**



	307 / 357 Card Edge Connector	
Part Number: 357-010-525-178		



ACAD REFERENCE NO	. 307 ENG MASTER
DRAWN: J.LEE	DATE: <b>AUG. 11/09</b>
CHECKED:	DATE:
SCALE: NTS	SHEET 1 OF 3
DRAWING NUMBER	ISSUE
307 Assembly	1



