Mounting Option
No Mounting Lugs

**Contact Detail** 

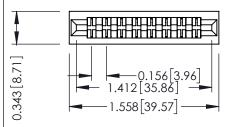
Extender Board Bend (Code 422 Contacts)
.156 [3.96] Contact Spacing x .200 [5.08] Row Spacing

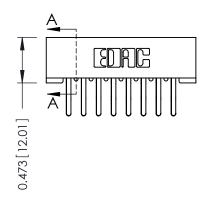
THIS IS A C.A.D. GENERATED DRAWING
DO NOT MAKE MANUAL REVISIONS TO MAS

ER.

ISSUE NUMBER

ORIGINAL





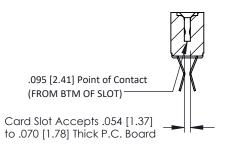
## **See Accompanying Pages for:**

- Contact Bend Details
- Mounting Options

SECTION A-A

307 ENG MASTER
DATE: AUG. 11/09

SHEET 1 OF 3



J.LEE

307 Assembly

NTS

DRAWING NUMBER

307 / 357 Card Edge Connector		
	307-016-460-2	
	EDAC INC TORONTO, ONTARIO	THESE DRAWINGS AND SPECIFIC ARE THE PROPERTY OF EDAC II SHALL NOT BE REPRODUCED, OF OR USED AS THE BASIS FOR T

YOUR CONNECTION TO QUALITY & SERVICE WITHOUT WRITTEN PERMISSION.



