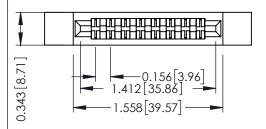
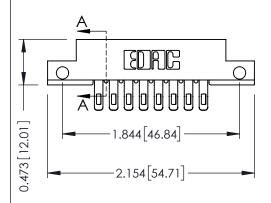
**Mounting Option** 

**Contact Detail** 

.128 (3.25) Dia. Side Mounting Holes Extender Board Bend (Code 400 Contacts) .156 [3.96] Contact Spacing x .200 [5.08] Row Spacing







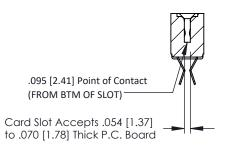
## **See Accompanying Pages for:**

- **Contact Bend Details**
- **Mounting Options**

## SECTION A-A

307 ENG MASTER DATE: AUG. 11/09

SHEET 1 OF 3



| 307 / 357 Card Edge Connector |                            |   | ACAD REFERENCE NO. |    |
|-------------------------------|----------------------------|---|--------------------|----|
| Part Number: 357-016-455-212  |                            | DRAWN: J.LEE  | D                  |    |
|                               |                            | CHECKED:  | D                  |    |
|                               | EDAC INC                   | THESE DRAWINGS AND SPECIFICATIONS ARE THE PROPERTY OF EDAC INCAND | SCALE: NTS         | S  |
|                               | TORONTO, ONTARIO<br>CANADA | SHALL NOT BE REPRODUCED, OR COPIED OR USED AS THE BASIS FOR THE   | DRAWING NUMBER     |    |
| YOUR CONNECTION TO            | OHALITY & SERVICE          | MANUFACTURE OR SALE OF APPARATUS                                  | 307 Assembl        | ly |



