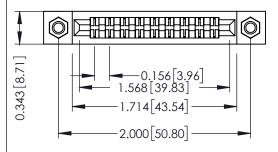
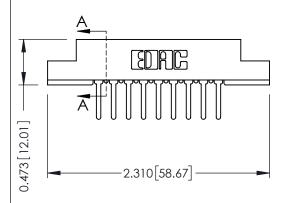
Mounting Option M3-0.5 Metric Threaded Inserts **Contact Detail**

PC Tail .046x.013(1.17x0.33) - Tail LG=.358(9.09) .156 [3.96] Contact Spacing x .200 [5.08] Row Spacing

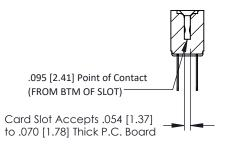




See Accompanying Pages for:

- **Contact Bend Details**
- **Mounting Options**

SECTION A-A



307 / 357 Card Edge Connector Part Number: 357-018-422-207		ACAD REFERENCE NO. 307 ENG MASTER			
		DRAWN:	J.LEE	DATE: AU	IG. 11/09
		CHECKED:		DATE:	
TORONTO, ONTARIO CANADA	ARE THE PROPERTY OF EDAC INC. AND SHALL NOT BE REPRODUCED, OR COPIED OR USED AS THE BASIS FOR THE MANUFACTURE OR SALE OF APPARATUS	SCALE:	NTS	SHEET	1 OF 3
		DRAWING	NUMBER		ISSUE
		3	07 Assembly		1



