
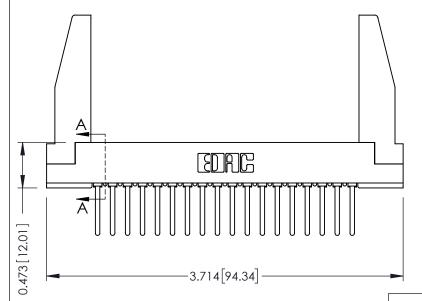
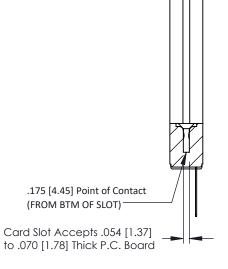
Mounting Option In-Line Card Guides **Contact Detail**

Wire Wrap .046x.014(1.17x0.36) - Tail LG=.495(12.57) .156 [3.96] Contact Spacing x .200 [5.08] Row Spacing





SECTION A-A



307 / 357 Card Edge Connector Part Number: 357-018-541-178

YOUR CONNECTION TO QUALITY & SERVICE

J.LEE DATE: AUG. 11/09 NTS SHEET 1 OF 3 307 Assembly

307 ENG MASTER

See Accompanying Pages for:

- **Contact Bend Details**
- **Mounting Options**



