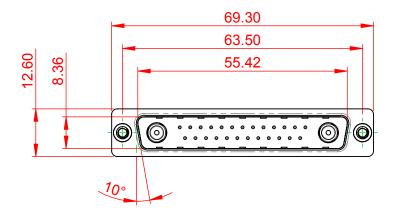
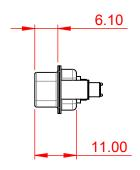


THIS IS A C.A.D. GENERATED DRAWING DO NOT MAKE MANUAL REVISIONS TO MASTER.



ISSUE NUMBER ORIGINAL





## NOTES:

MATERIAL:

HOUSING: THERMOPLASTIC POLYESTER, UL94V-0

SHELL: STEEL, Sn or Ni PLATED

CONTACT: COPPER ALLOY SEE ORDERING GUIDE FOR PLATING

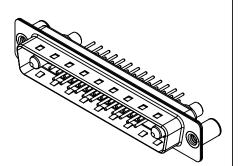
OPERATING TEMPERATURE: -55°C ~ 125°C



SIGNAL CONTACT RESISTANCE: 10mΩ MAX. INSULATOR RESISTANCE:  $5000M\Omega$  min.

**DIELECTRIC** 

WITHSTANDING VOLTAGE: 1000V AC rms



## 

## **COMBINATION D-SUB**



EDAC INC TORONTO, ONTARIO CANADA

THESE DRAWINGS AND SPECIFICATIONS ARE THE PROPERTY OF EDAC INC..AND SHALL NOT BE REPRODUCED,OR COPIED OR USED AS THE BASIS FOR THE MANUFACTURE OR SALE OF APPARATUS WITHOUT WRITTEN PERMISSION.

|          | SW REFERENCE NO.: 627 COMBO ASSEMBLY |                    |  |  |  |  |
|----------|--------------------------------------|--------------------|--|--|--|--|
|          | DRAWN: C.B                           | DATE: JAN. 01/2019 |  |  |  |  |
| CHECKED: |                                      | DATE:              |  |  |  |  |
|          | SCALE: (IN C.A.D. 1:1)               | SHEET 1 OF 4       |  |  |  |  |
|          | DRAWING NUMBER: 627-27W2224-4T3      |                    |  |  |  |  |

627-27W2224-4T3

PART NUMBER:

THIS SERIES FULLY CONFORMS TO THE EUROPEAN UNION DIRECTIVES 2011/65/EU FOR RoHS COMPLIANCY.

|   | SW REFERENCE NO.: 627 C         | COMBO ASSEMBLY     |  |  |  |  |
|---|---------------------------------|--------------------|--|--|--|--|
|   | DRAWN: C.B                      | DATE: JAN. 01/2019 |  |  |  |  |
|   | CHECKED:                        | DATE:              |  |  |  |  |
|   | SCALE: (IN C.A.D. 1:1)          | SHEET 1 OF 4       |  |  |  |  |
| ĺ | DRAWING NUMBER: 627 27W2224 4T3 |                    |  |  |  |  |

TOLERANCE UNLESS OTHERWISE SPECIFIED

.X ±0.25 .XX ±0.13 .XXX ±0.05

THIS IS A C.A.D. GENERATED DRAWING DO NOT MAKE MANUAL REVISIONS TO MASTER.



ISSUE NUMBER (1) ORIGINAL

00 2W2

(OO) o 2WK2

o(:o:

5W1

0000 3W3

0000)0 lοſ 3WK3

0...0 7W2

...0...

11W1

0(00000) 5W5

000 ....0 9W4

000::::0

13W3

0...... 17W2



000000:::

000:::::000

17W5

00000000 8W8

00::::::0 25W3

13W6

O :::::::::::: O 27W2

0000000

21W4

00000000 24W7







43W2

47W1

**COMBINATION D-SUB** 

YOUR CONNECTION TO QUALITY & SERVICE

EDAC INC TORONTO, ONTARIO CANADA

THESE DRAWINGS AND SPECIFICATIONS ARE THE PROPERTY OF EDAC INC..AND SHALL NOT BE REPRODUCED,OR COPIED OR USED AS THE BASIS FOR THE MANUFACTURE OR SALE OF APPARATUS WITHOUT WRITTEN PERMISSION.

627 COMBO ASSEMBLY SW REFERENCE NO.: DRAWN: DATE: JAN. 01/2019 CHECKED: DATE: SHEET 2 OF 6 SCALE: N.T.S ISSUE

627-27W2224-4T3 DRAWING NUMBER: 627-27W2224-4T3 PART NUMBER:

TOLERANCE
UNLESS OTHERWISE
SPECIFIED

.X ±0.25
.XX ±0.13

.XXX ±0.05

THIS IS A C.A.D. GENERATED DRAWING DO NOT MAKE MANUAL REVISIONS TO MASTER.



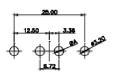
ORIGINAL

2W2 / 2WK2

3W3 / 3WK3

5W1 Male/Female

24W7 Male/Female









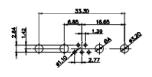
5W5 Male



8W8 Male



7W2 Male/Female



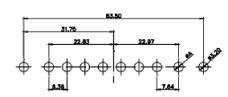
21W4 Male/Female



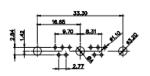
5W5 Female



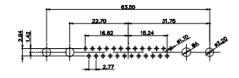
8W8 Female



11W1 Male/Female



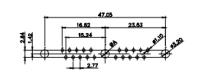
27W2 Male/Female



17W2 Male/Female



23.63 13.86 23.63 13.86 2.57 2.77 21W1 Male/Female



**COMBINATION D-SUB** 



EDAC INC
TORONTO, ONTARIO
CANADA
YOUR CONNECTION TO QUALITY & SERVICE

THESE DRAWINGS AND SPECIFICATIONS
ARE THE PROPERTY OF EDAC INC.,AND
SHALL NOT BE REPRODUCED, OR COPIED
OR USED AS THE BASIS FOR THE
MANUFACTURE OR SALE OF APPARATUS
WITHOUT WRITTEN PERMISSION.

| SW REFERENCE NO.:               | 627 C | OMBO AS | SEMI | BLY   |    |  |
|---------------------------------|-------|---------|------|-------|----|--|
| DRAWN: C.B                      |       | DATE:   | JAN. | 01/20 | 19 |  |
| CHECKED:                        |       | DATE:   |      |       |    |  |
| SCALE: N.T.S                    |       | SHEET   | 3    | OF    | 4  |  |
| DRAWING NUMBER: 627-27W2224-4T3 |       | ISSUE   | :    |       |    |  |

 DRAWING NUMBER:
 627-27W2224-4T3
 ISSUE

 PART NUMBER:
 627-27W2224-4T3
 1

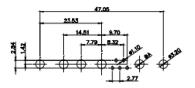


THIS IS A C.A.D. GENERATED DRAWING DO NOT MAKE MANUAL REVISIONS TO MASTER.



ISSUE NUMBER ORIGINAL

9W4 Male



25W3 Male



9W4 Female



25W3 Female



13W3 Male



36W4 Male



13W3 Female



36W4 Female



13W6 Male



43W2 Male



13W6 Female



43W2 Female



17W5 Male



47W1 Male



17W5 Female



47W1 Female

PART NUMBER:



## **COMBINATION D-SUB**



EDAC INC TORONTO, ONTARIO CANADA

THESE DRAWINGS AND SPECIFICATIONS ARE THE PROPERTY OF EDAC INC.,AND SHALL NOT BE REPRODUCED,OR COPIED OR USED AS THE BASIS FOR THE MANUFACTURE OR SALE OF APPARATUS WITHOUT WRITTEN PERMISSION.

| SW REFERENCE NO.: 627 COMBO ASSEMBLY |  |       |      |       |    |
|--------------------------------------|--|-------|------|-------|----|
| DRAWN: C.B                           |  | DATE: | JAN. | 01/20 | 19 |
| CHECKED:                             |  | DATE: |      |       |    |
| SCALE: N.T.S                         |  | SHEET | 4    | OF    | 4  |
| DRAWING NUMBER: 627-27W2224-4T3      |  | ISSUE |      |       |    |

627-27W2224-4T3