Mounting Option 01-No Mounting Lugs **Contact Detail** 

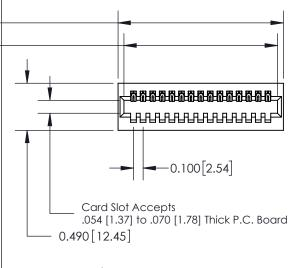
500-Wire Hole .050x.025(1.27x0.64) - Tail LG=.260(6.60) .100 [2.54] Contact Spacing x .300 [7.62] Row Spacing

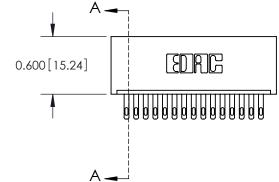
THIS IS A C.A.D. GENERATED DRAWING
DO NOT MAKE MANUAL REVISIONS TO MASTER.

SSUE NUMBER

ORIGINAL

-0.600[15.24]





See Accompanying Page for: Mounting Options

SECTION A-A

325 Card Edge Connector Part Number: 325-015-500-101		ACAD REFERENCE NO. 325 ENG MASTER				
		DRAWN:	J.LEE	DATE: O	CT. 06/09	
		CHECKED:		DATE:		
TORONTO, ONTARIO CANADA	THESE DRAWINGS AND SPECIFICATIONS ARE THE PROPERTY OF EDAC INC.,AND SHALL NOT BE REPRODUCED,OR COPIED OR USED AS THE BASIS FOR THE MANUFACTURE OR SALE OF APPARATUS WITHOUT WRITTEN PERMISSION.	SCALE:	NTS	SHEET	1 OF 2	
		DRAWING	NUMBER		ISSUE	
		3	25 Assembly		1	

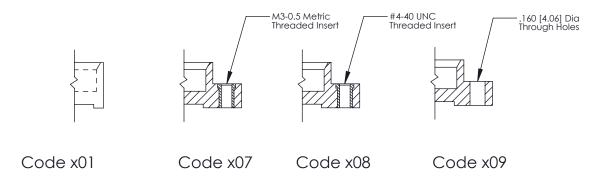
THIS IS A C.A.D. GENERATED DRAWING
DO NOT MAKE MANUAL REVISIONS TO MASTER.



SSUE NUMBER

DRIGINAL

1



325 Card Edge Connector Mounting Options		ACAD REFERENCE NO. 325 ENG MASTER					
		DRAWN:	J.LEE	DATE: O	CT. 06/09		
		CHECKED:		DATE:			
		THESE DRAWINGS AND SPECIFICATIONS	SCALE:	NTS	SHEET 2	2 OF 2	
I	ARE THE PROPERTY OF EDAC INC.,AND SHALL NOT BE REPRODUCED,OR COPIED OR USED AS THE BASIS FOR THE	DRAWING	NUMBER		ISSUE		
	YOUR CONNECTION TO QUALITY & SERV	CANADA	MANUFACTURE OR SALE OF APPARATUS	3	25 Assembly		1