3VA5215-0BB36-0AA0

Data sheet



molded case switch 3VA5 UL frame 250 max. sh-circ breaking capacity 65kA @ 480 V 3-pole, line protection MCS110, ln=150A without overload protection self-protection li=16 x ln cable connection on both sides

Model			
product brand name	SENTRON		
product designation	Molded-case circuit breaker		
product designation / according to UL file	HFAS		
Product version	Molded case switch		
design of the load switch / according to UL 489 / Heating, Air Conditioning, and Refrigeration circuit breaker (HACR Type)	Yes		
design of the load switch / according to UL 489 / High- Intensity-Discharge circuit breaker (HID Type)	No		
design of the load switch / according to UL 489 / Switching Duty circuit breaker (SWD Type)	No		
design of the overcurrent release	MCS110		
protection function of the overcurrent release	1		
number of poles	3		
General technical data			
rated insulation voltage Ui	800 V		
Max. rated operational voltage Ue with DC	750 V		
operating voltage / at AC / rated value	690 V		
power loss [W] / maximum	19.6 W		
Active power loss / for rated value of the current / at AC / in hot operating state / per pole	6.53 W		
mechanical service life (switching cycles) / typical	20 000		
Electrical endurance (switching cycles) / at AC-1 / at 380/415 V 50/60 Hz	8 000		
Electrical endurance (switching cycles) / at AC-1 / at 690 V 50/60 Hz	4 000		
electrical endurance (switching cycles) / at 480 V	8 000		
electrical endurance (switching cycles) / at 600 V	4 000		
Neutral conductors / upgradeable/retrofittable	No		
ground-fault monitoring version	without		
product function			
 communication function 	No		
other measurement function	No		
Net Weight	2.25 kg		
Current			
marking / according to UL 489 / 100%-rated breaker	No		
operational current			
● at 40 °C	150 A		
● at 45 °C	150 A		
● at 50 °C	150 A		

4.55.00	450.4			
• at 55 °C	150 A			
• at 60 °C	150 A			
• at 65 °C	150 A			
● at 70 °C	150 A			
Switching capacity according to IEC 60947				
design of short-circuit protection	For switching power values in DC networks, see the 3VA molded case circuit breaker device manual; link to be found under Service & Support in the last chapter			
Adjustable parameters				
Ground fault protection / tripping switchable / I2t=ON/OFF	No			
Mechanical Design				
height [in]	7.28 in			
Height	185 mm			
width [in]	4.13 in			
Width	105 mm			
depth [in]	3.27 in			
depth	83 mm			
Connections				
arrangement of electrical connectors / for main current circuit	Front connection			
type of electrical connection / for main current circuit	circular conductor terminal of	n both sides		
Type of connectable conductor cross-section, round conductor terminal, stranded	1 x (6 AWG - 350 kcmil)			
Auxiliary circuit				
product component				
 undervoltage release 	No			
 voltage trigger 	No			
trip indicator	No			
number of CO contacts / for auxiliary contacts	0			
Accessories				
product extension / optional / motor drive	Yes			
Environmental conditions				
protection class IP / on the front	IP40			
ambient temperature				
during operation / minimum	-25 °C			
during operation / maximum	70 °C			
during storage / minimum	-40 °C			
during storage / maximum	80 °C			
Certificates				
reference code / according to IEC 81346-2	Q			
certificate of suitability / as approval for NAVAL (no combat vessels) / supplement SB	Yes			
General Product Approval		EMC	Declaration of Conformity	



Confirmation









Declaration of Conformity

Marine / Shipping

other





Miscellaneous

Information- and Downloadcenter (Catalogs, Brochures,...)

http://www.siemens.com/lowvoltage/catalogs

Industry Mall (Online ordering system)

https://mall.industry.siemens.com/mall/en/en/Catalog/product?mlfb=3VA5215-0BB36-0AA0

Service&Support (Manuals, Certificates, Characteristics, FAQs,...)

https://support.industry.siemens.com/cs/ww/en/ps/3VA5215-0BB36-0AA0

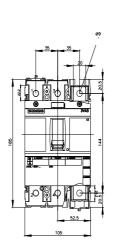
Image database (product images, 2D dimension drawings, 3D models, device circuit diagrams, ...) http://www.automation.siemens.com/bilddb/cax en.aspx?mlfb=3VA5215-0BB36-0AA0

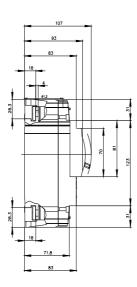
CAx-Online-Generator

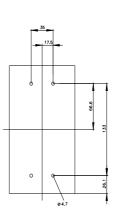
http://www.siemens.com/cax

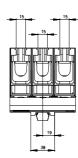
Tender specifications

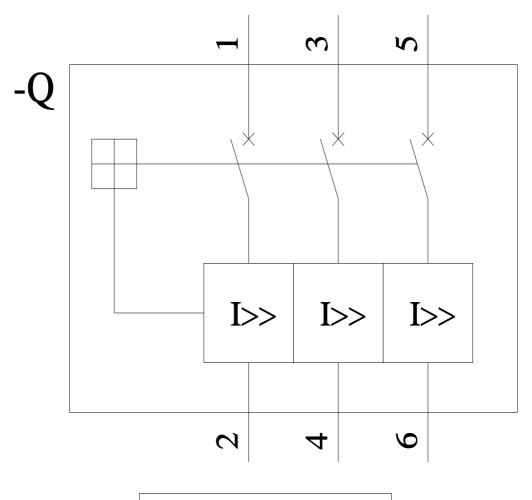
http://www.siemens.com/specifications

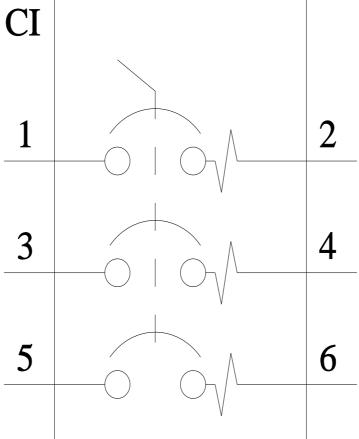












last modified: 7/15/2022 🖸