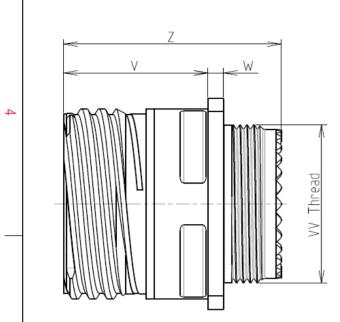

	т	۵	н п	 D	0
_					







LAYOUT SHOWN AS

Keying Shown as example

CHARACTERISTICS

-Salt Spray

BASIC SERIES:

SHELL SIZE : 11

SHELL TYPE : Square Flange Receptacle

PLATING : K = Passivated

Н

CONTACT TYPE : Standard Crimp Contact

-Mass

ယ

 \sim

-Standard : Based on MIL-DTL-38999 Series III

-Shell Material : Stainless Steel -Shell Plating : Passivated -Insulator : Thermoplastic -Contacts : Copper Alloy -Seals & Grommet : Silicon Elastomer -Contact Plating : Gold over copper Alloy 0.8µm minimum -Durability : 500 Mating cycles -Delivered with Souriau contacts and Accessories : -65°C to +200°C -Temperature Range

: 500 hours

: 29.28 g ± 10%

8D 0

G

11

Κ

35

Ρ

F

Ν

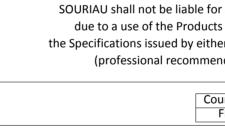
Connector dimension			
Dim	Nominal		
Р	3.25±0.2		
PP	4.93±0.2		
R1	20.62		
R2	18.26		
S	26.2±0.3		
V	20.83+0/-1.25		
W	2.1/2.5		
Z	31.5 Max		
VV THREAD	M15x1-6g		


ORIENTATION : N

CONTACT TYPE : PIN(500 Matings)

Е

CONTACT LAYOUT : 11-35





	Φ		A			
					4	
AS EXA	AMPLE				3	
s which er of t indation untry FR	non-conformit ch does not co he Parties or b on, technical n Jurisd	mply with by a third par	ty		2	
				_		
		CUSTOME		MOD N°		
Stee	customer drawing eel Receptacle 8D series					
ar :	NPRDS / PROJECT 859					
J.COM This document is the property of SOURIAU it must not be reproduced or communicated without permission						
	DRG N° 5PN-C			SHEET		
	B		A	_,_	J	
	_	•				

ſ		۵ ا	н т	m	D	O
		Contact Layout				Panel Cutout
4	-4	$\begin{array}{c} & & & & \\ & & & & \\ & & & & \\ & & & \\ & & & \\ & & & \\ & & & \\ & & & \\ & & & \\ & & & \\ &$			A	SQUARE FLANGE RECEPTACLE (TYPE 0) REAR MOUNTING
	2 +.085 (2.16) 3 +.138 (3.51) 4 +.138 (3.51) 5 +.085 (2.16) 6 +.000 (0.00) 7085 (2.10)	(Insert arrangement 11-35) Location Y-axis (mm) Location Y-axis (mm) Y-axis (mm) (mm) V-axis (mm) +146 (3.71) 8 -138 (3.51) -045 (1.14) +118 (3.00) 9 -138 (3.51) -045 (1.14) +045 (1.14) 10 -085 (2.16) +.118 (3.00) -045 (1.14) 11 +.000 (0.00) +.056 (1.42) -118 (3.00) 12 +.049 (1.24) 035 (0.89) 118 (3.00) - - - Applicable to MIL-DTL-38999 only) - - -				
ω		umber of Size Service Contact Supersedes contacts contacts rating location 13 22D M All MS27526-35				Dim ØA ØAA R1 ØT
						SOURIAU shall not be liable for any due to a use of the Products whi
N						the Specifications issued by either of (professional recommendation) Country FR
					A 07-10-20 ISS DATE Designed By:	PN: 8D011K
					TITLE SCALE	Stainless Stee General linear Tolerances:
					SOURIA	
					FORMAT A3	SOURIAU 8D011K3
	Н	G	F	E	D	С

