

## B36H3RGB-F6C0001HOU1930



#### **Features**

Package: RGB 3 in 1 package/4pin Polarity

Anti-Reflection resin


•View angle : >=120° (min 50% brightness)

Component solder able surface finish is gold

High contrast

## **Main Applications**

- Indoor display
- •Full color display
- Fine pitch application





DISCLAIMER	3
PRODUCT SPECIFICATIONS	4
ATTENTION: ELECTROSTATIC DISCHARGE (ESD) PROTECTION	5
LABEL SPECIFICATIONS	5
SPECIFICATIONS RANGE	7
PRODUCT FEATURES	8
ELECTRO-OPTICAL CHARACTERISTICS	8
PACKAGE OUTLINE DIMENSION AND RECOMMENDED SOLDERING PATTERN FOR REFLOW	
Soldering	8
ABSOLUTE MAXIMUM RATINGS	8
CHARACTERISTICS OF B36H3RGB-F6	9
PRECAUTION FOR USE	10
PACKAGING	11
TAPE DIMENSION	11
REEL DIMENSION	12
Packing	12
DRY PACK	13
BAKING	13
PRECAUTIONS	13
REFLOW SOLDERING	14
Reworking	14
CLEANING	14
Revise History	16

Official Product	HT Part No. B36H3RGB-F6C0001HOU1930 Customer Part No.			Data Sheet No.
Tentative Product	*******	******	**	
1 .	t to changes for improvement without advance , drawings, company confidential all rights	01/09/2020	Version 1.0	Page 2/16



#### **DISCLAIMER**

HARVATEK reserves the right to make changes without further notice to any products herein to improve reliability, function or design. HARVATEK does not assume any liability arising out of the application or use of any product or circuit described herein; neither does it convey any license under its patent rights, nor the rights of others.

#### LIFE SUPPORT POLICY

HARVATEK's products are not authorized for use as critical components in life support devices or systems without the express written approval of the President of HARVATEK or HARVATEK INTERNATIONAL. As used herein:

- 1. Life support devices or systems are devices or systems which, (a) are intended for surgical implant into the body, or (b) support or sustain life, and (c) whose failure to perform when properly used in accordance with instructions for use provided in the labeling, can be reasonably expected to result in a significant injury of the user.
- 2. A critical component in any component of a life support device or system whose failure to perform can be reasonably expected to cause the failure of the life support device or system, or to affect its safety or effectiveness.

Official Product	HT Part No. B36H3RGB-F6C0001HOU1930	Customer Pa	art No.	Data Sheet No.
Tentative Product	********	******	**	
1 .	t to changes for improvement without advance , drawings, company confidential all rights	01/09/2020	Version 1.0	Page 3/16



## **Product Specifications**

	Specification	Material	Quantity
Luminous	Red: 32 mcd typical		
Intensity(Iv)	Green: 46 mcd typical		
	Blue: 8 mcd typical		
	R@5mA;G/B@2mA/Ts=25°C; Tolerance ±10%		
Wavelength	Red: 621 nm typical		
	Green: 530 nm typical		
	Blue: 470 nm typical		
	R@5mA;G/B@2mA/ Ts= 25° C;Tolerance ± 0.5nm		
Vf	Red: 2.4 V maximum		
	Green: 3.1 V maximum		
	Blue: 3.1 V maximum		
	R@5mA;G/B@2mA/ Ts= $25^{\circ}$ C;Tolerance $\pm 0.05$ V		
Ir	< =1 μA @ V <sub>R</sub> = 5 V		
Resin	Dark	Ероху	
Carrier tape	EIA 481-1A specs	Conductive black tape	24000pcs/reel
Reel	EIA 481-1A specs	Conductive black	
Label	HT standard	Paper	
Packing bag	250x230mm	Aluminum laminated bag/ no-zipper	One reel per bag
Carton	HT standard	Paper	Non-specified

Official Product	HT Part No. B36H3RGB-F6C0001HOU1930	Customer Pa	art No.	Data Sheet No.
Tentative Product	********	******	**	
1 .	t to changes for improvement without advance , drawings, company confidential all rights	01/09/2020	Version 1.0	Page 4/16



#### Others:

Each immediate box consists of 28 reels. The 28 reels may not necessarily have the same lot number or the same bin combinations of Iv,  $\lambda_D$  and Vf. Each reel has a label identifying its specification; the immediate box consists of a product label as well.

Note: This is shipped test conditions

\*\*Remarks: This product should be operated in forward bias. If a reverse voltage is continuously applied to the product, such operation can cause migration resulting in LED damage.

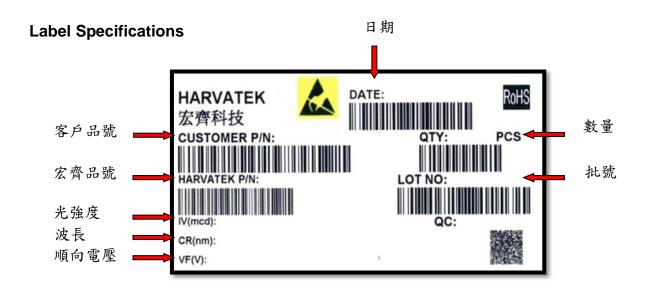
#### ATTENTION: Electrostatic Discharge (ESD) protection



The symbol to the left denotes that ESD precaution is needed. ESD protection for GaP and AlGaAs based chips is necessary even though they are relatively safe in the presence of low static-electric discharge. Parts built with AlInGaP, GaN, or/and InGaN based chips are **STATIC SENSITIVE devices**. ESD precaution must be

taken during design and assembly.

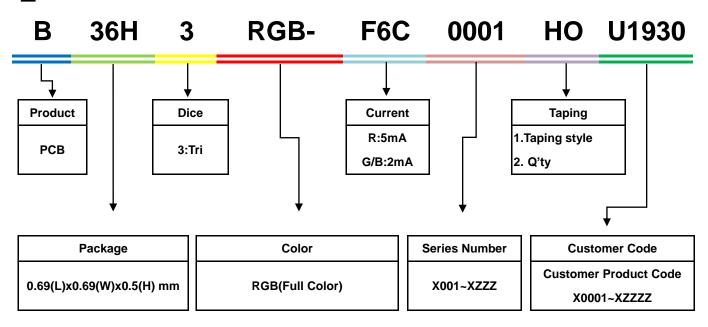
If manual work or processing is needed, please ensure the device is adequately protected from ESD during the process.



Official Product	HT Part No. B36H3RGB-F6C0001HOU1930	art No.	Data Sheet No.	
Tentative Product	*******	******	**	
, ,	t to changes for improvement without advance , drawings, company confidential all rights	01/09/2020	Version 1.0	Page 5/16



#### Harvatek P/N:



#### ■ Lot No.

1	2	3	4	5	6	7	8	9	10
1	7	N	E	4	1	L	N	1	1
Cod	e 1 2	Code 3	Code 4	Code 5	Code 6	Code 7	Code 8	Code 9	Code 10
			Mfg.Year	Mfg.Month	Consecutive number		•	Special code	9
Internal Tr	acing Code	Mixing Lot No.	2010-A 2011-B 2012-C 2013-D 2014-E	1:Jan 2:Feb  A:Oct B:Nov C:Dec	01	~ZZ		000~ZZZ	

Official Product	HT Part No. B36H3RGB-F6C0001HOU1930	art No.	Data Sheet No.	
Tentative Product	********	*******		
	t to changes for improvement without advance , drawings, company confidential all rights	01/09/2020	Version 1.0	Page 6/16



## **Specifications Range**

## ■Luminous Intensity (Iv) Bin:

Luminous Intensity (Iv) Bin: R@5mA;G/B @2mA

	B36H3RGB Series										
	IV										
	Red Green Blue										
TE3	18	23.5	TF3	26.9	35	TB2	4.8	6.3			
TF1	20.7	26.9	TG1	30.4	39.5	TB3	5.5	7.2			
TF2	23.5	30.4	TG2	35	45.5	TC1	6.3	8.2			
TF3	26.9	35	TG3	39.5	51.4	TC2	7.2	9.4			
TG1	30.4	39.5	TH1	45.5	59.2	TC3	8.2	10.7			
TG2	35	45.5	TH2	51.4	66.8	TD1	9.4	12.2			
TE3	18	23.5	TF3	26.9	35	TB2	4.8	6.3			

Note: It maintains a tolerance of ±10% on Luminous Intensity

## Dominant Wavelength (λ<sub>D</sub>) Bin: R@5mA;G/B @2mA

	your mane material gain (Ab) and the contract of the contract										
	B36H3RGB Series										
	WD										
Red Green Blue											
RT2	618	623	GT1	527	531	BT2	466	470			
RT3	620	625	GT2	529	533	BT3	468	472			
			GT3	531	535	BT4	470	474			
			GT4	533	537	BT5	472	476			
	GT5 535 539										

Note: It maintains a tolerance of ±0.5nm on Color Bin

## Forward Voltage (Vf) Bin: R@5mA;G/B @2mA

B36H3RGB Series										
Vf										
Red Green					Blue					
E18	1.6	2.4	F2A	2.1 3.1 F2A 2.1 3.			3.1			

Note: It maintains a tolerance of ±0.05V on forward voltage measurements

Official Product	HT Part No. B36H3RGB-F6C0001HOU1930	Customer Pa	art No.	Data Sheet No.
Tentative Product	********	******	**	
	t to changes for improvement without advance , drawings, company confidential all rights	01/09/2020	Version 1.0	Page 7/16



#### **Product Features**

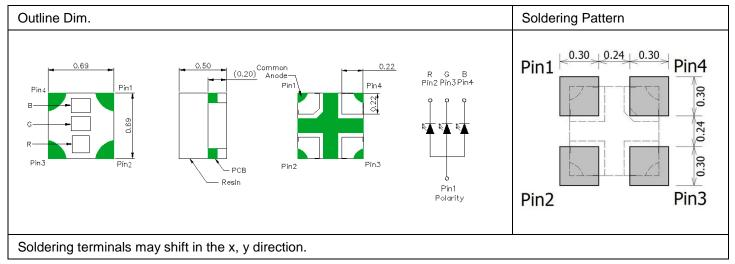
#### **Electro-Optical Characteristics**

(I<sub>F</sub> Red@5mA,Green &Blue@2mA, T<sub>s</sub> 25 °C)

Part number	Emitting Color		ward ge(VF)	Wavelength (nm) typ.		I <sup>*</sup> <sub>V</sub> (mcd)	Viewing Angle 201/2	
		typ.	max.	λD	λр	Δλ	typ.	Aligie 201/2
B36H3RGB-F6C0001HOU1930	Ultra Bright Red	1.9	2.4	621	628	11	32	140
	Green	2.5	3.1	530	521	28	46	140
	Blue	2.5	3.1	469	465	16	8	140

## Package Outline Dimension and Recommended Soldering Pattern for Reflow Soldering

Unit: mm Tolerance: +/-0.1



## **Absolute Maximum Ratings**

 $(T_S 25 °C)$ 

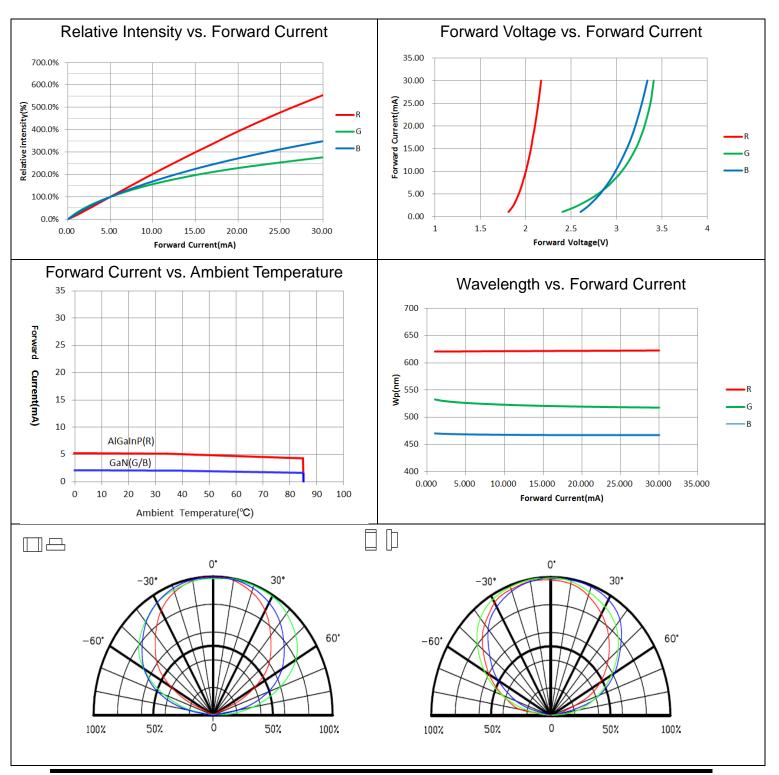
Series	P <sub>D</sub> (mW)	I <sub>F</sub> (mA)	I <sub>FP</sub> (mA)	VR(V)	T <sub>OP</sub> (°C)	T <sub>ST</sub> (°C)	
Color	Power	Forward Current	Pulse Forward Current	Reverse Voltage	Operation	Storage	
Color	Dissipation	r orward Current	Fulse Folward Current	Neverse voltage	Temperature	Temperature	
Red	24.4	5	20	-	20 .00	40 .05	
Blue/Green	24.4	2	20	5	-30~+80	-40~+85	

<sup>\*\*</sup> Condition for I<sub>FP</sub> is pulse of 1/10 duty and 0.1msec width

Official Product	HT Part No. B36H3RGB-F6C0001HOU1930	Customer Part No.		Data Sheet No.
Tentative Product	*******	*****		
	t to changes for improvement without advance , drawings, company confidential all rights	01/09/2020	Version 1.0	Page 8/16



#### **Characteristics of B36H3RGB-F6**



Official Product	HT Part No. B36H3RGB-F6C0001HOU1930	Customer Part No.		Data Sheet No.
Tentative Product	********	******		
1 .	t to changes for improvement without advance , drawings, company confidential all rights	01/09/2020	Version 1.0	Page 9/16



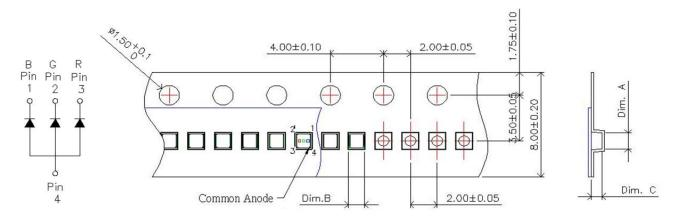
#### **Precaution for Use**

- 1. The chips should not be used directly in any type of fluid such as water, oil, organic solvent, etc.
- 2. When the LEDs are illuminating, the maximum ambient temperature should be first considered before operation.
- 3. LEDs must be stored in a clean environment. A sealed container with a nitrogen atmosphere is necessary if the storage period is over 3 months after shipping.
- 4. The LEDs must be used within seven days after unpacked. Unused products must be repacked in an anti-electrostatic package, folded to close any opening and then stored in a dry and cool space.
- 5. The appearance and specifications of the products may be modified for improvement without further notice.
- 6. The LEDs are sensitive to the static electricity and surge. It is strongly recommended to use a grounded wrist band and anti-electrostatic glove when handling the LEDs.If a voltage over the absolute maximum rating is applied to LEDs, it will damage LEDs.Damaged LEDs will show some abnormal characteristics such as remarkable increase of leak current, lower turn-on voltage and getting unlit at low current.

Official Product	HT Part No. B36H3RGB-F6C0001HOU1930	36H3RGB-F6C0001HOU1930 Customer Part No.		Data Sheet No.
Tentative Product	*******	******		
	t to changes for improvement without advance , drawings, company confidential all rights	01/09/2020	Version 1.0	Page 10/16

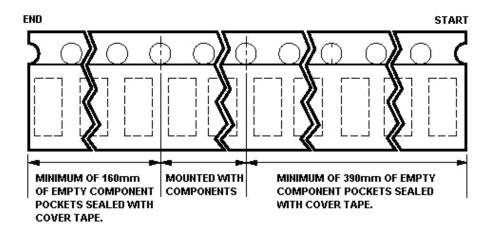


# Packaging Tape Dimension



Dim. A	Dim. B	Dim. C	Q'ty/Reel
0.77±0.03	0.77±0.03	0.55±0.03	24K

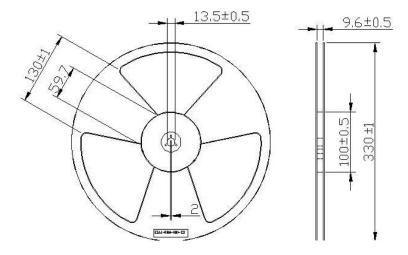
nit: mm



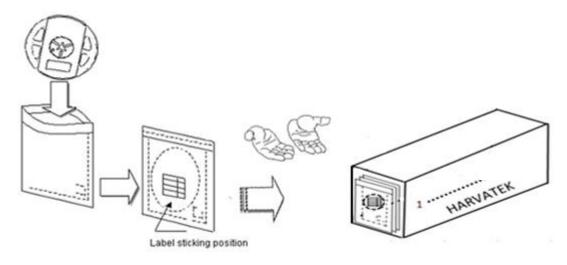
Official Product	HT Part No. B36H3RGB-F6C0001HOU1930	Customer Part No.		Data Sheet No.
Tentative Product	*******	*****		
1 .	t to changes for improvement without advance , drawings, company confidential all rights	01/09/2020	Version 1.0	Page 11/16



## **Reel Dimension**



## **Packing**



28 boxes per carton is available depending on shipment quantity.

Official Product	HT Part No. B36H3RGB-F6C0001HOU1930	Customer Part No.		Data Sheet No.
Tentative Product	*******	*****		
1 .	t to changes for improvement without advance , drawings, company confidential all rights	01/09/2020	Version 1.0	Page 12/16

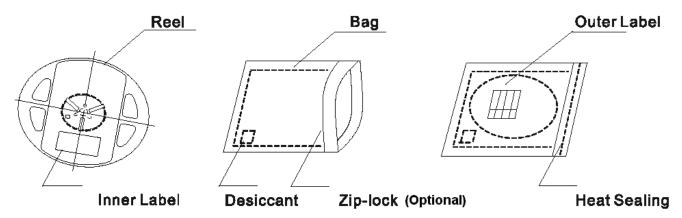


## **Dry Pack**

All SMD optical devices are **MOISTURE SENSITIVE**. Avoid exposure to moisture at all times during transportation or storage. Every reel is packaged in a moisture protected anti-static bag. Each bag is properly sealed prior to shipment.

Upon request, a humidity indicator will be included in the moisture protected anti-static bag prior to shipment.

The packaging sequence is as follows:



### **Baking**

Baking before soldering is recommended when the package has been unsealed for 4weeks.

The conditions are as followings:

MBB open $\leq$ 672hrs, 50 $\pm$ 3°C $\times$ (3hrs)

MBB open>672hrs,  $60\pm3^{\circ}$ C x(8~12hrs)and<5%RH, taped reel type.

100±3°C×(45min~1hr), bulk type.

 $130\pm3^{\circ}$ C×(15min~30min), bulk type.

#### **PRECAUTIONS**

- 1. Avoid exposure to moisture at all times during transportation or storage.
- 2. Anti-Static precaution must be taken when handling GaN, InGaN, and AllnGaP products.
- 3. It is suggested to connect the unit with a current limiting resistor of the proper size. Avoid applying a reverse voltage beyond the specified limit.
- 4. Avoid operation beyond the limits as specified by the absolute maximum ratings.
- 5. Avoid direct contact with the surface through which the LED emits light.
- 6. If possible, assemble the unit in a clean room or dust-free environment.

Official Product	HT Part No. B36H3RGB-F6C0001HOU1930	Customer Part No.		Data Sheet No.
Tentative Product	*******	*****		
	t to changes for improvement without advance , drawings, company confidential all rights	01/09/2020	Version 1.0	Page 13/16



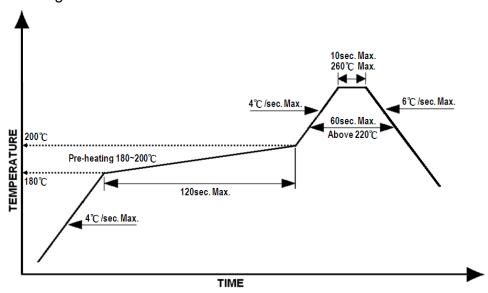
#### **Reflow Soldering**

Recommend soldering paste specifications:

- 1. Operating temp.: Above 220 <sup>O</sup>C ,60sec
- 2. Peak temp.:260 <sup>O</sup>CMax.,10sec Max.
- 3. Never take next process until the component is cooled down to room temperature after reflow.
- 4. The recommended reflow soldering profile (measuring on the surface of the LED terminal) is following:

Lead-free Solder Profile

5. Reflow soldering should not be done more than two times



## Reworking

- Rework should be completed within 5 seconds under 260 °C.
- The iron tip must not come in contact with the copper foil.
- Twin-head type is preferred.

## Cleaning

Following are cleaning procedures after soldering:

- An alcohol-based solvent such as isopropyl alcohol (IPA) is recommended.
- Temperature x Time should be 50°C x 30sec. or <30°C x 3min
- Ultra sonic cleaning: < 15W/ bath; bath volume ≤ 1liter
- Curing: 100 OC max, <3min

Official Product	HT Part No. B36H3RGB-F6C0001HOU1930	Customer Part No.		Data Sheet No.
Tentative Product	*******	*****		
1 -	t to changes for improvement without advance , drawings, company confidential all rights	01/09/2020	Version 1.0	Page 14/16



#### **Cautions of Pick and Place**

- Avoid stress on the resin at elevated temperature.
- Avoid rubbing or scraping the resin by any object.
- Electric-static may cause damage to the component. Please ensure that the equipment is properly grounded. Use of an ionizer fan is recommended.

Official Product	HT Part No. B36H3RGB-F6C0001HOU1930	HOU1930 Customer Part No.		Data Sheet No.
Tentative Product	********	*******		
	t to changes for improvement without advance , drawings, company confidential all rights	01/09/2020	Version 1.0	Page 15/16



## **Revise History**

Rev.	Descriptions	Date	Page
1.0	-	01/09/2020	-

Official Product	HT Part No. B36H3RGB-F6C0001HOU1930	Customer Part No.		Data Sheet No.
Tentative Product	********	*****		
Specifications are subject to changes for improvement without advance notice. Proprietary data, drawings, company confidential all rights reserved.		01/09/2020	Version 1.0	Page 16/16