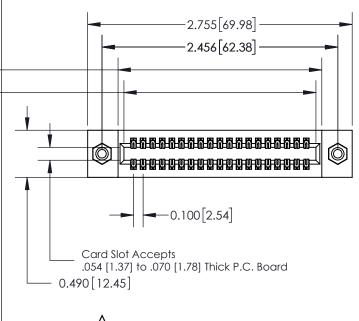
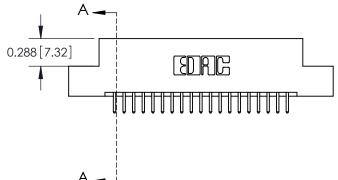
Mounting Option 08-#4-40 Unified Threaded Inserts **Contact Detail**

520-P.C. Tail .025 Sq.(0.64 Sq.) - Tail LG=.175(4.45) .100 [2.54] Contact Spacing x .300 [7.62] Row Spacing





See Accompanying Page for: Mounting Options

325 Card Edge Connector
Part Number: 325-038-520-208

YOUR CONNECTION TO QUALITY & SERVICE

ACAD REFERENCE NO. 325 ENG MASTER					
DRAWN: J.LEE	DATE: OCT. 06/09				
CHECKED:	DATE:				
SCALE: NTS	SHEET 1 OF 2				
DRAWING NUMBER	ISSUE				
325 Assembly	1				

0.600[15.24] SECTION A-A

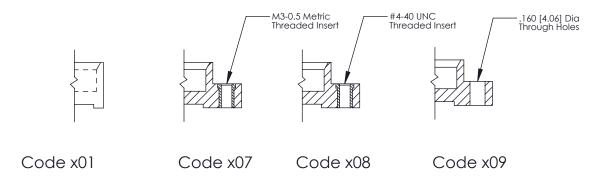
THIS IS A C.A.D. GENERATED DRAWING
DO NOT MAKE MANUAL REVISIONS TO MASTER.



SSUE NUMBER

DRIGINAL

1



	325 Card Edge Connector		ACAD REFERENCE NO. 325 ENG MASTER			
Mounting Options		DRAWN:	J.LEE	DATE: O	CT. 06/09	
	Mounting Options	CHECKED:		DATE:		
	TORONTO, ONTARIO ARE THE PROPERTY SHALL NOT BE REFER OR USED AS THE BAMANUFACTURE OR SAMANUFACTURE OR SAMANUFACTURE OR SAMANUFACTURE.	THESE DRAWINGS AND SPECIFICATIONS	SCALE:	NTS	SHEET 2	2 OF 2
		ARE THE PROPERTY OF EDAC INC., AND SHALL NOT BE REPRODUCED, OR COPIED	DRAWING	NUMBER		ISSUE
		MANUFACTURE OR SALE OF APPARATUS	3	25 Assembly		1