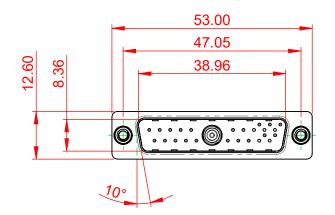


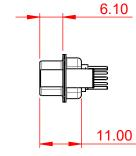
THIS IS A C.A.D. GENERATED DRAWING DO NOT MAKE MANUAL REVISIONS TO MASTER.



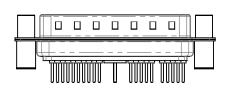
ISSUE NUMBER

(1)





NOTES:

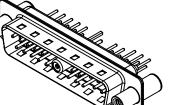


MATERIAL: HOUSING: THERMOPLASTIC POLYESTER, UL94V-0 SHELL: STEEL, Sn or Ni PLATED CONTACT: COPPER ALLOY SEE ORDERING GUIDE FOR PLATING

OPERATING TEMPERATURE: -55°C ~ 125°C

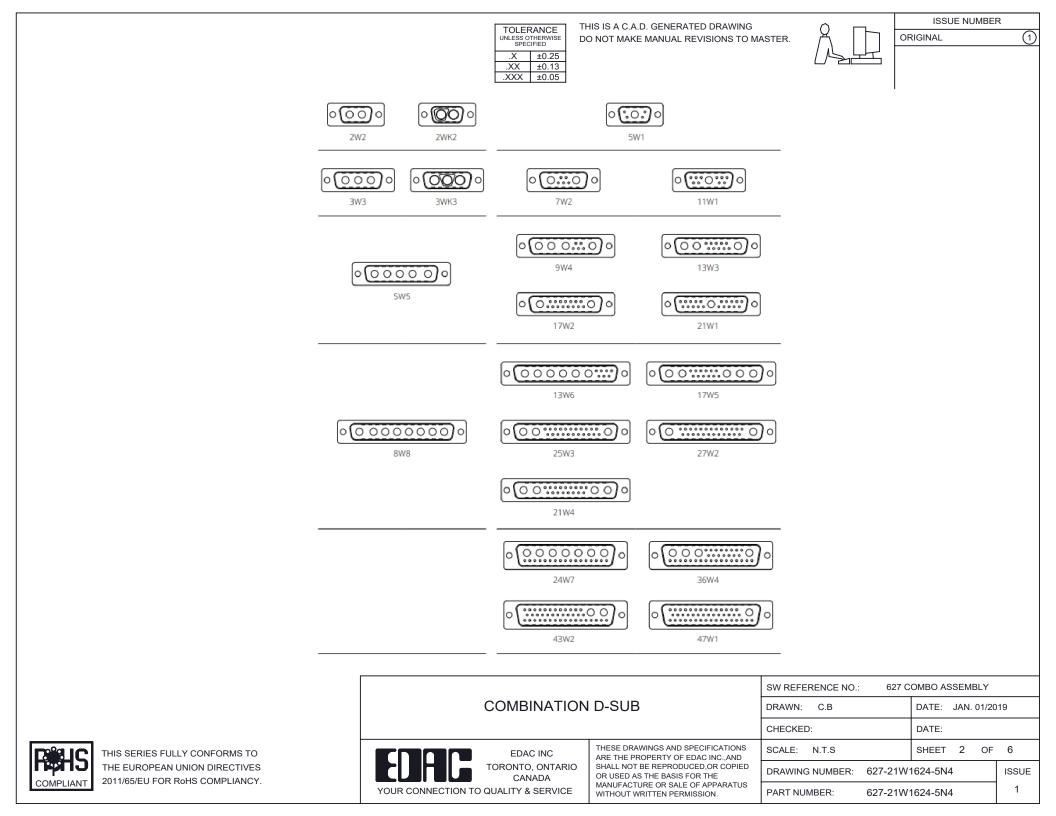
SIGNAL CONTACT CURRENT RATING: 5A PER CONTACT SIGNAL CONTACT RESISTANCE: $10m\Omega$ MAX. INSULATOR RESISTANCE: $5000M\Omega$ min. DIELECTRIC WITHSTANDING VOLTAGE: 1000V AC rms

| | | | | SW REFERENCE NO.: 627 COMBO ASSEMBLY | | | |
|--|--------------------------------------|---|---------------------------------|--------------------------------------|-------|--|--|
| | COMBINATION | DRAWN: C.B | DATE: JAN. 01/20 | 19 | | | |
| | | | CHECKED: | DATE: | | | |
| | EDAC INC | THESE DRAWINGS AND SPECIFICATIONS ARE THE PROPERTY OF EDAC INC. AND | SCALE: (IN C.A.D. 1:1) | SHEET 1 OF | 4 | | |
| | YOUR CONNECTION TO QUALITY & SERVICE | SHALL NOT BE REPRODUCED, OR COPIED OR USED AS THE BASIS FOR THE MANUFACTURE OR SALE OF APPARATUS WITHOUT WRITTEN PERMISSION. | DRAWING NUMBER: 627-21W1624-5N4 | | ISSUE | | |
| | | | PART NUMBER: 627-21W | 1624-5N4 | 1 | | |





THIS SERIES FULLY CONFORMS TO THE EUROPEAN UNION DIRECTIVES 2011/65/EU FOR RoHS COMPLIANCY.



THIS IS A C.A.D. GENERATED DRAWING TOLERANCE UNLESS OTHERWISE SPECIFIED DO NOT MAKE MANUAL REVISIONS TO MASTER. .X ±0.25 .XX ±0.13 .XXX ±0.05





3W3 / 3WK3

5W1 Male/Female

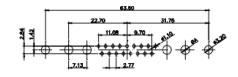
7W2 Male/Female



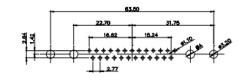


 $\overline{(1)}$

21W4 Male/Female



27W2 Male/Female

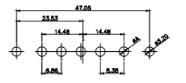


21W1 Male/Female

| | | | | SW REFERENCE NO.: 627 COMBO ASSEMBLY | | | |
|--------------------------------------|--|---------------------------------|--------------------|--------------------------------------|--|--|--|
| COMBINATION | COMBINATION D-SUB | | DATE: JAN. 01/2019 | | | | |
| | | | DATE: | | | | |
| EDAC INC | THESE DRAWINGS AND SPECIFICATIONS ARE THE PROPERTY OF EDAC INC.,AND SHALL NOT BE REPRODUCED,OR COPIED OR USED AS THE BASIS FOR THE MANUFACTURE OR SALE OF APPARATUS WITHOUT WRITTEN PERMISSION. | SCALE: N.T.S | SHEET 3 OF | 4 | | | |
| | | DRAWING NUMBER: 627-21W1624-5N4 | | ISSUE | | | |
| YOUR CONNECTION TO QUALITY & SERVICE | | PART NUMBER: 627-21W | 1624-5N4 | 1 | | | |

5W5 Male

5W5 Female

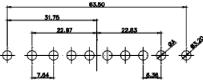


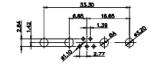
47.00

23.53

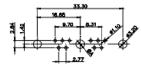
CURRENT RATING / ØA 10A / 2.2 20A / 3.3 30A / 3.7 40A / 4.2

8W8 Male

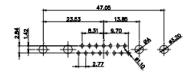




11W1 Male/Female



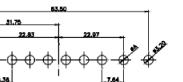
17W2 Male/Female

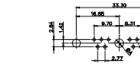


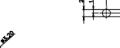
THIS SERIES FULLY CONFORMS TO THE EUROPEAN UNION DIRECTIVES 2011/65/EU FOR RoHS COMPLIANCY.











THIS IS A C.A.D. GENERATED DRAWING TOLERANCE UNLESS OTHERWISE SPECIFIED DO NOT MAKE MANUAL REVISIONS TO MASTER. .X ±0.25



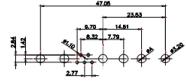




25W3 Male









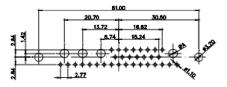
36W4 Female

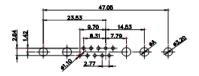


13W3 Male



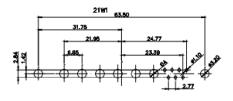
36W4 Male







13W6 Male



43W2 Male

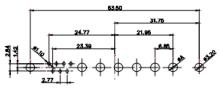




.XX ±0.13 .XXX ±0.05

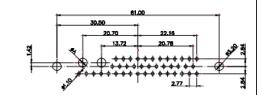
9W4 Female

13W3 Female



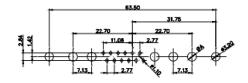


47W1 Female

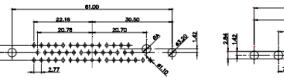


17W5 Male

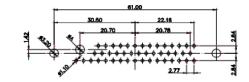
COMPLIANT



47W1 Male







| | | SW REFERENCE NO.: 627 COMBO ASSEMBLY | | | |
|--|--|--|---------------------------------|------------------|-------|
| | COMBINATION D-SUB | | DRAWN: C.B | DATE: JAN. 01/20 |)19 |
| | | | CHECKED: | DATE: | |
| THIS SERIES FULLY CONFORMS TO | EDAC INC TORONTO, ONTARIO CANADA YOUR CONNECTION TO QUALITY & SERVICE | THESE DRAWINGS AND SPECIFICATIONS ARE THE PROPERTY OF EDAC INC., AND SHALL NOT BE REPRODUCED, OR COPIED OR USED AS THE BASIS FOR THE MANUFACTURE OR SALE OF APPARATUS WITHOUT WRITTEN PERMISSION. | SCALE: N.T.S | SHEET 4 OF | 4 |
| THE EUROPEAN UNION DIRECTIVES 2011/65/EU FOR R₀HS COMPLIANCY. | | | DRAWING NUMBER: 627-21W1624-5N4 | | ISSUE |
| | | | PART NUMBER: 627-21W | 1624-5N4 | 1 |



