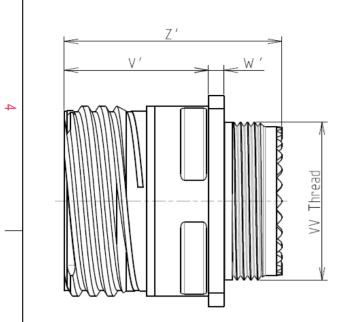

I I I I I I I I I I I I I I I I I I I	Q	н т (m	







LAYOUT SHOWN AS

Keying Shown as example

CHARACTERISTICS

-Salt Spray

BASIC SERIES:

SHELL SIZE : 25

PLATING : M = Nickel

Н

SHELL TYPE : Square Flange Receptacle

CONTACT TYPE : Standard Crimp Contact

ယ

 \sim

-Standard : Based on MIL-DTL-38999 Series III

-Shell Material	: Composite			
-Shell Plating	: Nickel			
-Insulator	: Thermoplastic			
-Contacts	: Copper Alloy			
-Seals & Grommet	: Silicon Elastomer			
-Contact Plating	: Gold over copper Alloy 0.8µm minimum			
-Durability	: 500 Mating cycles			
-Delivered with Souriau contacts and Accessories				
-Temperature Range	: -65°C to +200°C			

: 2000 hours

8D 0

G

25

Μ

90

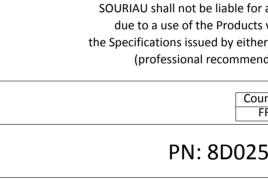
Ρ

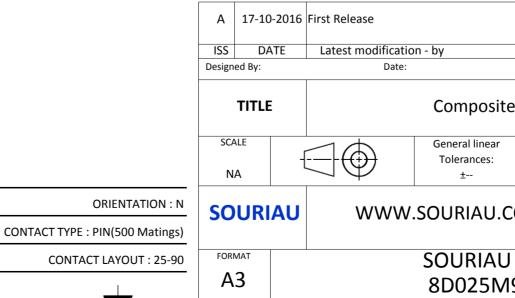
F

Ν

Connector dimension			
Dim	Nominal		
Р	3.91±0.2		
PP	6.15±0.2		
R1	38.1		
R2	34.93		
S	46±0.3		
V'	18.7+1.4/-0		
W'	2.1/4.35		
Ζ'	32 Max		
VV THREAD	M37x1-6g		

Е





D

С

	Φ		Þ		
					4
AS EXA	AMPLE				3
s whic er of t ndatio untry FR	non-conformit ch does not co he Parties or b on, technical n Jurisd	mply with by a third part			2
				MOD N°	
site	customer drawing e Receptacle 8D series				
ar :	NPRDS / PROJECT 859				
	This document is the property of SOURIAU it must not be reproduced or communicated without permission				
	DRG N° 0PN-C			SHEET 1/2	
	В		А		

-	Ŧ	G	н г	m	Ū	0	
		Contact Layout				Panel C	utout
4		$ \begin{array}{c c} & & & \\ & & & & \\ & & & \\ & & & & \\ & & & & \\ & & & & \\ & & & & \\ & & & & \\ & & & & \\ & & & & \\ & & & & \\ & & & & \\ & & & & \\ & & & & \\ & & & & \\ & & & & \\ $			٨	SQUARE FLANGE RECEPTACLE (TYPE 0) REAR MOUNTING	
	Contact position Locatic X-axis (mm) A +065 (1.65) B +.275 (6.99) C + 420 (10.67) D +.490 (12.45)	Contacts Location Y-axis Contacts Y-axis Contact Y-axis Contact Y-axis Contact MIL-D124 Contact Y-axis Contact y-axis Contact y-axis V-axis y-axis (mm) +553 (13.54) a +404 (10.26) +.125 (3.18) +466 (11.84) b +337 (16.56) c +404 (10.26) +.125 (3.18) +227 (5.77) d +337 (16.56) c +404 (10.26) 221 (5.61) +093 (2.36) e +245 (6.22) 337 (8.56) -093 (2.36) f +136 (3.45) 424 (10.77) -227 (5.77) g +.000 (0.00) -337 (8.56) h 136 (3.45) -337 (8.56) h 424 (10.77) -227 (5.77) g +.000 (0.00) 395 (10.03) -337 (8.56) h 436	-		Ω –	ØT.	6
ω	$\begin{array}{c} {\sf K} & + 0.65(1.65) \\ {\sf L} & - 0.65(1.85) \\ {\sf M} &275(6.99) \\ {\sf N} &275(6.99) \\ {\sf P} &490(12.45) \\ {\sf R} &531(13.49) \\ {\sf S} &531(13.49) \\ {\sf T} &490(12.45) \\ {\sf U} &200(12.45) \\ {\sf U} &275(6.99) \\ {\sf W} &065(1.85) \\ {\sf X} & + .136(3.45) \\ {\sf Y} & + .245(6.22) \\ {\sf Y} & + .245(6.22) \end{array}$	$\begin{array}{cccccccccccccccccccccccccccccccccccc$				Dim ØA ØAA R1 ØT	
	size ment no. contacts co contacts co 25 -90 4	Size notacts Service rating Contact location Standard contact 8 te note) Twinax W. Z M39029/90-529 M39029/91-53 16 20 I <u>V</u> × X/X M39029/58-364 M39029/56-35 20 I <u>All others</u> M39029/58-363 M39029/56-35	2			SOURIAU shall not be liable fo due to a use of the Product the Specifications issued by eith (professional recomme	ts whi ler of
N						PN: 8D02	FR
					A 17-10-20 ISS DATE Designed By:	16 First Release Latest modification - by Date:	
→					TITLE SCALE NA	Compose General line Tolerances ±	ear
						SOURIA	٩U
	Н	G	F	E	D A3	8D025	MS

