

LXP2-RS

~9.6° spot beam optimized for CREE XP-E. 14.7 mm high assembly with installation tape.

TECHNICAL SPECIFICATIONS:

Dimensions Ø 21.6 mm

Height 14.7 mm

Fastening tape

Colour black

Box size 480 x 280 x 300 mm

Box weight 9.5 kg

Quantity in Box 1680 pcs

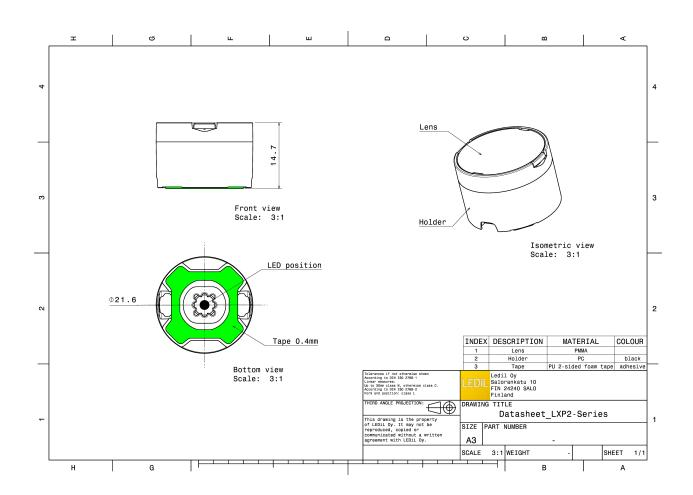
ROHS compliant yes 1



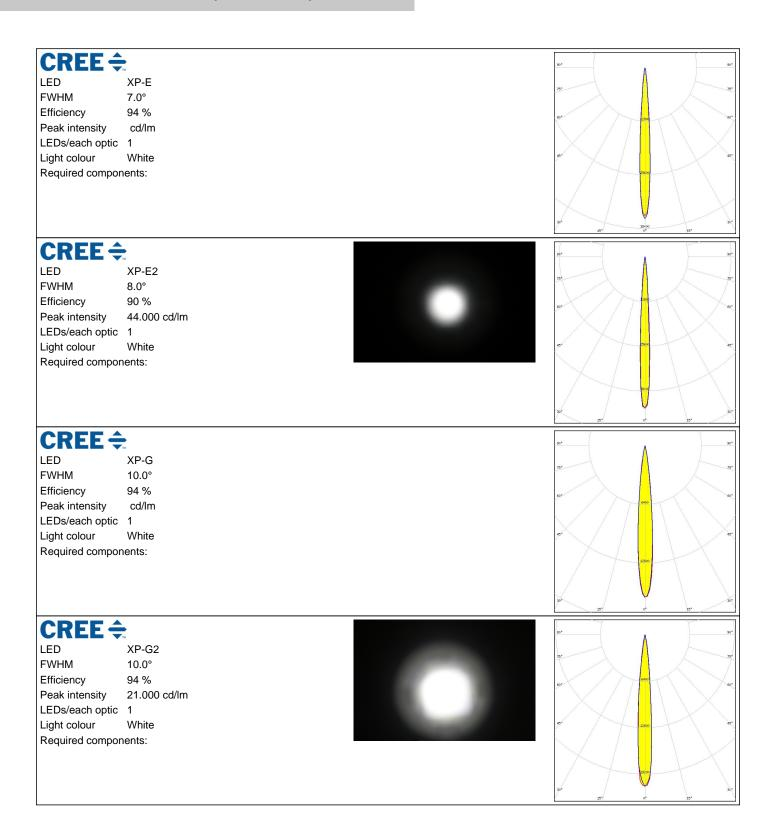
MATERIAL SPECIFICATIONS:

Component	Туре	Material	Colour
LXP2-RS	Single lens	PMMA	clear
LXP2-LH1-TAPE-BLK	Holder	PC	black
HEIDI-TAPE	Tape	PU tape	black

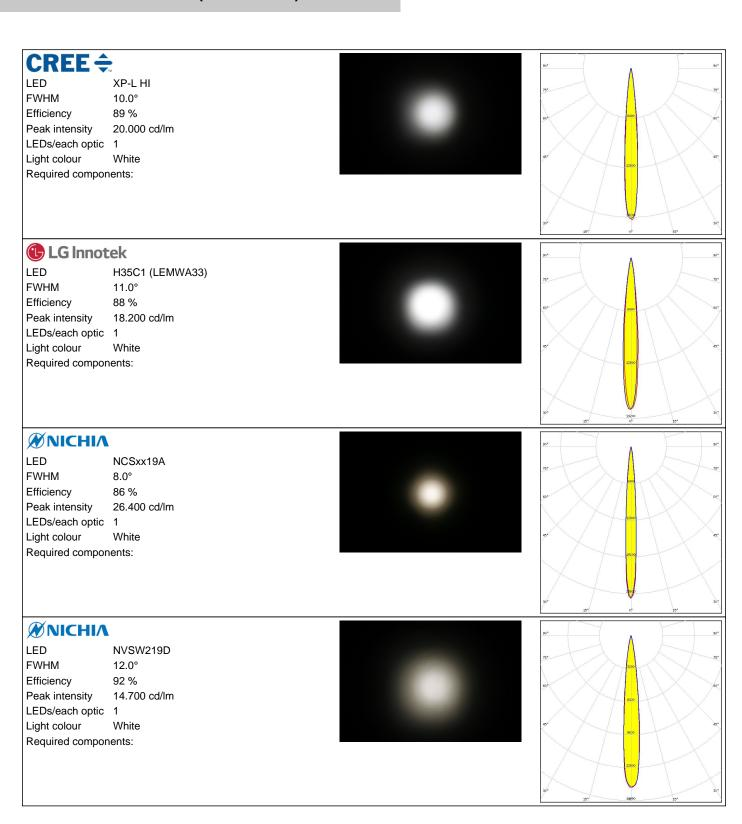




PHOTOMETRIC DATA (MEASURED):



PHOTOMETRIC DATA (MEASURED):





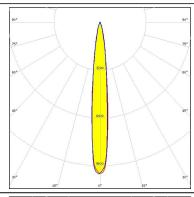
PHOTOMETRIC DATA (MEASURED):



NVSW3x9A **FWHM** 12.0° Efficiency 83 % Peak intensity 10.200 cd/lm

LEDs/each optic 1 Light colour White Required components:





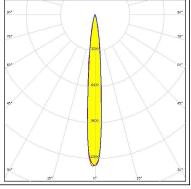
WNICHIA

LED NVSxx19B/NVSxx19C

FWHM 11.0° Efficiency 89 % 13.500 cd/lm Peak intensity

LEDs/each optic 1 Light colour White Required components:



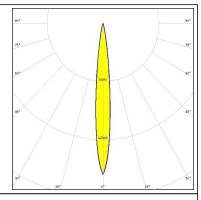


PHOTOMETRIC DATA (SIMULATED):

MUMILEDS

LED LUXEON V2
FWHM 12.0°
Efficiency 92 %
Peak intensity 16.650 cd/lm

LEDs/each optic 1 Light colour White Required components:



SAMSUNG

 LED
 LM301B

 FWHM
 9.0°

 Efficiency
 94 %

 Peak intensity
 21.700 cd/lm

LEDs/each optic 1
Light colour White
Required components:



LED Z5
FWHM 10.0°
Efficiency %
Peak intensity cd/lm

LEDs/each optic 1
Light colour White
Required components:



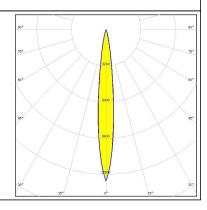
 LED
 Z8Y22P

 FWHM
 12.0°

 Efficiency
 92 %

 Peak intensity
 13.430 cd/lm

LEDs/each optic 1 Light colour White Required components:





GENERAL INFORMATION:

NOTE: The typical beam angle will be changed by different color, chip size and chip position tolerance. The typical total beam angle is the full angle measured where the luminous intensity is half of the peak value.

MATERIALS:

As part of our continuous research and improvement processes, and to ensure the best possible quality and availability of our products, LEDiL reserves the right to change material grades without notice.

PRODUCT DATA USER AGREEMENT AND DISCLAIMER:

The measured data in the provided downloadable LEDiL Product Datasheets and Mechanical 2D-Drawings is rounded and provided as reference for planning. LEDiL Oy's optical specifications have been verified by conducting performance testing of the products in accordance with the company's quality system. The reported data are averaged results of multiple measurements with typical variation. LEDiL Oy reserves the right to without prior notification make changes and improvements to its products.

LEDiL Oy assumes neither warranty, nor guarantee nor any other liability of any kind for the contents and correctness of the provided data. The provided data has been generated with highest diligence but the provided data may in reality not represent the complete possible variation range of all intrinsic parameters. Therefore, in certain cases a deviation from the provided data could occur.

LEDiL Oy reserves the right to undertake technical changes of its products without further notification which could lead to changes in the provided data. LEDiL Oy assumes no liability of any kind for the possible deviation from any provided data or any other damage resulting from the usage of the provided data.

The user agrees to this disclaimer and user agreement with the download or usage of the provided files.

LEDIL Oy

Joensuunkatu 13 FI-24240 SALO Finland

LEDiL Inc.

228 West Page Street Suite D Sycamore IL 60178 USA

Local sales and technical support

www.ledil.com/ where_to_buy

Shipping locations

Salo, Finland Hong Kong, China

Distribution Partners

www.ledil.com/ where_to_buy