# **Amphenol Canada Corp - End of Life / Discontinuation Notice (DN)**

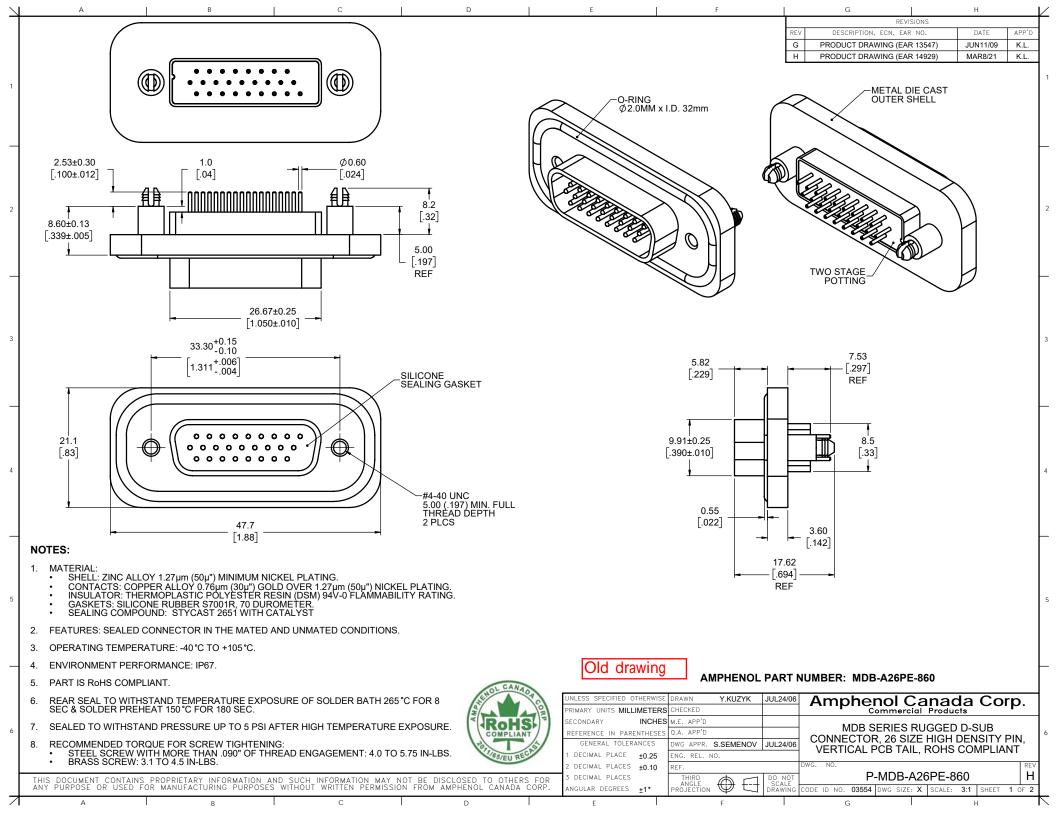
DN Date	May 9, 2022
Supplier Name:	Amphenol
Amphenol Canada DN Number	DN-C1034
Reason for Notification	Due to reduced sales volumes and age of component tooling, this Discontinuation Notice is to eliminate some old 1st Generation designs and use
	alternate improved 2nd Generation designs where possible.
Last Time Buy Date	Varies - see comments below. Some parts have available component inventory that can be used for last time buys.

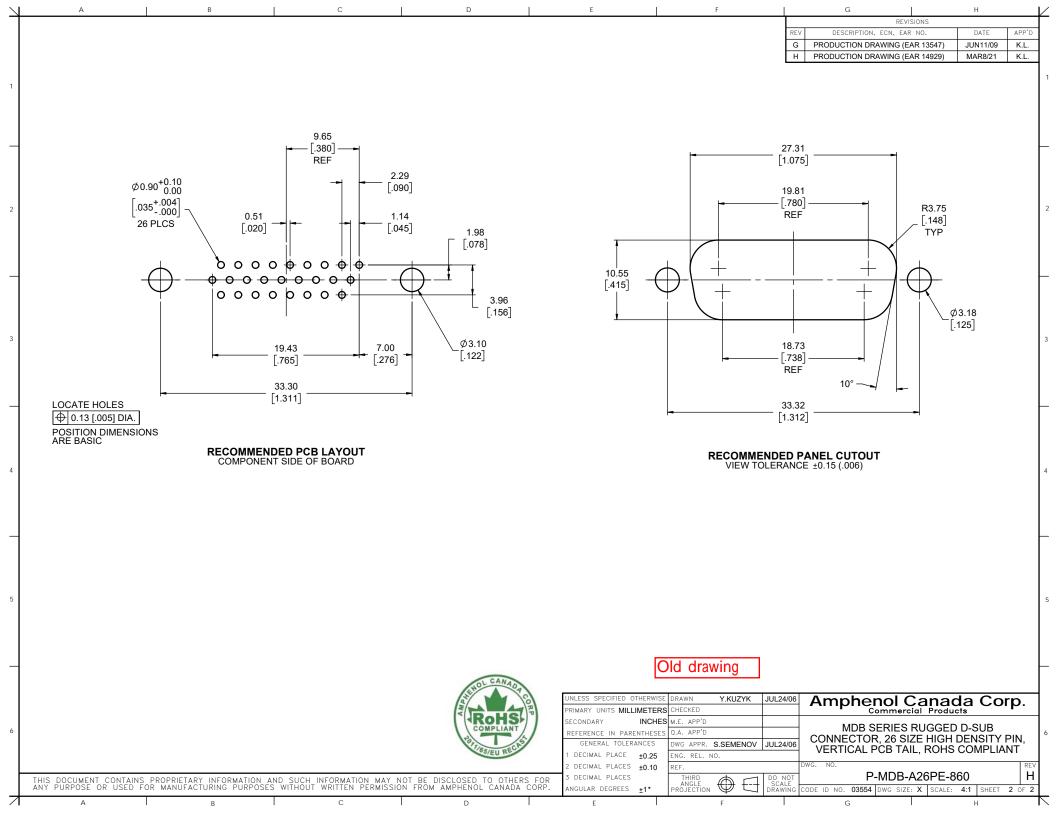
Customer Part Number	Amphenol Old Part Number	Proposed Alternate Amphenol Part Number	Last Time Buy Date (old part)	Last Time Ship Date (old part)	Comments re Alternate (footprint layout differences, HW/SW changes)	
	MDB-A26PE-860	MDRB-A26PE-861 (with tin plated shell) or MDBR-A26PE- AN0 (with nickel plated shell)			2nd Generation Design, no pcb	
	MDB-E09PE-860	MDBR-E09PE-860 or MDBR- E09PE-AN0 (new std part no.)	Consult with	Consult with	footprint or other functional changes	
	MDB-E09SE-860	MDBR-E09SE-860 or MDBR- E09SE-AN0 (new std part no.)	Amphenol	Amphenol	Turionorial crialiges	
	MDB-E09SM-860	MDBR-E09SM-860 or MDBR- E09SM-AN0 (new std part no.)			2nd Generation Design, no functional design changes.	
	MDB-A26PE-862	No alternate, old part was a	N/A	N/A		
	MDB-E09PE-862	temporary design	IN//A	IN/A		
	MDB-B25SE-765	No alternate	N/A	N/A		
	MDB-E09PE-766	No alternate	14//-3	1 1//-1		
	MDB-E09PA-760	MDB-E09PE-760	]		Old and alternate	
	MDB-E09PA-765	MDB-E09PE-765	Sep9/22	Nov9/22	part number designs	
	MDB-E09SA-760	MDB-E09SE-760			are identical	

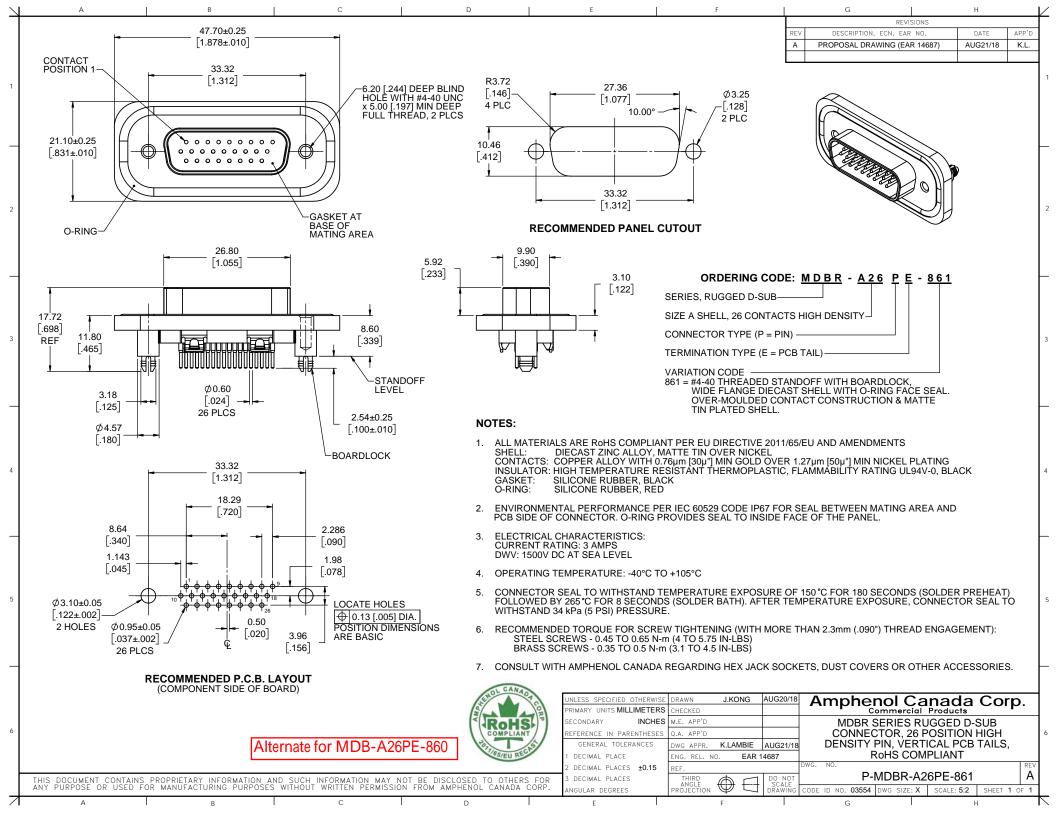
Form # 9011066, Rev A

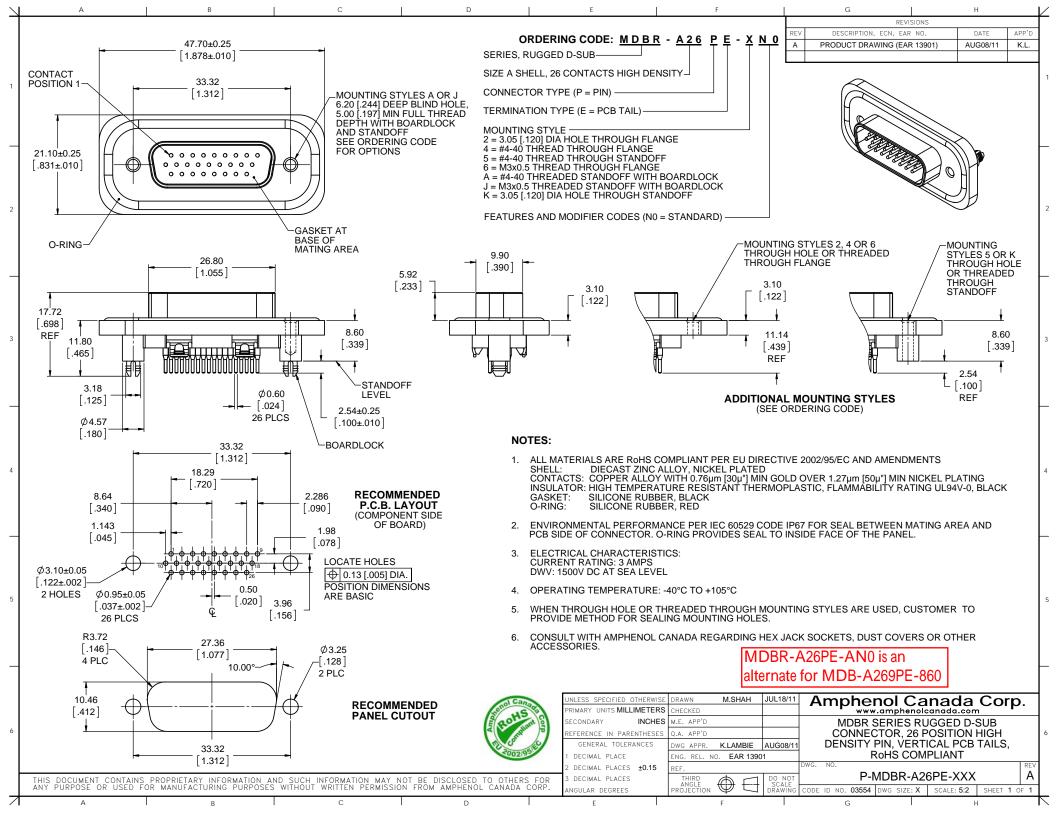
# **List of Supplementary Drawings re DN-C1034**

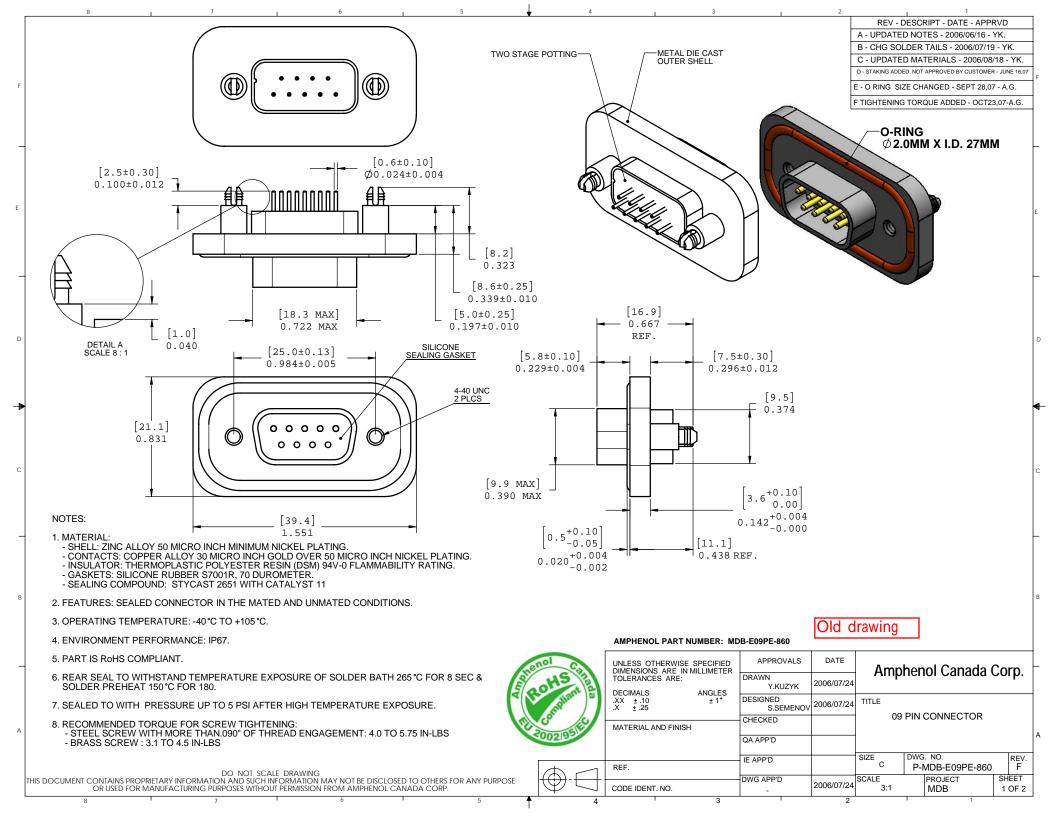
DN-C1034 Pdf Page Numbers	Drawing Number	For Part Number
3, 4	P-MDB-A26PE-860	MDB-A26PE-860
5	P-MDBR-A26PE-861	MDBR-A26PE-861
6	P-MDBR-A26PE-XXX	MDBR-A26PE-AN0
7, 8	P-MDB-E09PE-860	MDB-E09PE-860
9	P-MDBR-E09PE-860	MDBR-E09PE-860
10	P-MDBR-E09PE-XXX	MDBR-E09PE-AN0
11, 12	P-MDB-E09SE-860	MDB-E09SE-860
13	P-MDBR-E09SE-860	MDBR-E09SE-860
14	P-MDBR-E09SE-XXX	MDBR-E09SE-AN0
15	P-MDB-E09SM-860	MDB-E09SM-860
16	P-MDBR-E09SM-860	MDBR-E09SM-860
17	P-MDBR-E09SM-XXX	MDBR-E09SM-AN0
18, 19	P-MDB-E09PA-76X	MDB-E09PA-760
10, 19	F-INIDD-E09FA-70X	MDB-E09PA-765
20, 21	P-MDB-E09PE-76X	MDB-E09PE-760
20, 21	F-MDD-E09FE-70X	MDB-E09PE-765
22, 23	P-MDB-E09SA-76X	MDB-E09SA-760
24, 25	P-MDB-E09SE-76X	MDB-E09SE-760

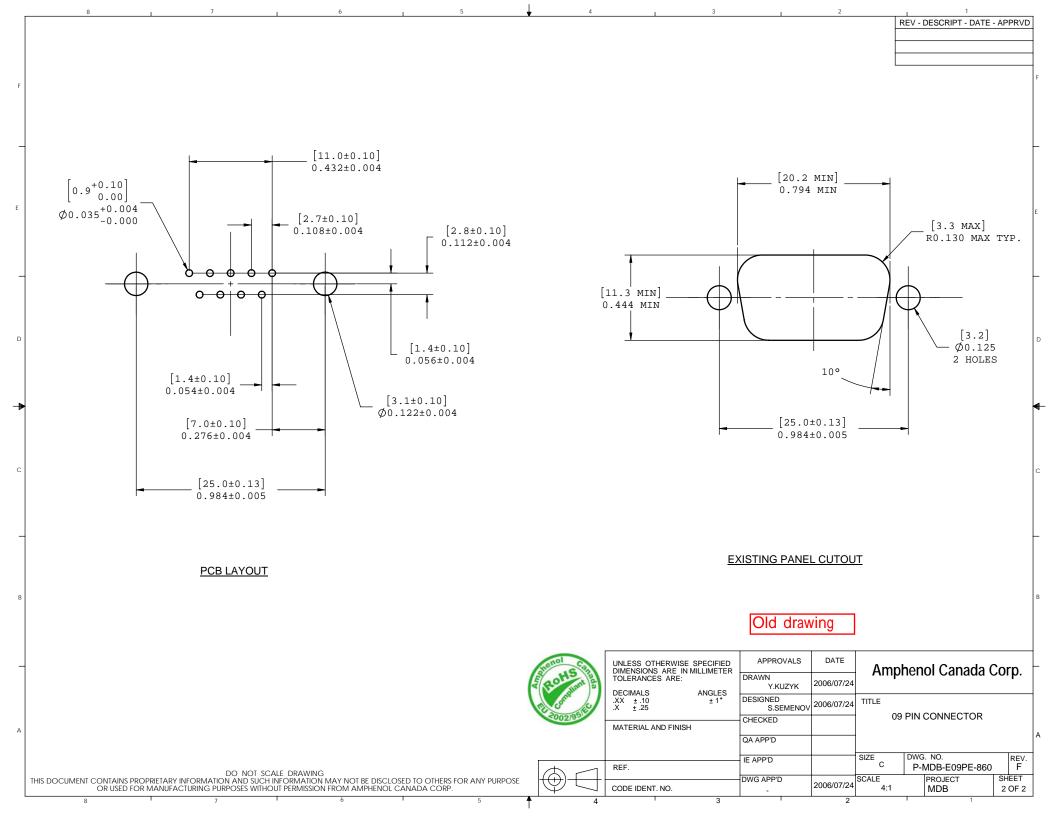


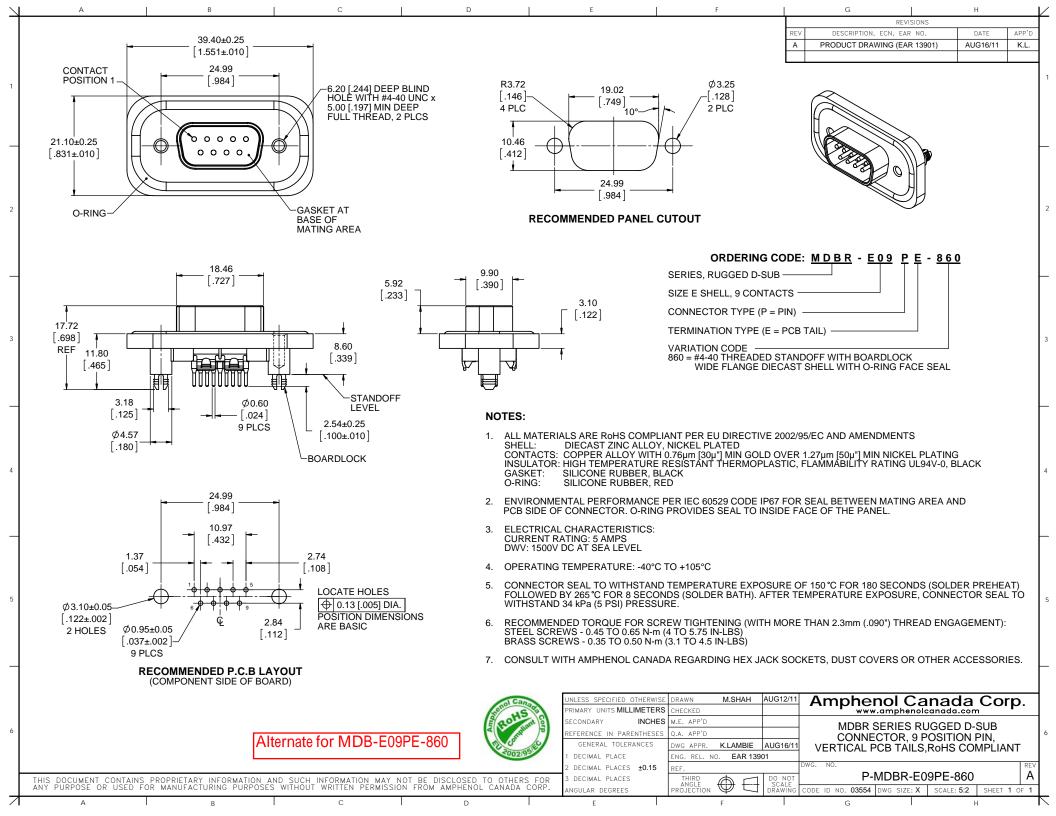


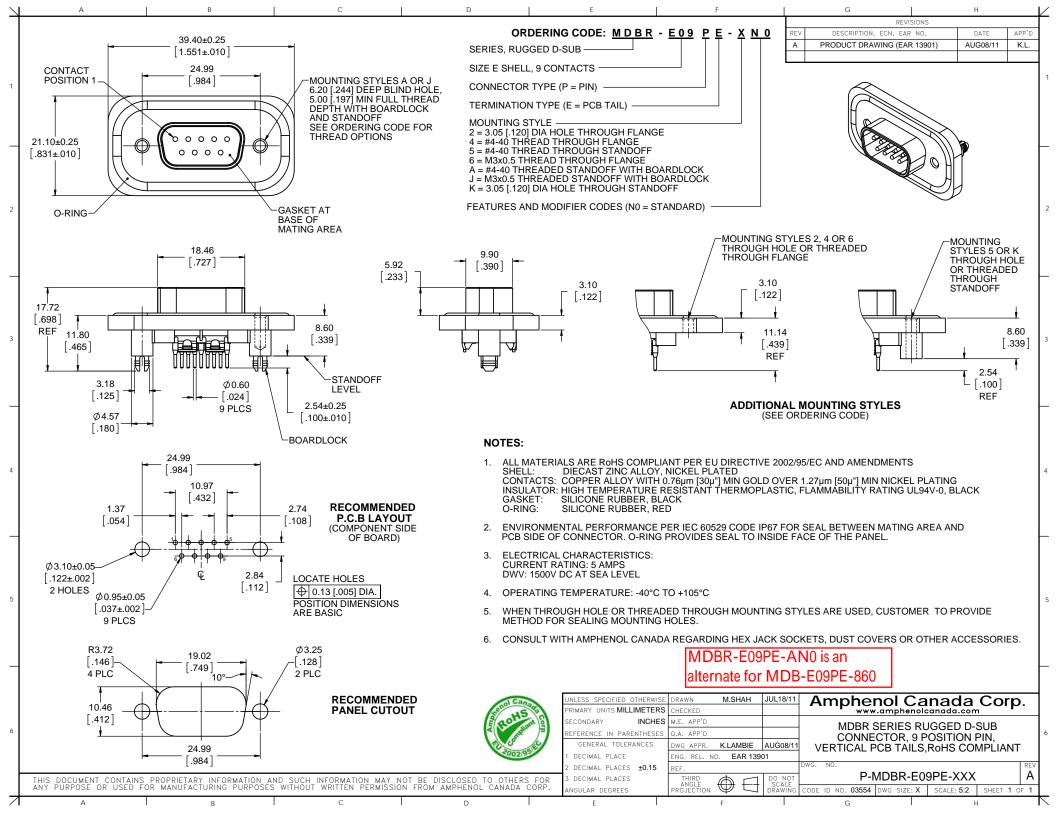


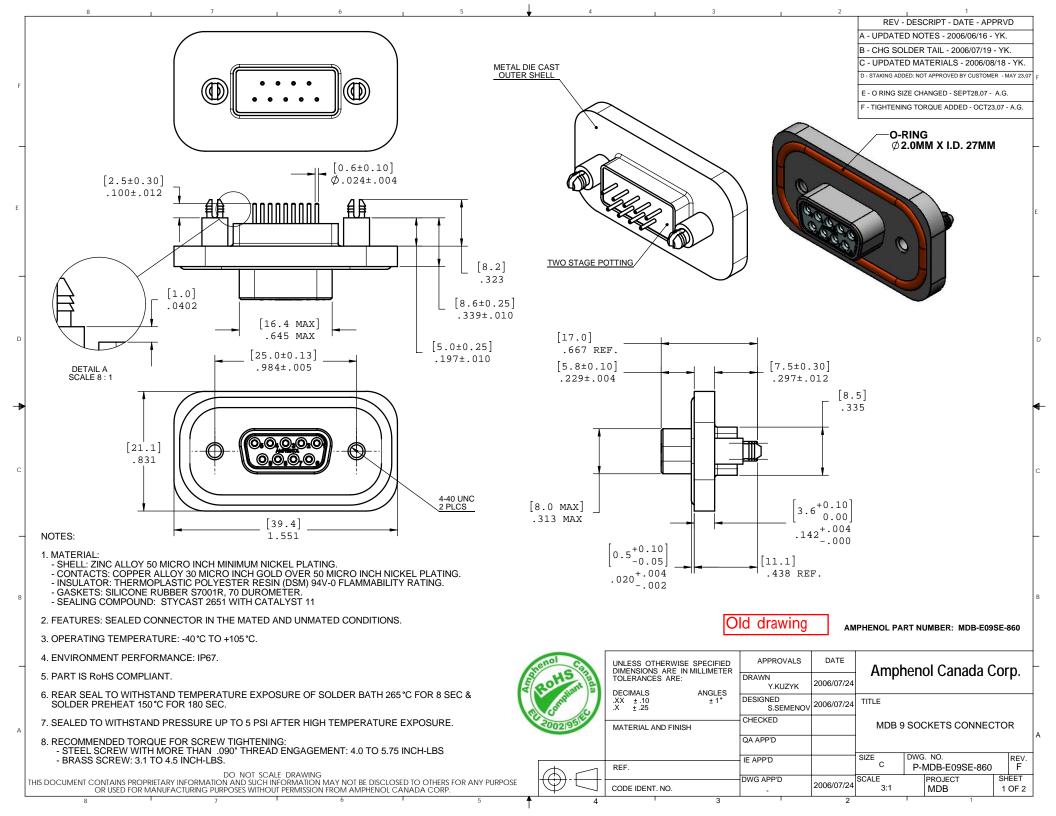


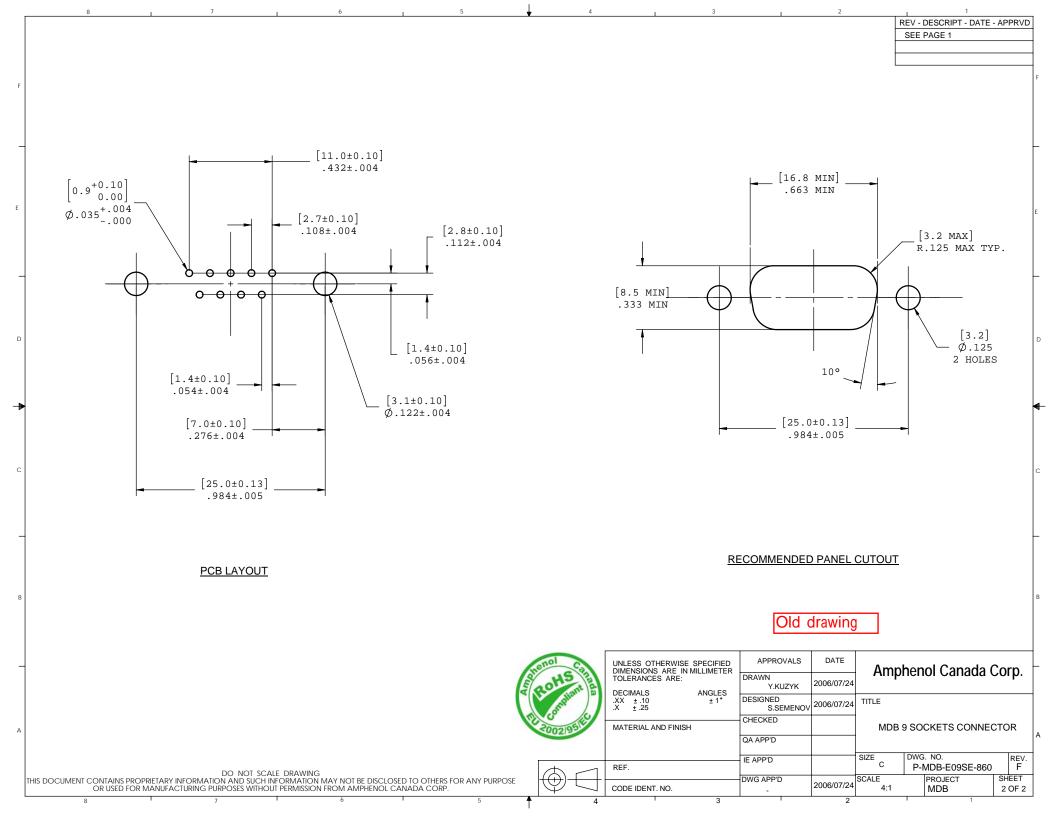


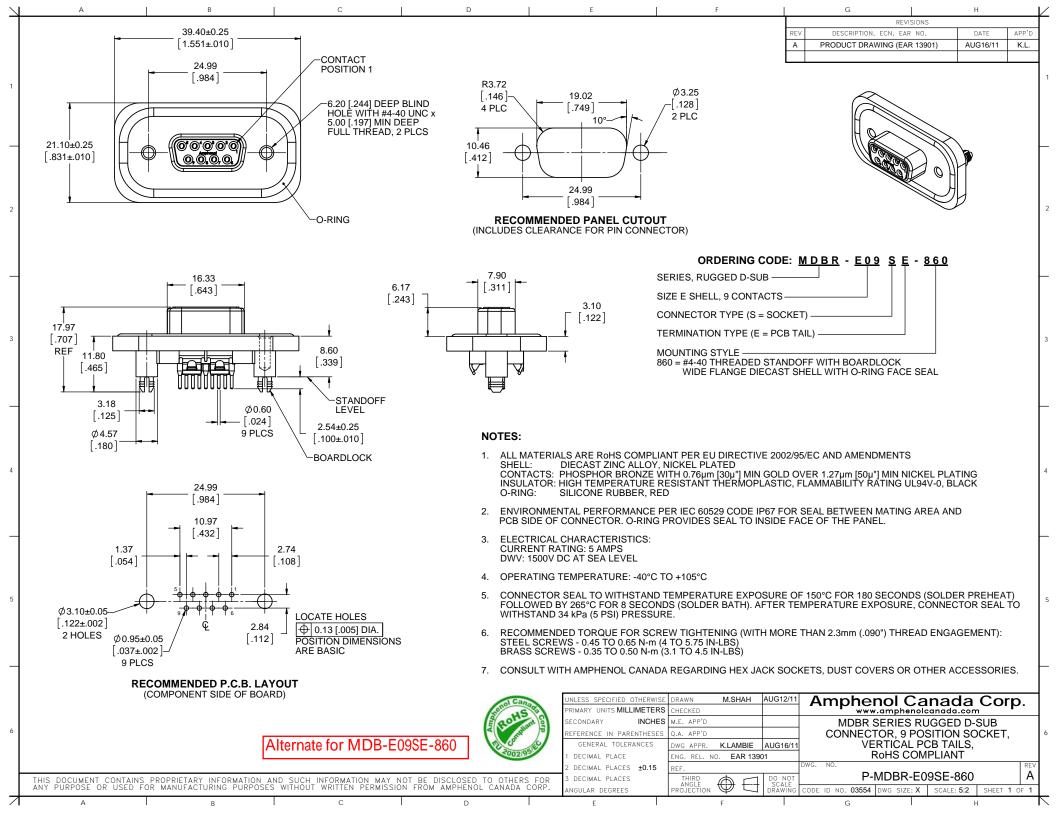


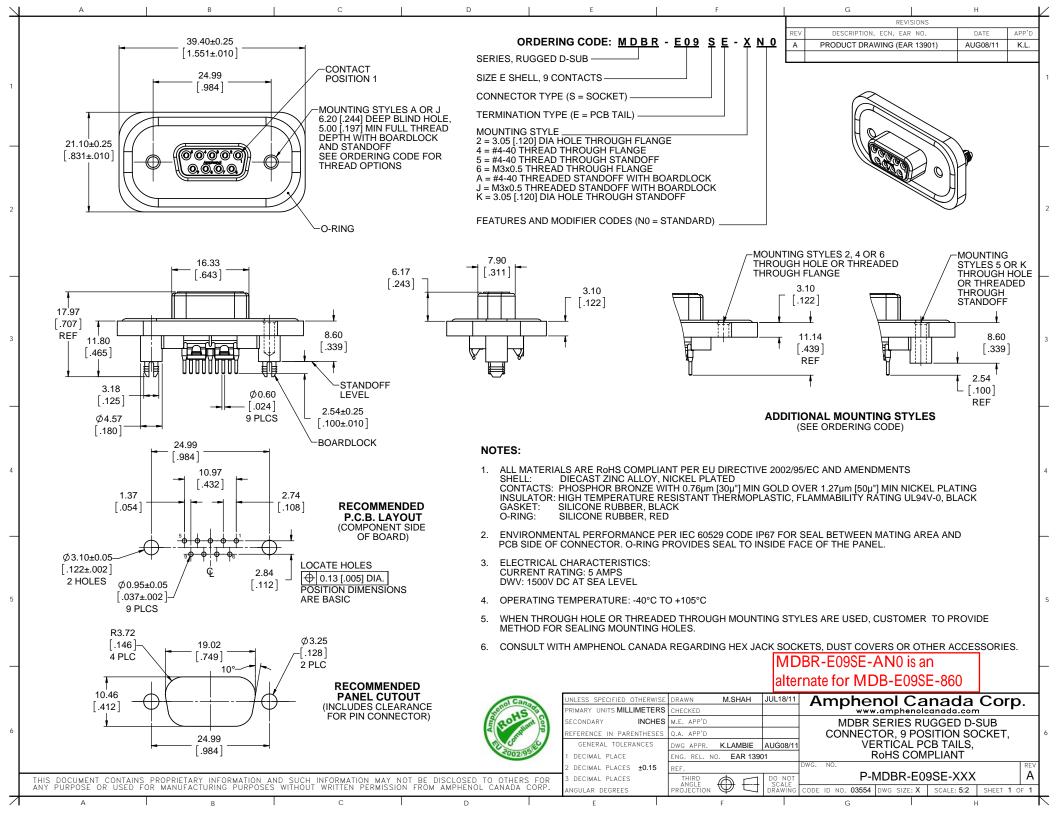


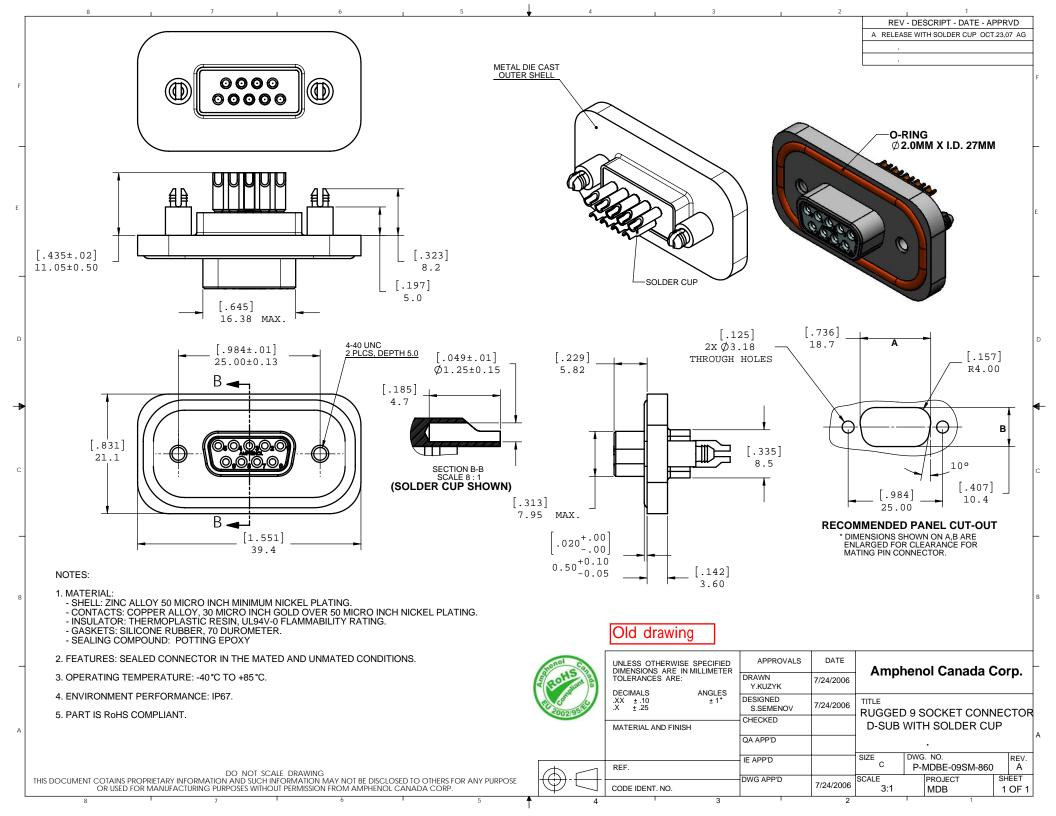


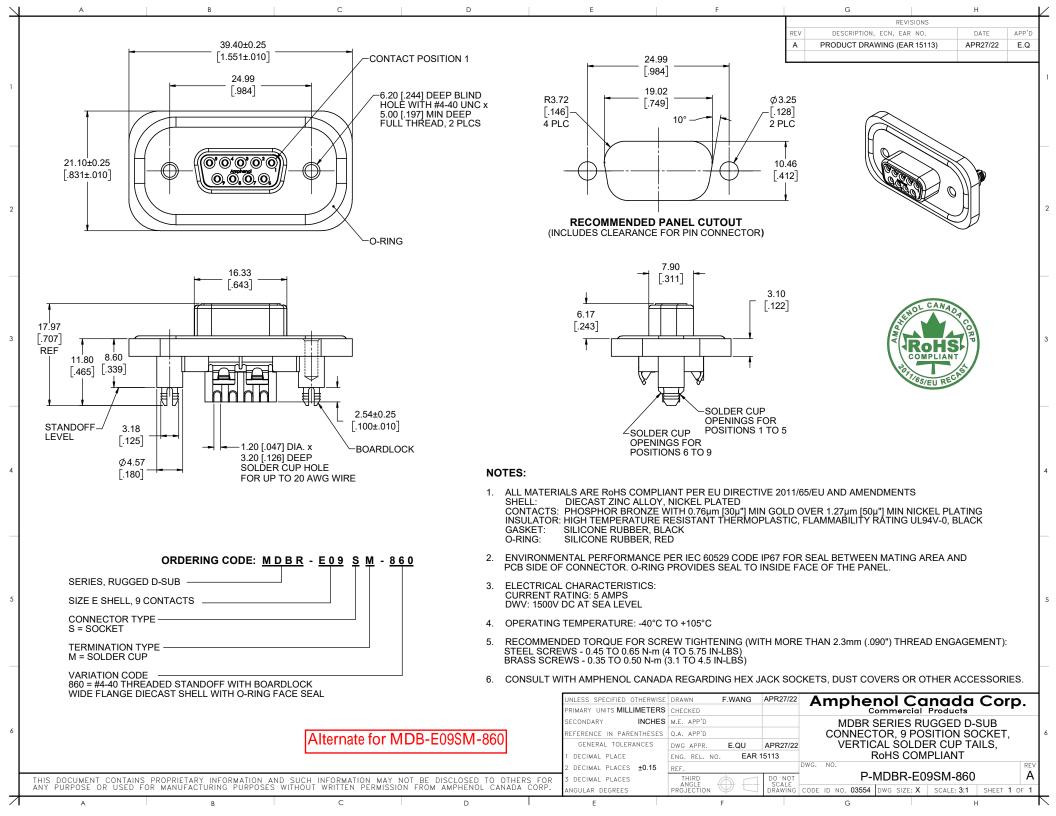


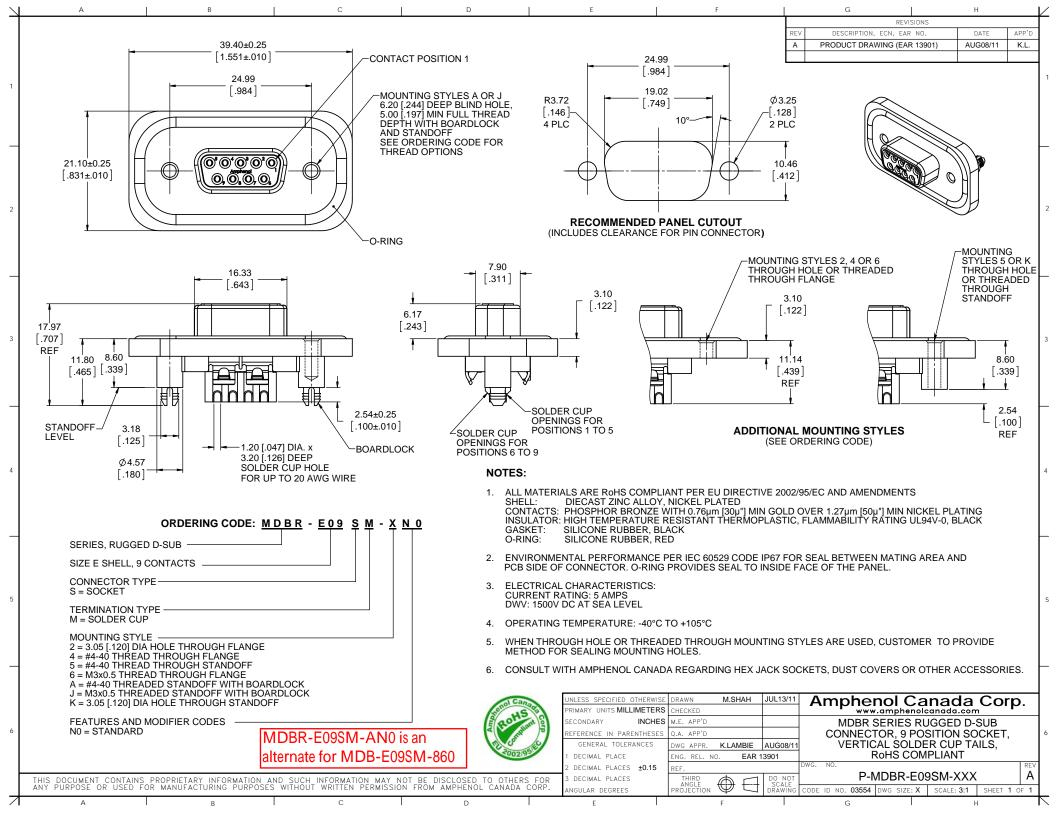


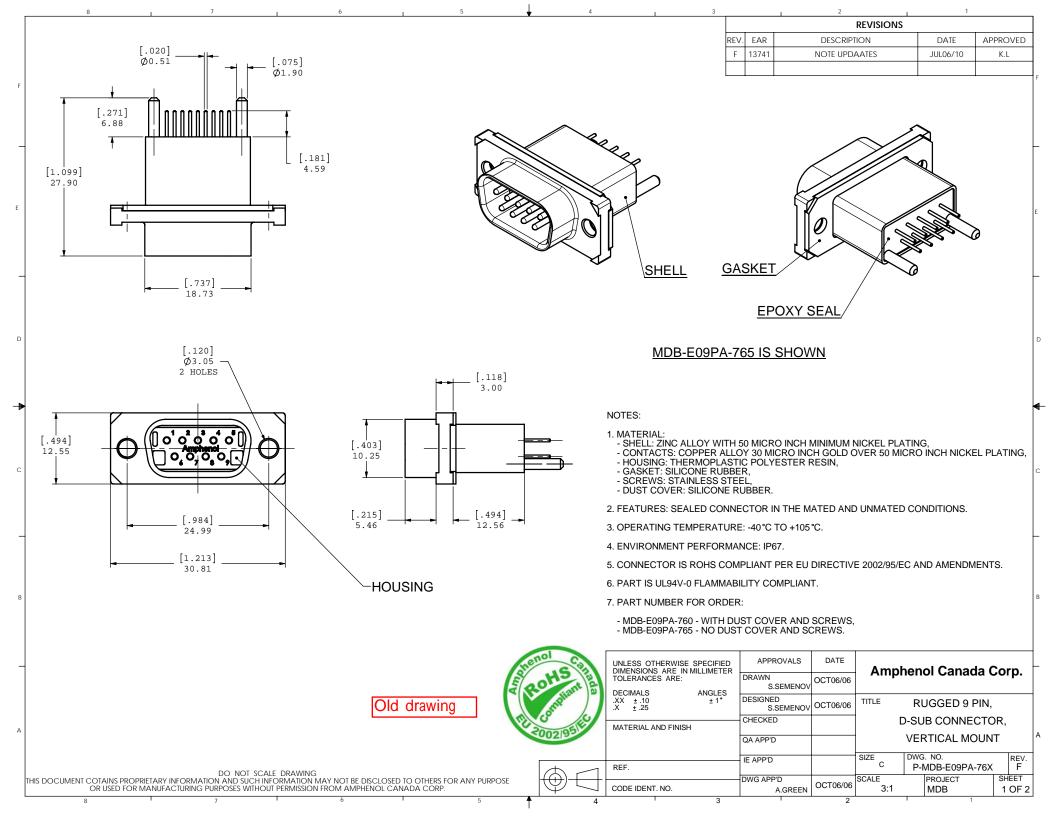


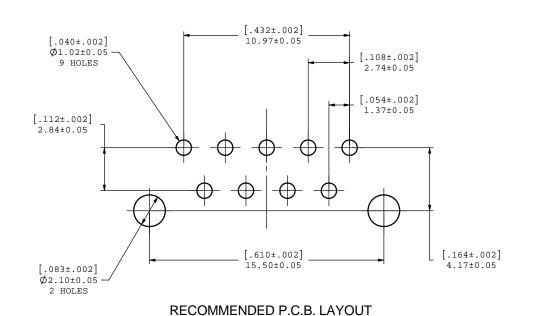








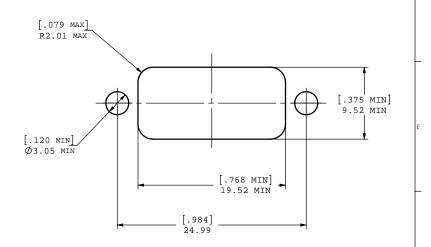




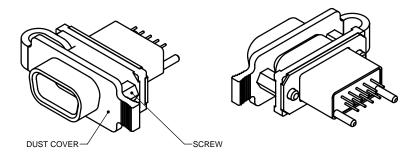
 REVISIONS

 REV.
 EAR
 DESCRIPTION
 DATE
 APPROVED

 F
 13741
 NOTE UPDATES
 JUL06/10
 K.L



RECOMMENDED PANEL CUTOUT DIMENSIONS FOR REFERENCE ONLY



### MDB-E09PA-760 IS SHOWN

FOR MORE INFORMATION ABOUT DUST COVER, SEE DRAWING P-MDB-227-093-205BP

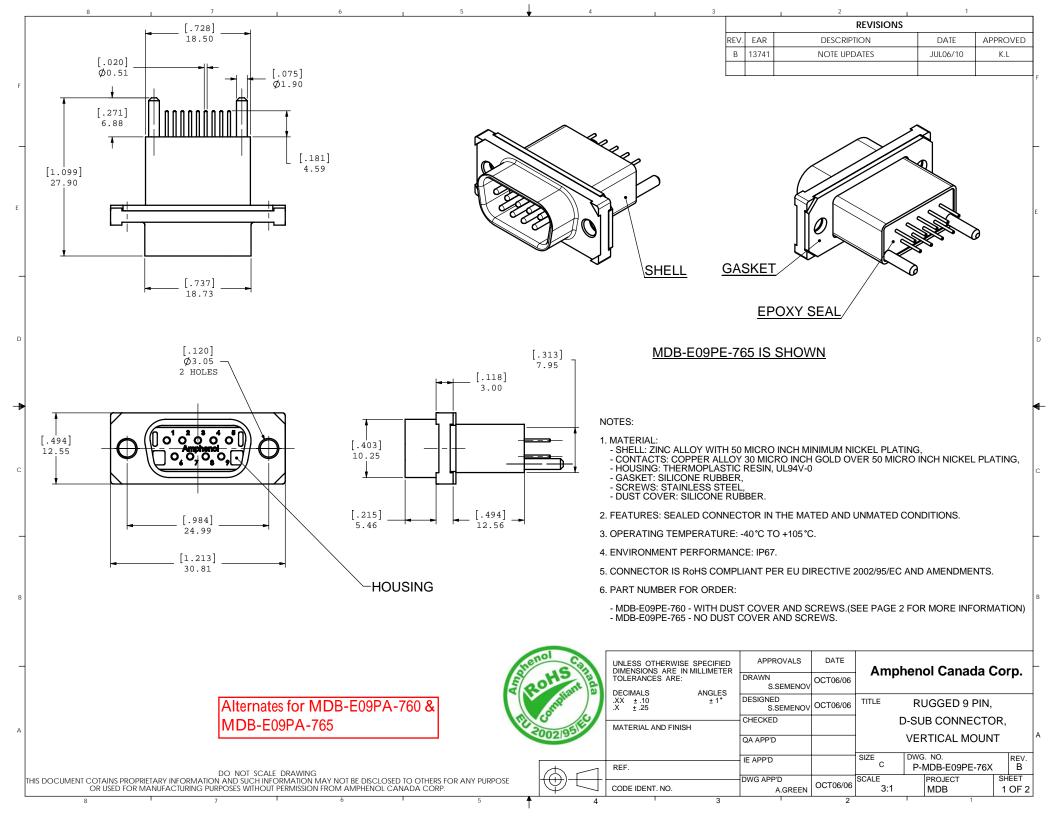
Old drawing

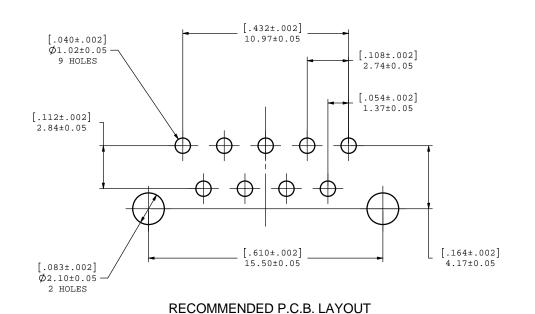


	UNLESS OTHERWISE SPECIFIED DIMENSIONS ARE IN MILLIMETER	APPROVALS	DATE	Amphenol Canada Corp.				
132	TOLERANCES ARE:  DECIMALS ANGLES	DRAWN S.SEMENOV	OCT06/06	7				
9	.XX ± .10 ± 1° .X ± .25	DESIGNED S.SEMENOV	OCT06/06	TITLE	RUGGED 9 PIN,			
0	MATERIAL AND FINISH	CHECKED		D	-SUB CONNECTO	R,		
		QA APP'D			VERTICAL MOUN	Γ		
	REF.	IE APP'D		SIZE C	DWG. NO. P-MDB-E09PA-76X		REV. F	
	CODE IDENT. NO.	DWG APP'D A.GREEN	OCT06/06	SCALE 3:1	PROJECT MDB		OF 2	

DO NOT SCALE DRAWING
THIS DOCUMENT COTAINS PROPRIETARY INFORMATION AND SUCH INFORMATION MAY NOT BE DISCLOSED TO OTHERS FOR ANY PURPOSE
OR USED FOR MANUFACTURING PURPOSES WITHOUT PERMISSION FROM AMPHENOL CANADA CORP.

5

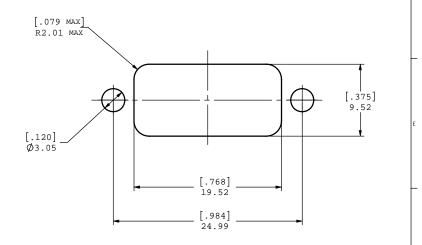




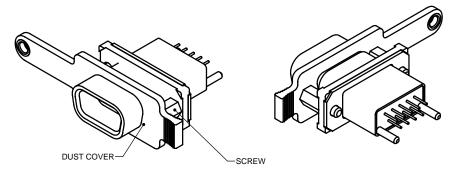
 REVISIONS

 REV.
 EAR
 DESCRIPTION
 DATE
 APPROVED

 B
 13741
 NOTE UPDATES
 JUL06/10
 K.L



RECOMMENDED PANEL CUTOUT DIMENSIONS FOR REFERENCE ONLY



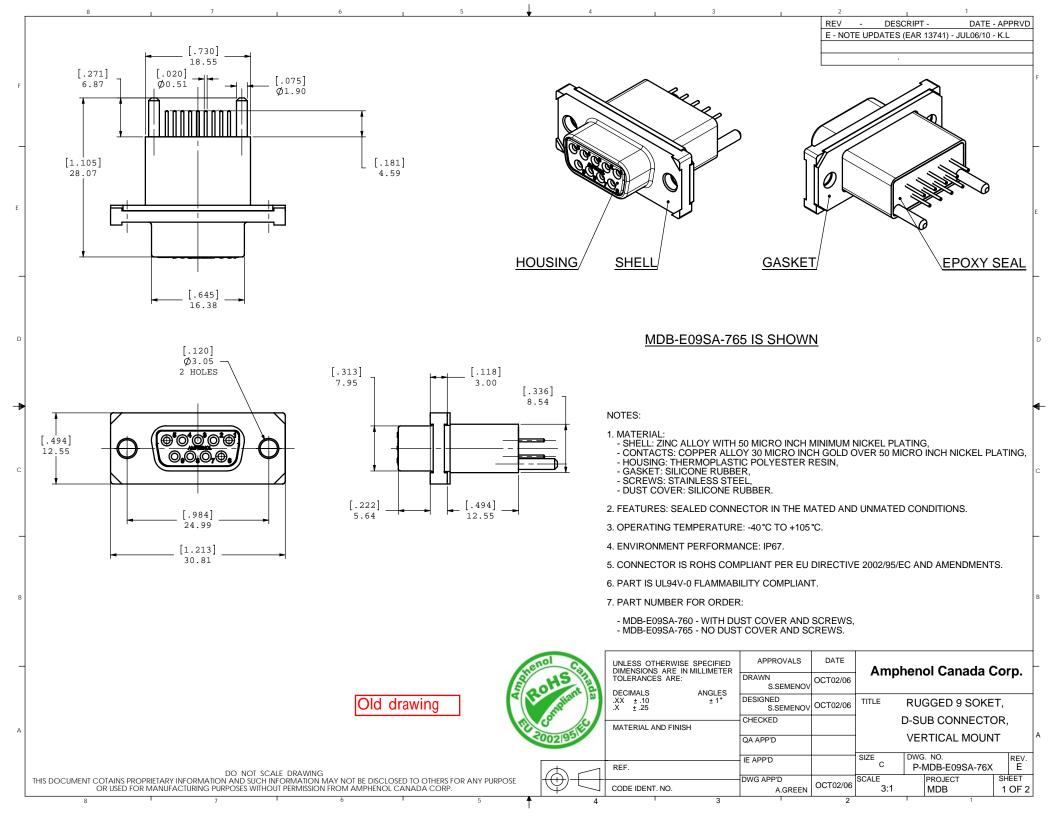
### MDB-E09PE-760 IS SHOWN

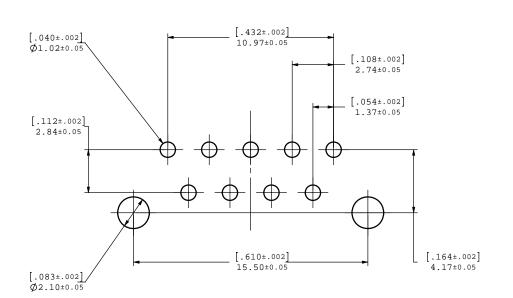
FOR MORE INFORMATION ABOUT DUST COVER, SEE DRAWING P-MDB-227-093-205BP


Alternates for MDB-E09PA-760 & MDB-E09PA-765

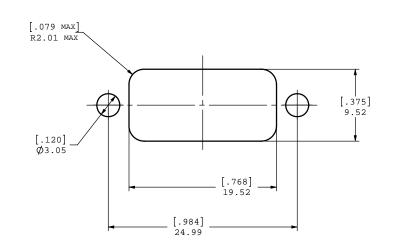
.0	nol Ca	UNLESS OTHERWISE SPECIFIED DIMENSIONS ARE IN MILLIMETER	APPROVALS	DATE	Amphenol Canada Corp.				
E	HS B	TOLERANCES ARE:  DECIMALS ANGLES	DRAWN S.SEMENOV	OCT06/06	Amphenor Ganada Gor				
A	nplian a	.XX ± .10 ± 1°	DESIGNED S.SEMENOV	OCT06/06	TITLE RUGGED 9 PIN,				
to Con Co		MATERIAL AND FINISH	CHECKED		D-SUB CONNECTOR,				
1	2002 95		QA APP'D		\	VERTICAL MO	TNUC	-	
			IE APP'D		SIZE	DWG. NO.		REV.	
		REF.			C	P-MDB-E09PE	E-76X	В	
URPOSE	+(++)+++		DWG APP'D	0.0700/00	SCALE	PROJECT		SHEET	
		CODE IDENT. NO.	A.GREEN	OCT06/06	3:1	MDB		2 OF 2	
	1	3		2			1		

DO NOT SCALE DRAWING THIS DOCUMENT COTAINS PROPRIETARY INFORMATION AND SUCH INFORMATION MAY NOT BE DISCLOSED TO OTHERS FOR ANY PURPOSE OR USED FOR MANUFACTURING PURPOSES WITHOUT PERMISSION FROM AMPHENOL CANADA CORP.

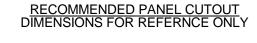


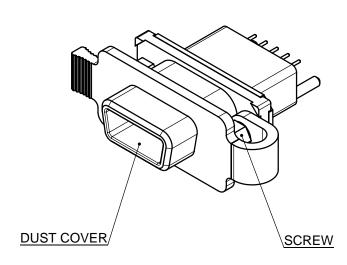


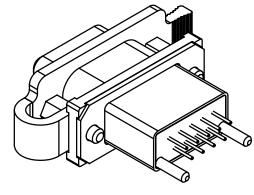




### RECOMMENDED P.C.B. LAYOUT







MDB-E09SA-760 IS SHOWN

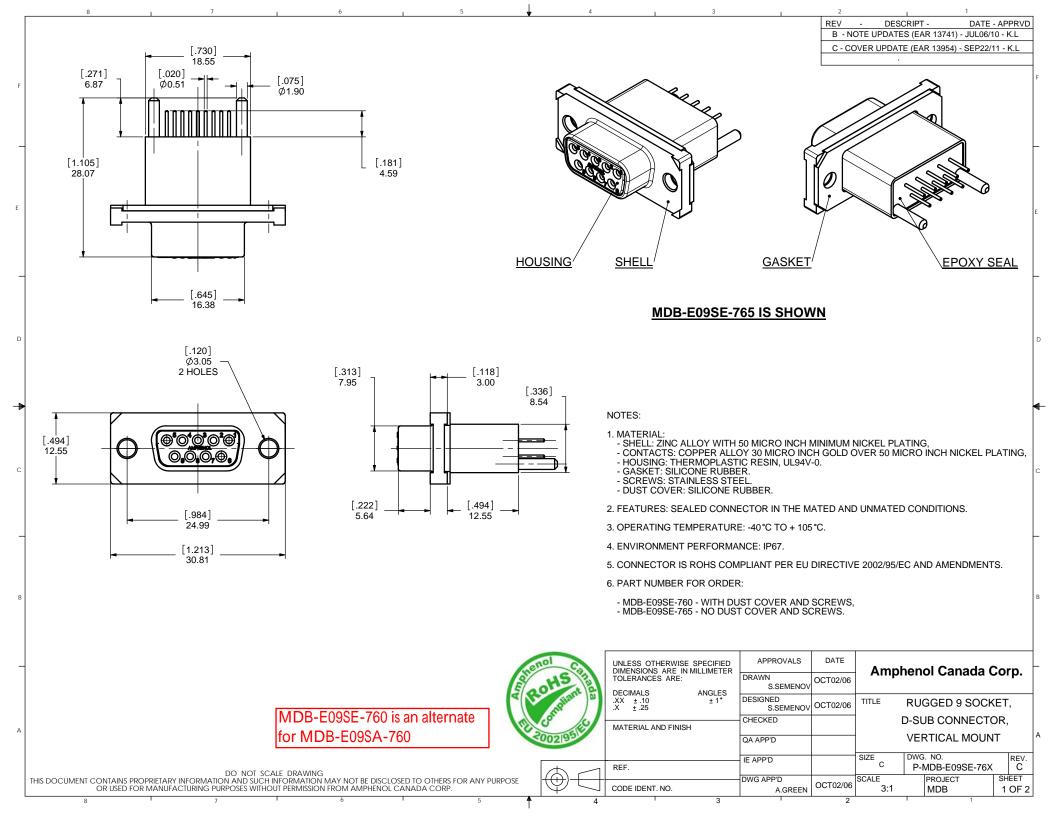
FOR MORE INFORMATION ABOUT DUST COVER, SEE DRAWING P-MDB-227-093-205BP

Old drawing

_	ROHS Capped Control of
]	61 2002 95 EC

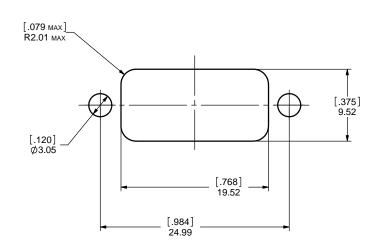
mad	UNLESS OTHERWISE SPECIFIED DIMENSIONS ARE IN MILLIMETER	APPROVALS	DATE	Amphenol Canada Corp				
	TOLERANCES ARE:  DECIMALS ANGLES	S.SEMENOV OCT02/06				orp.		
9	.XX ± .10 ± 1°	DESIGNED S.SEMENOV	OCT02/06	TITLE	RUGGED 9 SOKE	Т,		
0	MATERIAL AND FINISH	CHECKED			SUB CONNECTO	DR,		
		QA APP'D			VERTICAL MOUN	Т		
		IE APP'D		SIZE	DWG. NO.	REV.		
<u> </u>	REF.			С	P-MDB-E09SA-76X			
+		DWG APP'D	OCT02/06	SCALE	PROJECT	SHEET		
$\neg$	CODE IDENT. NO.	A.GREEN	00102/06	3:1	MDB	2 OF 2		
4	3		2		1			

DO NOT SCALE DRAWING
THIS DOCUMENT COTAINS PROPRIETARY INFORMATION AND SUCH INFORMATION MAY NOT BE DISCLOSED TO OTHERS FOR ANY PURPOSE
OR USED FOR MANUFACTURING PURPOSES WITHOUT PERMISSION FROM AMPHENOL CANADA CORP.



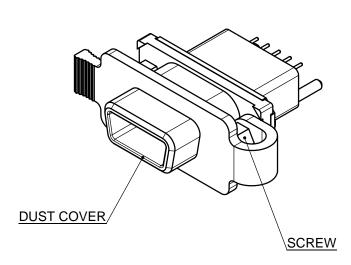
[.432±.002] 10.97±0.05 [.040±.002] Ø1.02±0.05 [.108±.002] 2.74±0.05 [.054±.002] 1.37±0.05 [.112±.002] 2.84±0.05 .610±.002 [.164±.002] 15.50±0.05 4.17±0.05

DESCRIPT - DATE - APPRVD B - NOTE UPDATES (EAR 13741) - JUL06/10 - K.L C - COVER UPDATE (EAR 13954) - SEP22/11 - K.L.

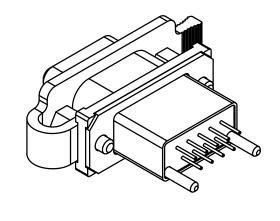


RECOMMENDED PANEL CUTOUT DIMENSIONS FOR REFERNCE ONLY

## RECOMMENDED P.C.B. LAYOUT



[.083±.002] Ø2.10±0.05



MDB-E09SE-760 IS SHOWN

FOR MORE INFORMATION ABOUT DUST COVER, SEE DRAWING P-MDB-227-093-205BP

MDB-E09SE-760 is an alternate for MDB-E09SA-760

DO NOT SCALE DRAWING
THIS DOCUMENT CONTAINS PROPRIETARY INFORMATION AND SUCH INFORMATION MAY NOT BE DISCLOSED TO OTHERS FOR ANY PURPOSE
OR USED FOR MANUFACTURING PURPOSES WITHOUT PERMISSION FROM AMPHENOL CANADA CORP.

Co	UNLESS OTHERWISE SPECIFIED DIMENSIONS ARE IN MILLIMETER TOLERANCES ARE:  DECIMALS ANGLES		APPROVALS	DATE	Amphenol Canada Corp.				
5 78			DRAWN S.SEMENOV	OCT02/06					Ρ.
alizari a	.XX ± .10 .X ± .25	± 1°	DESIGNED S.SEMENOV	OCT02/06	TITLE	RUGGED 9	SOKE	Γ,	
LE L	MATERIAL AND FINISH		CHECKED			D-SUB CON	NECTO	R,	
1991			QA APP'D			VERTICAL	MOUN <sup>-</sup>	Τ	
	REF.		IE APP'D		SIZE C	DWG. NO. P-MDB-E098	SE-76X	F	REV. C
	CODE IDENT. NO.		DWG APP'D A.GREEN	OCT02/06	SCALE 3:1	PROJECT MDB		SHE 2 (	OF 2