Mounting Option

102-.128 (3.25) Dia. Mounting Holes

Contact Detail

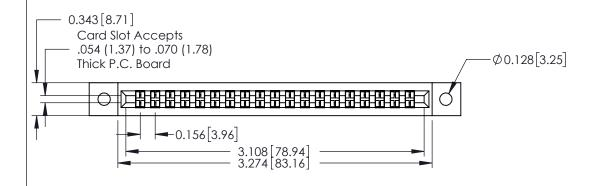
420-P.C. Tail .046x.015(1.17x0.38) - Tail LG.=.213(5.41) .156 [3.96] Contact Spacing with Single Centreline Row

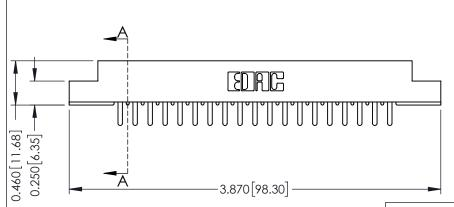
THIS IS A C.A.D. GENERATED DRAWING DO NOT MAKE MANUAL REVISIONS TO MASTER.

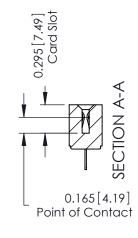


ISSUE NUMBER

ORIGINAL







306 ENG MASTER

306 / 316 / 356 Card Edge Connector Part Number: 316-019-420-102

YOUR CONNECTION TO QUALITY & SERVICE

EDAC INC TORONTO, ONTARIO CANADA

THESE DRAWINGS AND SPECIFICATIONS ARE THE PROPERTY OF EDAC INC.,AND SHALL NOT BE REPRODUCED, OR COPIED OR USED AS THE BASIS FOR THE MANUFACTURE OR SALE OF APPARATUS WITHOUT WRITTEN PERMISSION.

DRAWN: J.LEE	DATE: SEPT. 14/09	
CHECKED:	DATE:	
SCALE: NTS	SHEET	OF 2
DRAWING NUMBER		ISSUE
306 Assembly		1

ACAD REFERENCE NO.

See Accompanying Pages for:

Mounting Options

