

40DCPW_S4 series

40Watt - Single Output DC-DC Converter -Ultra Wide Input Range - High Isolated & Regulated



DC-DC Converter

40 Watt

- Ultra-wide input voltage range: 200 ~ 1500VDC
- Operating temperature: -40°C ~ 70°C
- 4000VAC isolation voltage High efficiency
- Low ripple & noise
- ♠ Short circuit protection (SCP)







- 1 Input under voltage, over voltage, reverse voltage and over current protection
- High reliability, long life,
- 3 years warranty
- UL 1741/CSA-C22.2
- No.107.1, EN62109 approval (pending)
- DIN-Rail package products
- Built-in high-voltage fuse RoHS and EMC filter module

The 40DCPW S4 Series is a 200-1500 VDC ultra wide input voltage regulated DC- DC converter, which has advantages such as high efficiency, high reliability and high safety isolation. The series products are widely used in industries such as photovoltaic power generation and high voltage frequency conversion, provide a stable operating voltage for the load device, Its multiple protection features can enhance the safety performance of the module power supply and the load under abnormal working conditions.

Common specifications	
Short circuit protection:	Continuous, automatic recovery
Temperature rise at full load:	25°C MAX (Ta= 25°C, 100% load)
Cooling:	Free air convection
Operation temperature range:	-40°C~+70°C
Storage temperature range:	-40°C ~+85°C
Case temperature:	90°C MAX
Welding temperature:	Wave-soldering: 260± 5°C; time:5~10s Manual-welding: 360± 10°C; time:3~5s
Power derating:	+50°C~+70°C: 10DCPW/15DCPW: 1.5%/°C MIN 40DCPW: 2.5%/°C MIN -40°C~0°C: 10DCPW/15DCPW: 0.75%/°C MIN 15DCPW_24S4/40DCPW: 1.5%/°C MIN
Case Material Grade:	Black flame-retardant and heat- resistant plastic (UL94-V0)
Switching frequency:	65kHz
Storage humidity range:	< 95%
Temperature coefficient:	±0.02%/°C MAX
MTBF (MIL-HDBK-217F@25°C):	>300,000 hours
Weight:	10W/15W output:300g 40W output:410g

Input specifications					
Item	Test condition	Min	Тур	Max	Units
Input voltage range		200		1500	VDC
Input current	200VDC input • 10W/15W output • 40W output 800VDC input • 10W/15W output • 40W output 1500VDC input • 10W/15W output • 40W output			120 320 30 80 16 42	mA mA mA mA
Inrush current	• 200VDC • 800VDC • 1500VDC		30 80 150		A A A
Under-voltage protection	Under voltage protection range: 170~185V Under voltage release range:180~195V				
External input fuse	15A/1500VDC				
Hot plug	Unavailable				

Output specificatio	ns				
Item	Test condition	Min	Тур	Max	Units
Output voltage accuracy			±2		%
Line regulation	Full load		±1		%
Load regulation	0%-100% load		±1		%
Ripple & Noise*	20MHz Bandwidth		150	300	mV
Over current protection	120%~320%Io, self-recovery				
Over voltage protection	5V output voltage12V/15V output voltage24V output voltage	Voli • (Fee Voli • (Fee	edback- tage lin edback-	nited < 8 clamp) nited < 2	0V
Min. load	0%-100% load	0			%
Delay time**	200~1500VDC			2	S

- * Test ripple and noise by "parallel cable" method. Test efficiency at normal temperature and input voltage is 200VDC.
- Delay Time test condition: Full input voltage range, full output load range (The cooling time between Input power-off and the next input Power-on is bigger than 15s).

Isolation specifications					
Item	Test condition	Min	Тур	Max	Units
Isolation voltage	Tested for 1 minute	4000			VAC
Isolation resistance	Test at 500VDC	100			ΜΩ

40DCPW 24S4

40 = 40Watt; DC = DIP Case; P = Photovoltaik; W = Wide input;

24 = 24Vout; S = Single output; 4 = 4kVAC isolation

40DCPW S4 series

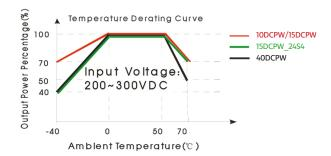
40Watt - Single Output DC-DC Converter -Ultra Wide Input Range - High Isolated & Regulated

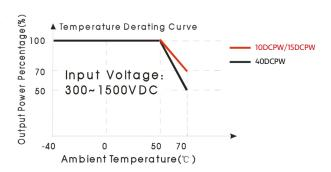
EMC spe	ecifications			
EMI	CE	CISPR22/EN55022	CLASS A (refer to EMC recommended circuit)	
EMI	RE	CISPR22/EN55022	CLASS A (refer to EMC re	commended circuit)
EMS	ESD	IEC/EN61000-4-2	Contact ±6KV/Air ±8KV	perf. Criteria B
EMS	RS	IEC/EN61000-4-3	10V/m	perf. Criteria A
EMS	EFT	IEC/EN61000-4-4	±2KV	perf. Criteria B (refer to recommended circuit)
EMS	Surge	IEC/EN61000-4-5	line to line ±1KV	perf. Criteria B (refer to recommended circuit)
EMS	CS	IEC/EN61000-4-6	10 Vr.m.s	perf. Criteria A
EMS	PFM	IEC/EN61000-4-8	10A/m	perf. Criteria A

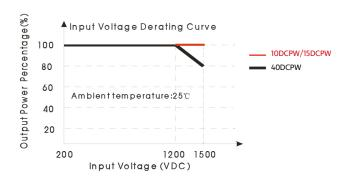
Product Se	election G	uide				
Part Number	Power [W]	Nominal Output [V; Vo]	Current Output [mA; lo]	Capacitive load [μF, Max.]	Ripple & Noise [mV, typ.]	Efficiency [%, max]
40DCPW_12S4	40	12	3330	3000	150	76
40DCPW_15S4	40	15	2670	1500	150	78
40DCPW_24S4	40	24	1670	680	150	80

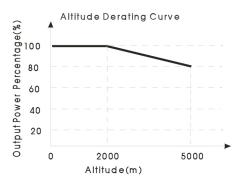
Note: *Part No. with suffix of "DR" means: DIN-Rail mounting (e.g.: 40DCPW_24S4DR means DIN-Rail mounting).

Typical characteristics









- 1. For the 40DCPWxxS4,input voltage should be derated based on temperature derating when it is 1200~1500VDC; 2. For the 10-40DCPW, altitude should be derated based on temperature derating when it is 2000~5000m;
- 3. This product is suitable for use in natural air cooling environments, if in a closed environment, please contact our company's FAE.

40Watt - Single Output DC-DC Converter -Ultra Wide Input Range - High Isolated & Regulated

Typical application circuit

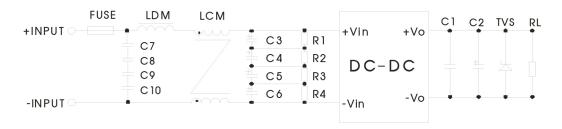


Model	C1 (µF)	C2 (µF)	TVS
10DCPW_05S4	1	120	SMBJ7.0A
15DCPW_12S4	1	120	SMBJ20A
15DCPW_15S4	1	120	SMBJ20A
15DCPW_24S4	1	68	SMBJ30A
40DCPW_12S4	1	120	SMBJ20A
40DCPW_15S4	1	120	SMBJ20A
40DCPW_24S4	1	68	SMBJ30A

Note:

Output filtering capacitor C2 is an electrolytic capacitor, it is recommended to apply electrolytic capacitor with high frequency and low resistance. For capacitance and current of capacitor please refer to manufacture's datasheet. Capacitance withstand voltage derating should be 80% or above. C1 is a eramic capacitor, which is used to filter high-frequency noise. TVS is a recommended component to protect post-circuits if converter fails.

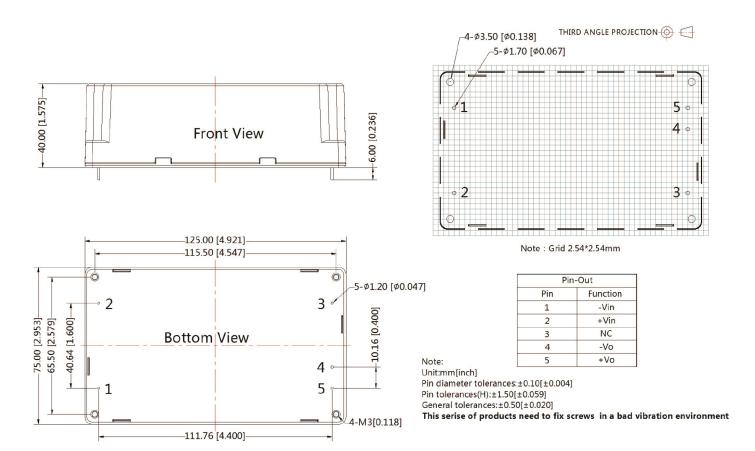
EMC solution-recommended circuit



EMC application circuit with higher requirements (The output circuit parameters show in typical application

Element model	Recommend value
C7, C8, C9, C10	104K/275VAC
C1, C2, C3, C4	47μF/450V
R1, R2, R3, R4	1MΩ/2W
LDM	330uH/1A
LCM	7mH/1A
FUSE	3.15A, slow fusing, necessary

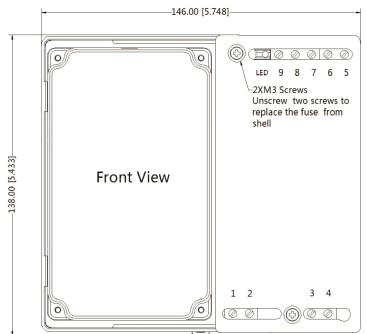
Mechanical dimensions and recommended layout



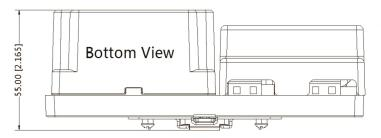
40Watt - Single Output DC-DC Converter -Ultra Wide Input Range - High Isolated & Regulated

DIN rail mounting





	Pin-Out		
Pin	Function		
1	-Vin		
2	-Vin		
3	+Vin		
4	+Vin		
5	+Vo		
6	-Vo		
7	NC		
8	NC		
9	NC		



Note: Unit:mm[inch] Installed on DIN rail TS35 Wire range: 24~12 AWG General tolerances:±1.00[±0.039]

Din-rail metal holder needs to be grounded

Note:

- Unless otherwise specified, all specifications above are measured at rated input voltage and rated output load, TA = 25°C, humidity < 75%;
- All specifications stated in this datasheet are subject to the above listed models only. For specifications of non-standard models, please contact our technical support team.
- Prohibit the use of the washer as water easily corrosive substances cleaning products shell, In order to avoid damage product shell;
- 4. In order to improve the conversion efficiency, when the module is working under high pressure, the module may have certain audio noise, but does not affect the reliability of the product;
- 5. The performance indexes of the product models listed in this manual are as above, but some indexes of non-standard model products will exceed the abovementioned requirements, and please directly contact our technician for specific information;
- 6. We can provide product customization service;
- 7. Specifications of this product are subject to changes without prior notice.