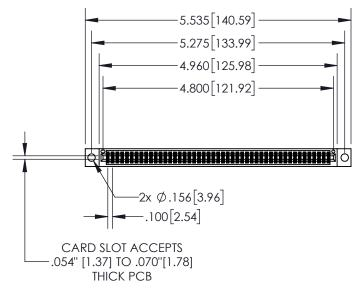
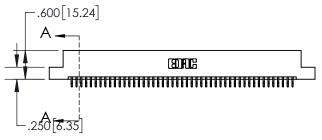
Contact Dimensions:

556-Extender Board Bend (Code 520 Contacts)
See Sheet 2 for Contact Code 555, 556, 558, 559, 560 Dimensions





845/895 SERIES HIGH TEMP CARD EDGE CONNECTOR PART NUMBER: 895-094-556-204

YOUR CONNECTION TO QUALITY & SERVICE

ACAD REFERENCE NO. 845-ENG-MASTER DRAWN: R.STA.MONICA DATE:MAY.16/2017 1:2 SHEET 1 OF 2

-.200 [5.08]

.330[8.38] **CARD SLOT**

.370 [9.40]

SECTION A-A

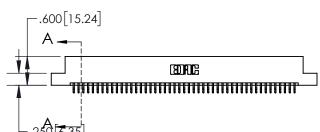
.160 4.06

POINT OF CONTACT

845-ENG-MASTER

IS A C.A.D. GET	NERATED DRA	WING	\bigcirc	
NOT MAKE MANUA	AL REVISIONS	TO MA	STER.	
			1 1	
			_	

5.535[140.59]
5.275[133.99]
4.960[125.98]
4.800[121.92]
2x Ø.156[3.96] 100[2.54]
CARD SLOT ACCEPTS054" [1.37] TO .070"[1.78]



INSULATOR MATERIAL: THERMOPLASTIC, UL 94V-0

CONTACT MATERIAL; COPPER TIN ALLOY CONTACT PLATING: GOLD ON THE MATING AREA, TIN PLATING ON THE CONTACT TAILS, NICKEL UNDERPLATE







- INSULATOR MATERIAL: THERMOPLASTIC POLYESTER, UL 94V-0 DAP MATERIAL AVAILABLE UPON REQUEST
- CONTACT MATERIAL; COPPER ALLOY

CONTACT PLATING: GOLD ON THE MATING AREA, TIN PLATING ON THE CONTACT TAILS, NICKEL UNDERPLATE

845/895 SERIES HIGH TEMP CARD EDGE CONNECTOR CONTACT CODE 555,556,558,559,560 DIMENSIONS

YOUR CONNECTION TO QUALITY & SERVICE

	ACAD REFERENCE NO. 845-ENG-MASTER					
	DRAWN: R.STA.MONICA	DATE:MAY.16/2017				
	CHECKED:	DATE:				
	SCALE: 1:1	SHEET 2 OF 2				
D	DRAWING NUMBER	ISSUE				

845-ENG-MASTER