240 Watts

AC-DC ITE Switching Power Supply




ARF240E SERIES

# **KEY FEATURES**

- Universal Input 90-264Vac
- 240 Watt with 8CFM Forced Air and Natural Convection
- High Efficiency up to 94%
- Safety Approval to UL / IEC / EN 62368-1
- No Load Power Consumption<0.5W
- -30°C to +80°C Wide Range Operation Temperature
- Operating Altitude 5000M
- Active PFC Function
- I/O Isolation 4000VAC
- EMI for Both Class I (with PE) and Class II (without PE) Configuration
- 3-Year Product Warranty





Please refer to the types of terminal block; the pictures show are for illustration purpose only, actual product may vary.



# **ELECTRICAL SPECIFICATIONS**

All specifications valid at normal input voltage, full load and +25°C after warm-up time unless otherwise stated.

Model No.	· · ·		ARF240E-12S	ARF240E-24S	ARF240E-48S	
Max Output Wattage (with 8CFM FAN) (W)			240 W			
Max Output Wattage (Conduction Cooling) (W) (Note 6)			240 W			
Max Output Wattage (Natural Convection) (W)			210 W (100 VAC) / 234 W (230 VAC)	215 W (100 VAC) / 240 W (230 VAC)		
Input	Voltage	(Note 3)	90-264 VAC			
	Frequency (Hz)		47-63 Hz			
	Current (Full load)		< 3.0 A max. (115 VAC) / < 1.5 A max. (230 VAC)			
	Inrush Current (<2ms)		< 45 A max. (115 VAC) / < 90 A max. (230 VAC)			
	Leakage Current		< 0.1mA / 264 VAC (Touch Current)			
	Power Factor		PF>0.9 at Full Load			
	No Load		< 0.5W (115 / 230 VAC)			
	Voltage (V.DC.)		12V	24V	48V	
	Voltage Adj Range (V.DC.)		±5% Output Voltage			
	Voltage Accuracy		±2%			
	Current (with 8CFM FAN) (A) (max.)		20	10	5	
	Current (Conduction Cooling) (A)	(max.)	20	10	5	
	Current	at 100 VAC	17.5	8.96	4.48	
Output	(Natural Convection) (A) (max.)	at 230 VAC	19.5	10	5	
Output	Line Regulation		±1%			
	Load Regulation (0-100%)		±1%			
	Minimum Load		0%			
	Maximum Capacitive Load		8000µF	3000µF	470µF	
	Ripple & Noise (max.)	(Note 1)	1% Vout	T		
	Efficiency (at 230VAC)	(Note 5)	92.5%	93%	94%	
	Hold-up Time (at 115 VAC) (Note 2)		10 ms min.			
	Over Power Protection		Auto recovery(110-210%), Hiccup mode			
Protection	Over Voltage Protection		Auto recovery			
	Overt Temperature Protection		Auto recovery			
	Short Circuit Protection		Protection level 1 (nominal) : Continuous, Auto recovery			
			Protection level 2 (instantaneous high current) : Latch			
	Input-Output	(Note 4)	4000VAC or 5656VDC			
Isolation	Input-PE (Note 4)		2000VAC or 2828VDC			
	Output-PE (Note 4)		1500VAC or 2121VDC			

AC-DC ITE Switching Power Supply



**ARF240E SERIES** 

240 Watts

### **ELECTRICAL SPECIFICATIONS**

All specifications valid at normal input voltage, full load and +25°C after warm-up time unless otherwise stated.

Model No.		ARF240E-12S	ARF240E-24S		ARF240E-48S	
Environment	Operating Temperature		-30°C…+80°C (with derating)			
	Storage Temperature		-30°C+80°C			
	Temperature Coefficient		±0.05%/°C			
	Altitude During Operation		5000m			
	Humidity		20~90% RH			
	MTBF		>250,000 h @ 25°C (MIL-HDBK-217F, Notice 1)			
	Vibration		IEC60068-2-6 (10~500Hz, 2G 10min./1cycle, 60min. each along X, Y, Z axes)			
	Shock		IEC60068-2-27 (Acceleration:50G; pulse duration:11ms; Filter:500Hz)			
	Dimensions (L x W x H)		4.1 x 2.46 x 1.54 Inches (104.0 x 62.5 x 39.2 mm) Tolerance ±0.5 mm			
Physical	Weight		365 g			
	Cooling Method		Natural Convection / Conduction Cooling / 8CFM FAN			
Safety	Approval	UL 60950, UL / IEC / EN 62368				
Parameter	Standards & Level		· · · · · · · · · · · · · · · · · · ·		Performance	
<b>EN4</b>	Conducted (N	lote 6)	EN55032		Class B	
EMI	Radiated (N	lote 6)	EN55032		Class I Cl	ass B / Class II Class A
Harmonic	Harmonic currents		EN61000-3-2 (Full Load)		Class A	
	EN 55035				А	
EMS	ESD		IEC 61000-4-2 Air ± 8KV , 0	Contact ± 4KV	А	
	RS		IEC 61000-4-3 3V/m		А	
	EFT/B		IEC 61000-4-4 ± 1KV , ± 2k	(V(L/N-PE)	А	
	Surge		IEC 61000-4-5 ± 1KV , ± 2k	(V(L/N-PE)	А	
	CS		IEC 61000-4-6 3Vrms		А	
	PFMF		IEC 61000-4-8 1A/m		А	

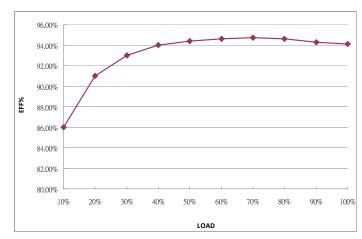
### NOTE

- 1. Ripple & Noise are measured at 20MHz of bandwidth with 0.1uF & 47uF parallel capacitor.
- 2. Hold-up Time measured at 90% Vout.
- 3. Please check the derating curve for more details.
- 4. Strongly recommend to conduct this test with DC Voltage. If customer wishes to test with AC Voltage,

please disconnect all Y-Capacitors from Arch power supply.

L	-		
5	נ		
		•	

Vin at 230 VAC & 48 Vout



(After 30 minutes of burn-in)



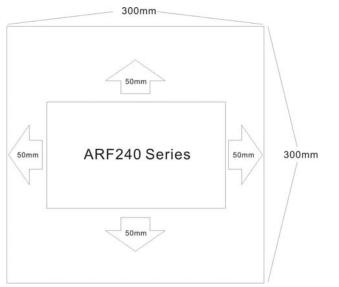
**ARF240E SERIES** 

240 Watts

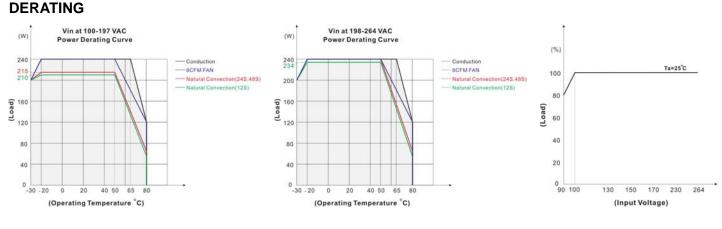
#### NOTE

6. The size of the suggested aluminum plate is shown as below. And for optimizing thermal performance, the aluminum plate must have an even and smooth surface (or coated with thermal grease), and ARF240 series must be firmly mounted at the center of the aluminum plate.

300 x 300 x 3.0 mm



- 7. Please secure the power supply unit to your metal case by using the four screw holes in the corners for either Class I or Class II equipment
- 8. The ambient temperature derating of 3.5 /1000m with fanless models and of 5 /1000m with fan models for operating altitude higher than 2000m(6500ft).
- 9. CAUTION: Double pole, neutral fusing. Disconnect mains before servicing. (ATTENTION : 2 poles avec fusible sur le neutre. Deconnecter le secteur avant intervention.)



If input voltage is lower than 100VAC, please refer to the output derating V.S. input voltage curve for details

240 Watts

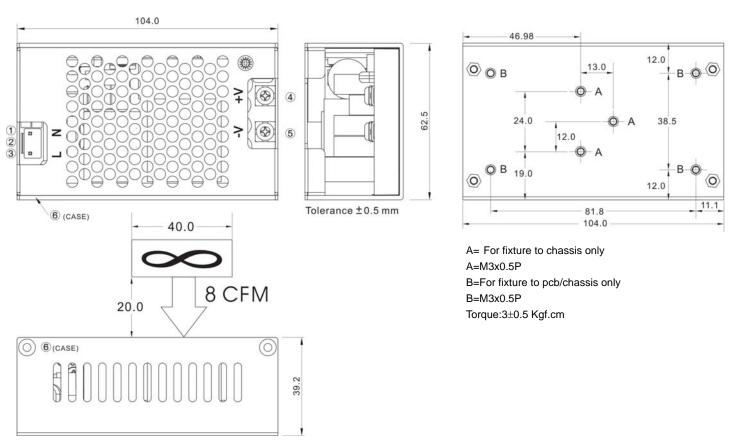




**ARF240E SERIES** 

## MECHANICAL DIMENSIONS (Top View)

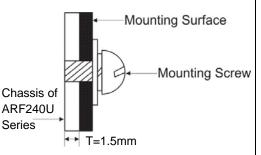
## Standard



Brands		Alex		JST		
PIN#	Single	Mating Housing	Terminal	Mating Housing	Terminal	
1	AC IN (N)					
2	NO PIN	9396-3	96T series	VHR-3N	SVH-41T-P1.1	
3	AC IN (L)					
4	+DC OUT	Terminal :				
5	-DC OUT	M3.5 Pan HD screw in 2 positions Torque to 8 lbs-in(90 cNm) max.				
6	PE					

#### **ASSEMBLY INSTRUCTIONS**

\*U Case T=1.5mm Customer is advised to screw into the threads no more than 1.5mm





Please refer to the types of terminal block; the pictures shown are for illustration purpose only, actual product may vary.

240 Watts

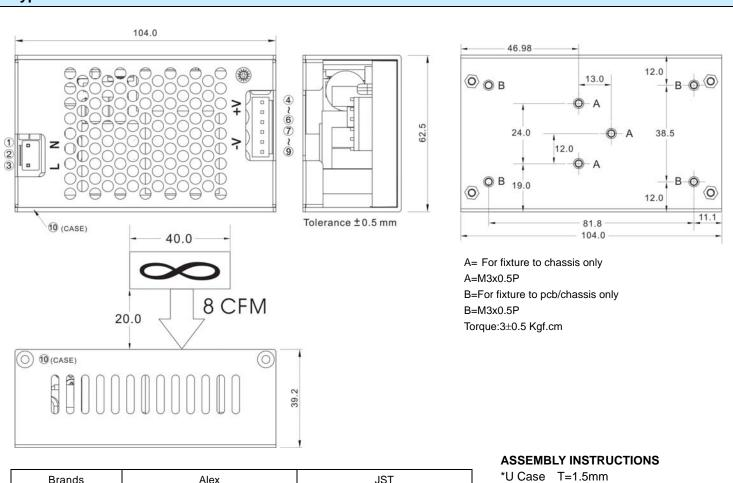
AC-DC ITE Switching Power Supply



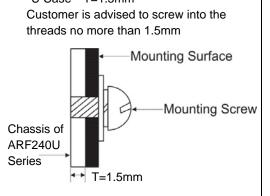
**ARF240E SERIES** 


### MECHANICAL DIMENSIONS (Top View)





Brands		Alex		JST	
PIN#	Single	Mating Housing	Terminal	Mating Housing	Terminal
1	AC IN (N)	9396-3		VHR-3N	SVH-41T-P1.1
2	NO PIN		96T series		
3	AC IN (L)				
4~6	+DC OUT	0000 0	96T series	VHR-6N	SVH-41T-P1.1
7~9	-DC OUT	9396-6	So i selles		
10	PE				





Please refer to the types of terminal block; the pictures shown are for illustration purpose only, actual product may vary.

TEL: +886-2-26989508 FAX: +886-2-26981319

We reserve the right to make alterations in the product materials and specifications without prior notification and consent to improve reliability, function or design or otherwise.