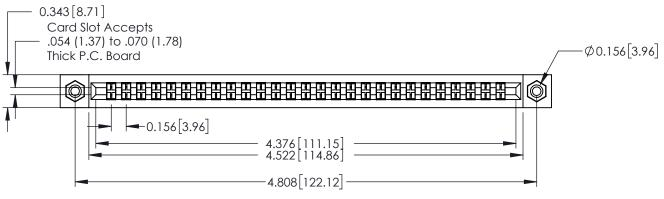
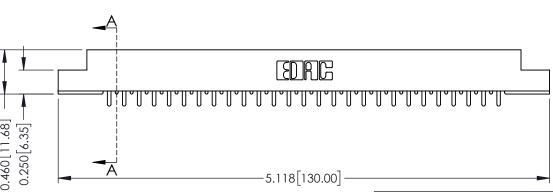
**Mounting Option Contact Detail** 521-P.C. Tail .037x.015(0.94x0.38) - Tail LG.=.125(3.18) 108-#4-40 Unified Threaded Inserts .156 [3.96] Contact Spacing with Single Centreline Row 0.343 [8.71] Card Slot Accepts .054 (1.37) to .070 (1.78) Thick P.C. Board **-**−0.156[3.96] 4.376 111.15 4.522 114.86 -4.808 [122.12] EDRG

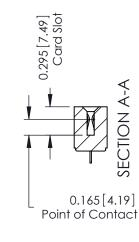
THIS IS A C.A.D. GENERATED DRAWING DO NOT MAKE MANUAL REVISIONS TO MASTER.



ISSUE NUMBER ORIGINAL







**See Accompanying Pages for:** 

**Mounting Options** 

306 / 316 / 356 Card Edge Connector Part Number: 306-027-521-108

YOUR CONNECTION TO QUALITY & SERVICE

**EDAC INC** TORONTO, ONTARIO CANADA

THESE DRAWINGS AND SPECIFICATIONS ARE THE PROPERTY OF EDAC INC.,AND SHALL NOT BE REPRODUCED, OR COPIED OR USED AS THE BASIS FOR THE MANUFACTURE OR SALE OF APPARATUS WITHOUT WRITTEN PERMISSION.

ACAD REFERENCE NO.	306 ENG MASTER
DRAWN: J.LEE	DATE: SEPT. 14/09
CHECKED:	DATE:
SCALE: NTS	SHEET 1 OF 2
DRAWING NUMBER	ISSUE
306 Assembly	1

