

| TOLERANCE UNLESS OTHERWISE SPECIFIED | |
|--|-------|
| .X | ±0.25 |
| .XX | ±0.13 |

.XXX ±0.05

THIS IS A C.A.D. GENERATED DRAWING DO NOT MAKE MANUAL REVISIONS TO MASTER.



ISSUE NUMBER ORIGINAL



NOTES:

MATERIAL:

HOUSING: THERMOPLASTIC POLYESTER, UL94V-0

SHELL: STEEL, Sn or Ni PLATED

CONTACT: COPPER ALLOY SEE ORDERING GUIDE FOR PLATING

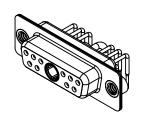
OPERATING TEMPERATURE: -55°C ~ 125°C

SIGNAL CONTACT CURRENT RATING: 5A PER CONTACT

SIGNAL CONTACT RESISTANCE: 10mΩ MAX. INSULATOR RESISTANCE: $5000M\Omega$ min.

DIELECTRIC

WITHSTANDING VOLTAGE: 1000V AC rms



COMBINATION D-SUB

YOUR CONNECTION TO QUALITY & SERVICE

EDAC INC TORONTO, ONTARIO CANADA

THESE DRAWINGS AND SPECIFICATIONS ARE THE PROPERTY OF EDAC INC..AND SHALL NOT BE REPRODUCED, OR COPIED OR USED AS THE BASIS FOR THE MANUFACTURE OR SALE OF APPARATUS WITHOUT WRITTEN PERMISSION.

| | SW REFERENCE NO.: 630 COMBO ASSEMBLY | | | |
|----------|--------------------------------------|--------------------|--|--|
| | DRAWN: C.B | DATE: JAN. 01/2019 | | |
| CHECKED: | | DATE: | | |
| | SCALE: (IN C.A.D. 1:1) | SHEET 1 OF 4 | | |
| | DRAWING NUMBER: 630-11W1 | 1640-1TA ISSUE | | |

630-11W1640-1TA DRAWING NUMBER: PART NUMBER: 630-11W1640-1TA



THIS SERIES FULLY CONFORMS TO THE EUROPEAN UNION DIRECTIVES 2011/65/EU FOR RoHS COMPLIANCY.

TOLERANCE UNLESS OTHERWISE SPECIFIED

.X ±0.25 .XX ±0.13 .XXX ±0.05

THIS IS A C.A.D. GENERATED DRAWING DO NOT MAKE MANUAL REVISIONS TO MASTER.



ISSUE NUMBER (1) **ORIGINAL**

0000 2W2

(OO) o 2WK2

o(::0:

5W1

00000 3W3









00000 5W5

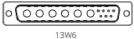




13W3

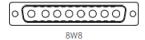


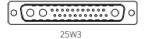


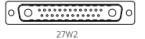




17W5



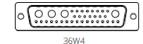






21W4









47W1

COMBINATION D-SUB



EDAC INC TORONTO, ONTARIO CANADA

THESE DRAWINGS AND SPECIFICATIONS ARE THE PROPERTY OF EDAC INC..AND SHALL NOT BE REPRODUCED,OR COPIED OR USED AS THE BASIS FOR THE MANUFACTURE OR SALE OF APPARATUS WITHOUT WRITTEN PERMISSION.

| | DRAWN: C.B | DATE: JAN. 01/2019 | |
|--|----------------------------------|--------------------|--|
| | CHECKED: | DATE: | |
| | SCALE: N.T.S | SHEET 2 OF 6 | |
| | DDAMING NUMBER: 620 11\M1640 1TA | | |

630 COMBO ASSEMBLY

SW REFERENCE NO .:

DRAWING NUMBER: 630-11W1640-1TA ISSUE PART NUMBER: 630-11W1640-1TA

TOLERANCE UNLESS OTHERWISE SPECIFIED .X ±0.25 .XX ±0.13

.XXX ±0.05

THIS IS A C.A.D. GENERATED DRAWING DO NOT MAKE MANUAL REVISIONS TO MASTER.



ISSUE NUMBER ORIGINAL

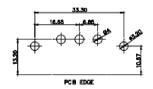
2W2 / 2WK2

3W3 / 3WK3

5W1 Male/Female

24W7 Male/Female









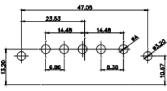
5W5 Male

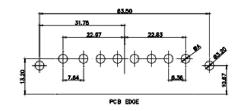
8W8 Male

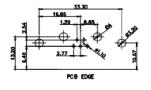
7W2 Male/Female

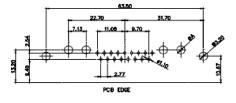
11W1 Male/Female

21W4 Male/Female

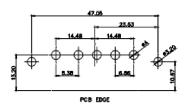









5W5 Female



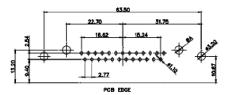
8W8 Female







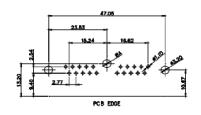
27W2 Male/Female



17W2 Male/Female

21W1 Male/Female

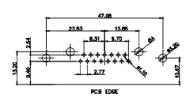
PART NUMBER:



CURRENT RATING / ØA

10A / 2.2 20A / 3.3 30A / 3.7

40A / 4.2



COMBINATION D-SUB




EDAC INC TORONTO, ONTARIO CANADA

THESE DRAWINGS AND SPECIFICATIONS ARE THE PROPERTY OF EDAC INC..AND SHALL NOT BE REPRODUCED,OR COPIED OR USED AS THE BASIS FOR THE MANUFACTURE OR SALE OF APPARATUS WITHOUT WRITTEN PERMISSION.

| | SW REFERENCE NO.: 630 C | OMBO ASSEMBLY | | |
|--|---------------------------------|--------------------|--|--|
| | DRAWN: C.B | DATE: JAN. 01/2019 | | |
| | CHECKED: | DATE: | | |
| | SCALE: N.T.S | SHEET 3 OF 4 | | |
| | DRAWING NUMBER: 630-11W1640-1TA | | | |

630-11W1640-1TA

THIS SERIES FULLY CONFORMS TO THE EUROPEAN UNION DIRECTIVES 2011/65/EU FOR RoHS COMPLIANCY.





THIS SERIES FULLY CONFORMS TO THE EUROPEAN UNION DIRECTIVES 2011/65/EU FOR ROHS COMPLIANCY.

EDAC INC
TORONTO, ONTARIO
CANADA
YOUR CONNECTION TO QUALITY & SERVICE

COMBINATION D-SUB

THESE DRAWINGS AND SPECIFICATIONS ARE THE PROPERTY OF EDAC INC.,AND SHALL NOT BE REPRODUCED,OR COPIED OR USED AS THE BASIS FOR THE MANUFACTURE OR SALE OF APPARATUS WITHOUT WRITTEN PERMISSION.

| | ' |
|-----------------------|--------------------|
| SCALE: N.T.S | SHEET 4 OF 4 |
| CHECKED: | DATE: |
| DRAWN: C.B | DATE: JAN. 01/2019 |
| SW REFERENCE NO.: 630 | COMBO ASSEMBLY |

 DRAWING NUMBER:
 630-11W1640-1TA
 ISSUE

 PART NUMBER:
 630-11W1640-1TA
 1