Mounting Option
.128 (3.25) Dia. Mounting Holes

Contact Detail

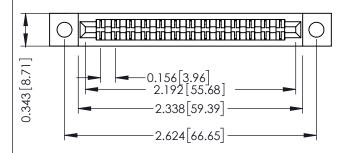
Extender Board Bend (Code 422 Contacts)
.156 [3.96] Contact Spacing x .200 [5.08] Row Spacing

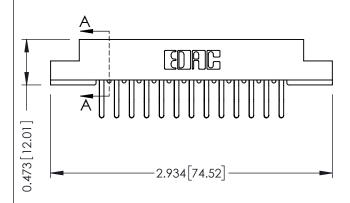
THIS IS A C.A.D. GENERATED DRAWING DO NOT MAKE MANUAL REVISIONS TO MAS

ER.

ISSUE NUMBER

ORIGINAL





See Accompanying Pages for:

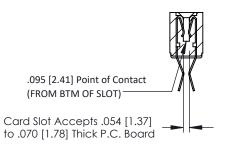
- Contact Bend Details
- Mounting Options

SECTION A-A

307 ENG MASTER

DATE: AUG. 11/09

SHEET 1 OF 3



J.LEE

307 Assembly

NTS

307 / 357 Card Edge Connector
Part Number: 357-026-460-202

EDAC INC
TORONTO, ONTARIO
CANADA

THESE DRAWINGS AND SPECIFICATIONS
ARE THE PROPERTY OF EDAC INC..AND
OR USED AS THE BASIS FOR THE

YOUR CONNECTION TO QUALITY & SERVICE



