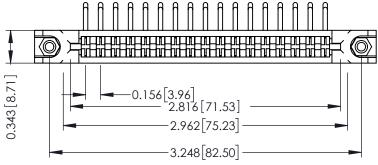
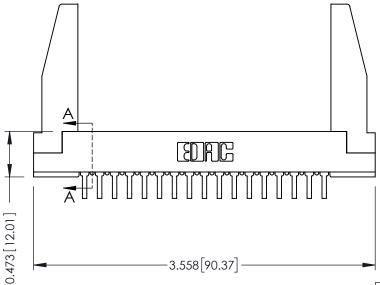
Mounting Option In-Line Card Guides 0.343 [8.71]

Contact Detail

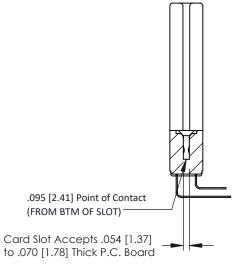
90 Degree Bend (Code 522 and 540 Contacts) .156 [3.96] Contact Spacing x .200 [5.08] Row Spacing







SECTION A-A



307 / 357 Card Edge Connector Part Number: 357-034-559-278

YOUR CONNECTION TO QUALITY & SERVICE

J.LEE DATE: AUG. 11/09 NTS SHEET 1 OF 3 307 Assembly

307 ENG MASTER

See Accompanying Pages for:

- **Contact Bend Details**
- **Mounting Options**



