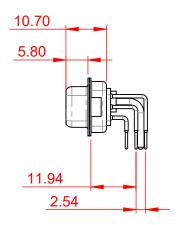


| TOLERANCE<br>UNLESS OTHERWISE<br>SPECIFIED |       |  |  |  |  |
|--|-------|--|--|--|--|
| .X   | ±0.25 |  |  |  |  |
| .XX  | ±0.13 |  |  |  |  |
| XXX  | ±0.05 |  |  |  |  |

THIS IS A C.A.D. GENERATED DRAWING DO NOT MAKE MANUAL REVISIONS TO MASTER.



ISSUE NUMBER ORIGINAL



NOTES:

MATERIAL:

**HOUSING:** THERMOPLASTIC POLYESTER, UL94V-0

SHELL: STEEL, TIN PLATED

**CONTACT:** COPPER ALLOY, GOLD FLASH PLATED

**OPERATING TEMPERATURE:** -55°C ~ 125°C

POWER/CO-AX CONTACT RATING: 10A (CURRENT)

(IF PRESENT)

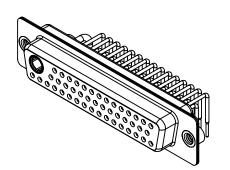
SIGNAL CONTACT CURRENT RATING: 5A PER CONTACT

SIGNAL CONTACT RESISTANCE:  $10m\Omega$  MAX.

**INSULATOR RESISTANCE:** 5000MΩ min.

**DIELECTRIC** 

WITHSTANDING VOLTAGE: 1000V AC rms



## **COMBINATION D-SUB**



EDAC INC TORONTO, ONTARIO CANADA

THESE DRAWINGS AND SPECIFICATIONS ARE THE PROPERTY OF EDAC INC., AND SHALL NOT BE REPRODUCED, OR COPIED OR USED AS THE BASIS FOR THE MANUFACTURE OR SALE OF APPARATUS WITHOUT WRITTEN PERMISSION.

| SW REFERENCE NO.: 630 COMBO ASSEMBLY |                    |  |  |  |  |
|--------------------------------------|--------------------|--|--|--|--|
| DRAWN: C.B                           | DATE: JAN. 01/2019 |  |  |  |  |
| CHECKED:                             | DATE:              |  |  |  |  |
| SCALE: (IN C.A.D. 1:1)               | SHEET 1 OF 2       |  |  |  |  |
| DRAWING NUMBER: 630-47W              | 1240-1T2 ISSUE     |  |  |  |  |

630-47W1240-1T2

PART NUMBER:

THIS SERIES FULLY CONFORMS TO THE EUROPEAN UNION DIRECTIVES 2011/65/EU FOR RoHS COMPLIANCY.

ω.

TOLERANCE UNLESS OTHERWISE SPECIFIED

.XX ±0.25 .XXX ±0.13 .XXX ±0.05

THIS IS A C.A.D. GENERATED DRAWING DO NOT MAKE MANUAL REVISIONS TO MASTER.



ORIGINAL (1)

2W2

0 **(00)** 0

○**○**○○

0000°

3WK3






11W1

000000 5W5 9W4



13W3





000000:::0



17W5



25W3

13W6



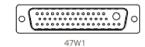
000:::::000

21W4









## **COMBINATION D-SUB**



THESE DRAWINGS AND SPECIFICATIONS
ARE THE PROPERTY OF EDAC INC.,AND
SHALL NOT BE REPRODUCED,OR COPIED
OR USED AS THE BASIS FOR THE
MANUFACTURE OR SALE OF APPARATUS
WITHOUT WRITTEN PERMISSION.

| DRAWN: C.B        |         | DATE:    | ATE: JAN. 01/2019 |    |      |    |
|-------------------|---------|----------|-------------------|----|------|----|
| CHECKED:          |         | DATE:    |                   |    |      |    |
| SCALE: N.T.S      |         | SHEET    | 2                 | OF | 2    |    |
| DRAWING NUMBER: ( | 630-47W | 1240-1T2 | 2                 |    | ISSL | JΕ |

630-47W1240-1T2

630 COMBO ASSEMBLY

SW REFERENCE NO.:

PART NUMBER: