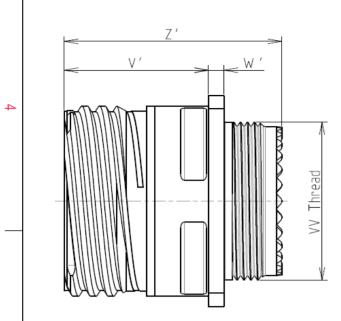

т	۵	н <b>п</b>	т	0







LAYOUT SHOWN AS

Keying Shown as example

## CHARACTERISTICS

BASIC SERIES:

SHELL SIZE : 15

PLATING : M = Nickel

Н

SHELL TYPE : Square Flange Receptacle

CONTACT TYPE : Standard Crimp Contact

ယ

-Standard : Based on MIL-DTL-38999 Series III

/	-Shell Material	: Composite			
		. composite			
N	-Shell Plating	: Nickel			
	-Insulator	: Thermoplastic			
	-Contacts	: Copper Alloy			
	-Seals & Grommet	: Silicon Elastomer			
	-Contact Plating	: Gold over copper Alloy 0.8µm minimum			
	-Durability	: 500 Mating cycles			
	-Delivered with Souriau contacts and Accessories				
	-Temperature Range	65°C to +200°C			
	-Salt Spray	: 2000 hours			
	-Mass	: 17.1 g ± 10%			

8D 0

G

15

Μ

19

А

F

В

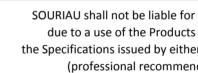
Dim	Nominal
Р	3.25±0.2
PP	4.39±0.2
R1	24.61
R2	23.01
S	31±0.3
V'	19.5+1.4/-0
W'	2.1/3.65
Z'	32 Max
/V THREAD	M22x1-6g


**ORIENTATION : B** 

CONTACT TYPE : PIN(500 Matings)

Е

CONTACT LAYOUT : 15-19





σ		Þ			
R				4	
S EXAMPLE				3	
any non-conformit which does not co or of the Parties or I adation, technical n untry Jurisc	mply with by a third part			2	
5M19AB			]		
			MOD N°		
		R DRAWING		-	
ite Receptacle 8D series					
ar	NPRDS / PROJECT 859				
.COM This document is the property of SOURIAU it must not be reproduced or communicated without permission				1	
U DRG N°	1		SHEET		
M19AB-C		A	1/2	J	
<u> </u>	1				

	<b>工</b>	۵	וד	m	D	0	
		Contact Layout				P;	anel Cutou
4		$\begin{array}{c} \begin{array}{c} \begin{array}{c} \begin{array}{c} \begin{array}{c} \begin{array}{c} \end{array} \\ \end{array} \\ \end{array} \\ \end{array} \\ \end{array} \\ \end{array} \\ \begin{array}{c} \end{array} \\ \end{array} \\ \end{array} \\ \end{array} \\ \begin{array}{c} \end{array} \\ \end{array} \\ \end{array} \\ \end{array} \\ \begin{array}{c} \begin{array}{c} \end{array} \\ \end{array} \\ \end{array} \\ \end{array} \\ \end{array} \\ \end{array} \\ \begin{array}{c} \end{array} \\ \end{array} \\ \end{array} \\ \end{array} \\ \begin{array}{c} \begin{array}{c} \end{array} \\ \end{array} \\ \end{array} \\ \end{array} \\ \end{array} \\ \end{array} \\ \begin{array}{c} \end{array} \\ \end{array} \\ \end{array} \\ \end{array} \\ \begin{array}{c} \end{array} \\ \end{array} \\ \end{array} \\ \end{array} \\ \begin{array}{c} \end{array} \\ \end{array} \\ \end{array} \\ \end{array} \\ \begin{array}{c} \end{array} \\ \end{array} \\ \end{array} \\ \end{array} \\ \begin{array}{c} \end{array} \\ \end{array} \\ \end{array} \\ \end{array} \\ \begin{array}{c} \end{array} \\ \end{array} \\ \end{array} \\ \end{array} \\ \begin{array}{c} \end{array} \\ \end{array} \\ \end{array} \\ \end{array} \\ \begin{array}{c} \end{array} \\ \end{array} \\ \end{array} \\ \end{array} \\ \begin{array}{c} \end{array} \\ \end{array} \\ \end{array} \\ \end{array} \\ \begin{array}{c} \end{array} \\ \end{array} \\ \end{array} \\ \end{array} \\ \end{array} \\ \begin{array}{c} \end{array} \\ \begin{array}{c} \end{array} \\ \end{array} $			A	SQUARE FLANGE RECEPTACLE (TYPE 0)	
	Contact position ID         X-axis (mm)           A         +.000 (0.1           B         +.130 (3.2           C        195 (4.3           D         +.260 (6.6           E         +.195 (4.5           G         +.000 (0.1           H        130 (3.2           J        195 (4.5	$\begin{array}{cccccccccccccccccccccccccccccccccccc$			۸ ۲۳	¢A	<u>ŏt</u>
S	Shell Arrangement size no. 15 -19	Number of Size Service Contact Supersedes contacts contacts rating location 19 20 I All MS20052-19				Dim ØA ØAA R1 ØT	
						SOURIAU shall not be lia due to a use of the Pr the Specifications issued b (professional reco	oducts wh y either of ommendat
2						PN: 80	FR
					A 12-10-2 ISS DATE Designed By:	016 First Release Latest modification - by Date:	
_					SCALE NA	Gener Gener Tole	ral linear rances:
					SOURIA	U WWW.SOUF	RIAU.C
					FORMAT A3	8D0	JRIAU 015M
	Н	G	F F	E \	D	C	

