Mounting Option
M3-0.5 Metric Threaded Inserts

Contact Detail

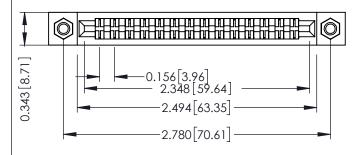
Extender Board Bend (Code 420 Contacts)
.156 [3.96] Contact Spacing x .200 [5.08] Row Spacing

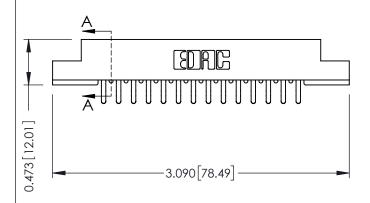
THIS IS A C.A.D. GENERATED DRAWING DO NOT MAKE MANUAL REVISIONS TO MAS

ER. C

ISSUE NUMBER

ORIGINAL

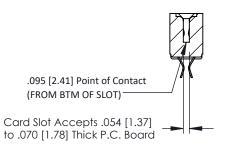




See Accompanying Pages for:

- Contact Bend Details
- Mounting Options

SECTION A-A



307 / 357 Card Edge Connector Part Number: 307-028-456-207		
	EDAC INC TORONTO, ONTARIO	THESE DRAWINGS AND SPEC ARE THE PROPERTY OF EDAI SHALL NOT BE REPRODUCED

TORONTO, ONTARIO
CANADA
YOUR CONNECTION TO QUALITY & SERVICE

THESE DRAWINGS AND SPECIFICATIONS
ARE THE PROPERTY OF EDAC INC.,AND
SHALL NOT BE REPRODUCED,OR COPIEI
OR USED AS THE BASIS FOR THE
MANUFACTURE OR SALE OF APPARATUS
WITHOUT WRITTEN PERMISSION.

DRAWN: J.LEE DATE: AUG. 11/09
CHECKED: DATE:
SCALE: NTS SHEET 1 OF 3
DRAWING NUMBER ISSUE
307 Assembly 1

307 ENG MASTER



