



SPECIFICATION FOR APPROVAL

CUSTOMER		
NOMINAL FREQUENCY	25.000000 MHz	
PRODUCT TYPE	TYPE FL 3.2x2.5 SEAM SEALED CRYSTAL	
SPEC. NO. (P/N)	FL2500399Q	
CUSTOMER P/N		
ISSUE DATE	August 30, 2018	
VERSION	В	

APPROVED	PREPARED	QA
Brenda	YII,WU	Don't Land

Diodes Incorporated

No.2, Ziqiang 5th Rd., Zhongli Industrial Park, Zhongli Dist., Taoyuan City 32063, Taiwan (R.O.C.)

TEL: 886-3-451-8888 FAX: 886-3-461-3865 https://www.diodes.com

- *Pb-free
- *RoHS Compliant
- *HF-Halogen Free
- *REACH Compliant
- *AEC-Q200 Compliant

TYPE FL 3.2x2.5 SEAM SEALED CRYSTAL FL2500399Q

VER. B 30-Aug-18

VERSION HISTORY

Version No.	Version Date	Description	Notes
Α	Aug.9,2016	Initial Release	
В	Aug.30,2018	Updated logo	
			3



FL2500399Q

VER. B 30-Aug-18

ELECTRICAL SPECIFICATIONS

Symbol	Specifications	Units	Notes
Fn	25.000000	MHz	
МО	AT Cut-Fundamental		
CL	18	pF	
FL	±30	ppm	at 25°C±3°C
TR	-40 to +125	°C	
F/T	±100	ppm	Reference to the Frequency at 25°C
	10	μW	
	300	μW	
ESR	40	Ω	Max
C0	5	pF	Max
	±3	ppm	Max, 1st year
	-55 to +125	°C	
	500	МΩ	Min
	Fn MO CL FL TR F/T ESR	Fn 25.000000 MO AT Cut-Fundamental CL 18 FL ±30 TR -40 to +125 F/T ±100 10 300 ESR 40 C0 5 ±3 -55 to +125	Fn 25.000000 MHz MO AT Cut-Fundamental CL 18 pF FL ±30 ppm TR -40 to +125 °C F/T ±100 ppm 10 μW 300 μW ESR 40 Ω C0 5 pF ±3 ppm -55 to +125 °C

※ This product doesn't include harmful substance that stipulated by SONY SS-00259 Level 1 and S-AT2-001 Level 1 standard. RoHS Compliant (Pb - Free).



FL2500399Q

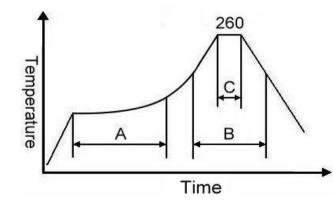
VER. B 30-Aug-18

AEC-Q200 RELIABILITY TEST SPECIFICATIONS:

- 1. Initial
- 1.1 Physical Dimensions: JESD22, Method JB1-100
- 1.2 External Visual: MIL-STD-883, Method 2009
- 1.3 Freq. Vs. Temperature: Per Specification/Datasheet
- 2. Mechanical
- 2.1 Mechanical Shock: MIL-STD-202 Method 213
- 2.2 Vibration: MIL-STD-202 Method 204
- 2.3 Solderability: J-STD-002
- 2.4 Board Flex: AEC Q200-005
- 2.5 Terminal Strength (SMD): AEC Q200-006
- 3.Environmental
- 3.1 Temp Cycle: JESD22, Method JA-104
- 3.2 Resistance to Solder Heat: MIL-STD-202 Method 210
- 3.3 High Temperature Operating Life: MIL-STD-202, Method 108
- 3.4 High Temp Exposure: MIL-STD-202, Method 108
- 3.5 High Temp & High Humidity: MIL-STD-202, Method 103
- 3.6 Thermal Shock: MIL-STD-202, Method 107

SUGGESTED IR REFLOW PROFILE

*As per IPC-JEDEC J-STD-020D



N	ote	:
_	0.000	-

	Stage	Temperature	Time
Α	Preheat	150~200°C	60~120 Sec
В	Primary Heat	217°C	60~150 Sec
С	Peak	260°C	10 Sec

Page 2

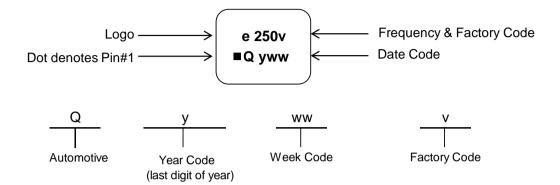
E0-R-4-014 Rev. F



FL2500399Q

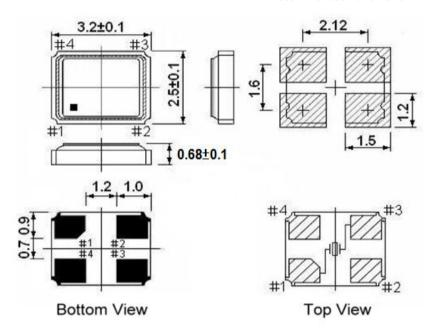
VER. B 30-Aug-18

MARKING



MECHANICAL DRAWINGS (Scale: None. Dimensions are in mm.)

Recommended Land Pattern



** Recommended - Pin 1 & 3 : CRYSTAL Pin 2 & 4 : GND

Notes:

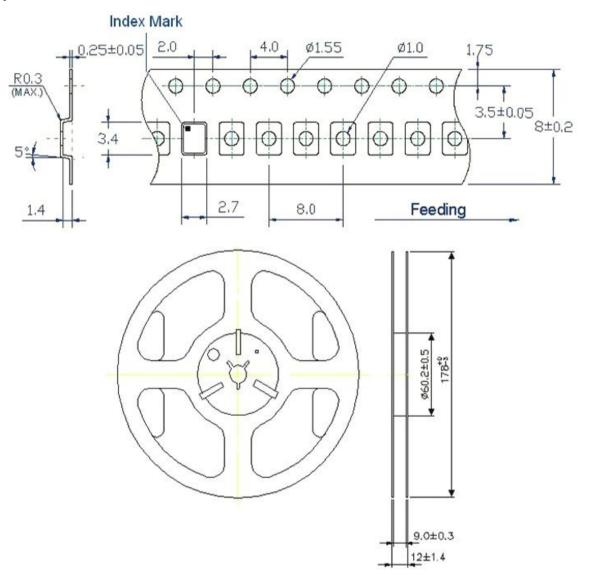
- Package drawings are for reference only, and the appearances of objects may vary.
 Actual packages are based on the real product.
- 2. The marking dot denotes Pin#1.
- 3. The position and shape of the chamfer pin may vary and are based on the real product.



FL2500399Q

VER. B 30-Aug-18

Tape & Reel



- 1. 230mm minimum leafer which consist of carrier and/or tape followed by a minimum of 160mm of empty carrier tape sealed with cover tape.
- 2. 160mm minimum trailer of empty carrier tape sealed with cover tape.

TYPE FL 3.2x2.5 SEAM SEALED CRYSTAL FL2500399Q VER. B 30-Aug-18 **PACKING** Start **Begin** End 3000pcs-Product Tape Inner Packing Carton Blue Qualified Label Storeroom Label Storeroom Label Storeroom Label Deliver Packing Carton (L29*W24*H30) Green Qualified Label

