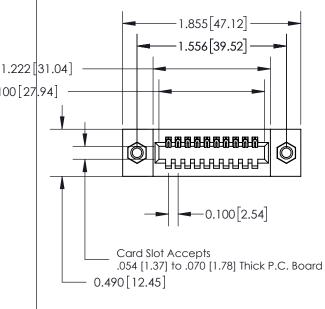
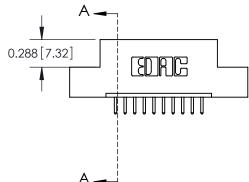
Mounting Option 07-M3-0.5 Metric Threaded Inserts **Contact Detail**

520-P.C. Tail .025 Sq.(0.64 Sq.) - Tail LG=.175(4.45) .100 [2.54] Contact Spacing x .300 [7.62] Row Spacing

0.600[15.24]





See Accompanying Page for: Mounting Options

325 Card Edge Connector
Part Number: 325-010-520-107

YOUR CONNECTION TO QUALITY & SERVICE

	ACAD REFERENCE NO. 325 ENG MASTE					
	DRAWN: J.LEE	DATE: OCT. 06/09				
	CHECKED:	DATE:				
D ED	SCALE: NTS	SHEET 1 OF 2				
	DRAWING NUMBER	ISSUE				
S	325 Assembly	1				

SECTION A-A

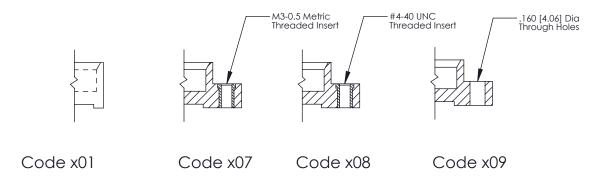
THIS IS A C.A.D. GENERATED DRAWING
DO NOT MAKE MANUAL REVISIONS TO MASTER.



SSUE NUMBER

DRIGINAL

1



	325 Card Edge Connector			ACAD REFERENCE NO. 325 ENG MASTER			
Mounting Options		DRAWN:	J.LEE	DATE: O	CT. 06/09		
	Moorning Ophons		CHECKED:		DATE:		
	TORONTO, ONTARIO CANADA	OR USED AS THE BASIS FOR THE MANUFACTURE OR SALE OF APPARATUS	SCALE:	NTS	SHEET 2	2 OF 2	
			DRAWING	NUMBER		ISSUE	
			3	25 Assembly		1	