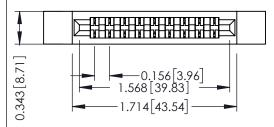
Mounting Option Contact Detail

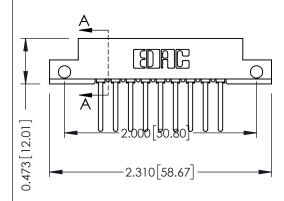
.128 (3.25) Dia. Side Mounting Holes Wire Wrap .046x.014(1.17x0.36) - Tail LG=.495(12.57) .156 [3.96] Contact Spacing x .200 [5.08] Row Spacing

THIS IS A C.A.D. GENERATED DRAWING DO NOT MAKE MANUAL REVISIONS TO MAS

OBICINIAL

ORIGINAL

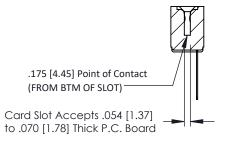




## **See Accompanying Pages for:**

- Contact Bend Details
- Mounting Options

## SECTION A-A



307 / 357 Card Edge Connector Part Number: 357-009-541-112		ACAD REFERENCE NO. 307 ENG MAST			
		DRAWN:	J.LEE	DATE: AU	IG. 11/0
		CHECKED:		DATE:	
	THESE DRAWINGS AND SPECIFICATIONS ARE THE PROPERTY OF EDAC INC.,AND SHALL NOT BE REPRODUCED,OR COPIED OR USED AS THE BASIS FOR THE MANUFACTURE OR SALE OF APPARATUS WITHOUT WRITTEN PERMISSION.	SCALE:	NTS	SHEET	1 OF
		DRAWING	NUMBER		ISSU
		3	07 Assembly		1



