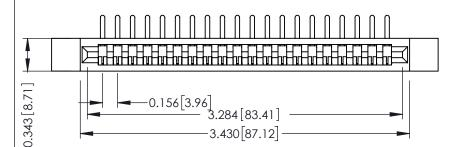
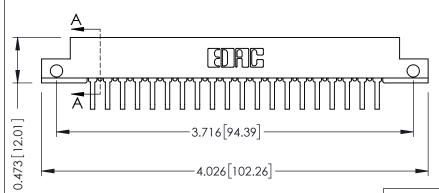
**Mounting Option Contact Detail** 

.128 (3.25) Dia. Side Mounting Holes 90 Degree Bend (Code 522 and 540 Contacts) .156 [3.96] Contact Spacing x .200 [5.08] Row Spacing

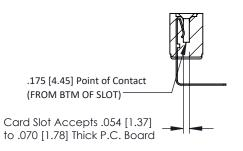




## SECTION A-A

307 ENG MASTER

DATE: AUG. 11/09



J.LEE

307 / 357 Card Edge Connector Part Number: 357-020-558-112

YOUR CONNECTION TO QUALITY & SERVICE

SHEET 1 OF 3 NTS 307 Assembly

**See Accompanying Pages for:** 

- **Contact Bend Details**
- **Mounting Options**



