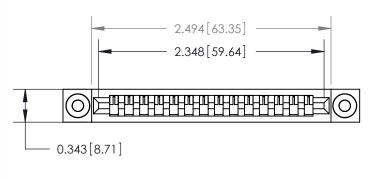
Mounting Option

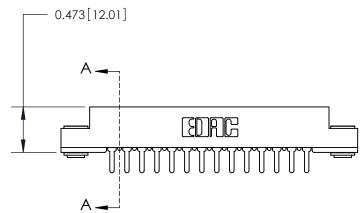
.116 (2.95) I.D. Floating Eyelets

Contact Detail

PC Tail .046x.013(1.17x0.33) - Tail LG=.213(5.41)

.156 [3.96] Contact Spacing x .200 [5.08] Row Spacing

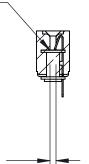






SECTION A-A

.175 [4.45] Point of Contact (Measured from bottom of Card Slot)



Card Slot Accepts .054 [1.37] to .070 [1.78] Thick P.C. Board

See Accompanying Page for:

Contact Bend Details

807/857 Series High Temp Card Ed	dge Connector
Part Number: 857-014-525-103	

YOUR CONNECTION TO QUALITY & SERVICE

807 ENG MASTER J.LEE DATE: AUG. 11/09 SHEET 1 OF 2 NTS

807 Assembly

