Mounting Option M3-0.5 Metric Threaded Inserts **Contact Detail**

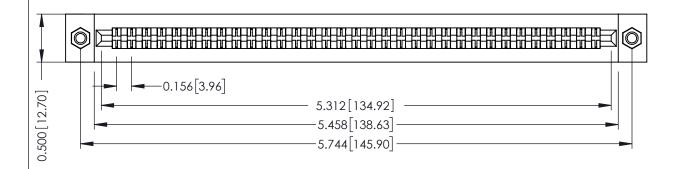
Extender Board Bend (Code 422 Contacts) .156 [3.96] Contact Spacing x .200 [5.08] Row Spacing

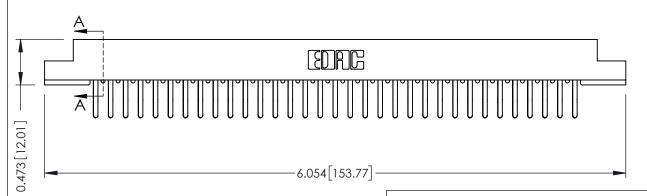
THIS IS A C.A.D. GENERATED DRAWING DO NOT MAKE MANUAL REVISIONS TO MASTER.



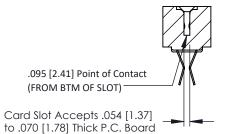
ISSUE NUMBER

ORIGINAL





SECTION A-A



See Accompanying Pages for:

- **Contact Bend Details**
- **Mounting Options**

307 / 357 Card Edge Connector Part Number: 357-066-460-207



EDAC INC TORONTO, ONTARIO CANADA

THESE DRAWINGS AND SPECIFICATIONS ARE THE PROPERTY OF EDAC INC.,AND SHALL NOT BE REPRODUCED, OR COPIED OR USED AS THE BASIS FOR THE MANUFACTURE OR SALE OF APPARATUS WITHOUT WRITTEN PERMISSION.

ACAD REFERENCE NO.		307 ENG MASTER	
DRAWN:	J.LEE	DATE: AUG. 11/09	
CHECKED:		DATE:	
SCALE:	NTS	SHEET	OF 3
DRAWING NUMBER			ISSUE

307 Assembly



