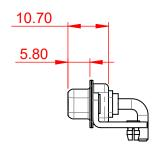


| TOLERANCE UNLESS OTHERWISE SPECIFIED | | | |
|--|-------|--|--|
| .X | ±0.25 | | |
| .XX | ±0.13 | | |
| .XXX | ±0.05 | | |

THIS IS A C.A.D. GENERATED DRAWING DO NOT MAKE MANUAL REVISIONS TO MASTER.



ISSUE NUMBER ORIGINAL



NOTES:

MATERIAL:

HOUSING: THERMOPLASTIC POLYESTER, UL94V-0

SHELL: STEEL, TIN PLATED

CONTACT: COPPER ALLOY, 30µ GOLD PLATED

OPERATING TEMPERATURE: -55°C ~ 125°C

POWER/CO-AX CONTACT RATING: 20A (CURRENT)

(IF PRESENT)

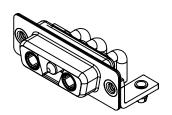
SIGNAL CONTACT CURRENT RATING: 5A PER CONTACT

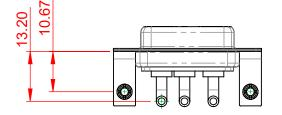
SIGNAL CONTACT RESISTANCE: $10m\Omega$ MAX.

INSULATOR RESISTANCE: 5000MΩ min.

DIELECTRIC

WITHSTANDING VOLTAGE: 1000V AC rms





COMBINATION D-SUB

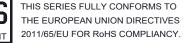


EDAC INC TORONTO, ONTARIO CANADA

THESE DRAWINGS AND SPECIFICATIONS ARE THE PROPERTY OF EDAC INC..AND SHALL NOT BE REPRODUCED, OR COPIED OR USED AS THE BASIS FOR THE MANUFACTURE OR SALE OF APPARATUS WITHOUT WRITTEN PERMISSION.

| | SW REFERENCE NO.: 630 C | 630 COMBO ASSEMBLY | | | | |
|---|----------------------------------|--------------------|--|--|--|--|
| | DRAWN: C.B | DATE: JAN. 01/2019 | | | | |
| | CHECKED: | DATE: | | | | |
| | SCALE: (IN C.A.D. 1:1) | SHEET 1 OF 2 | | | | |
| ĺ | DDAMING NUMBER: 620 2M/K2640 2T2 | | | | | |

DRAWING NUMBER: 630-3WK3640-2T3 ISSUE PART NUMBER: 630-3WK3640-2T3



TOLERANCE UNLESS OTHERWISE SPECIFIED

.X ±0.25 .XX ±0.13 .XXX ±0.05

THIS IS A C.A.D. GENERATED DRAWING
DO NOT MAKE MANUAL REVISIONS TO MASTER.



ORIGINAL (1)

2W2





5W1

0000 3W3







11W1

○ ○ ○ ○ ○ ○ ○ ○





13W3





000000::::)0



17W5





13W6




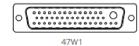
000:::::000

21W4









COMBINATION D-SUB



THESE DRAWINGS AND SPECIFICATIONS
ARE THE PROPERTY OF EDAC INC.,AND
SHALL NOT BE REPRODUCED,OR COPIED
OR USED AS THE BASIS FOR THE
MANUFACTURE OR SALE OF APPARATUS
WITHOUT WRITTEN PERMISSION.

| | SW REFERENCE NO.: 630 COMBO ASSEMBLY | | | | | |
|---|--------------------------------------|--|--------------------|---|----|-------|
| | DRAWN: C.B | | DATE: JAN. 01/2019 | | | 19 |
| | CHECKED: | | DATE: | | | |
| 3 | SCALE: N.T.S | | SHEET | 2 | OF | 2 |
| D | DRAWING NUMBER: 630-3WK3 | | 3640-2T | 3 | | ISSUE |

630-3WK3640-2T3

COO COMPO ACCEMBLY

OW BEFEBENOE NO

PART NUMBER: