
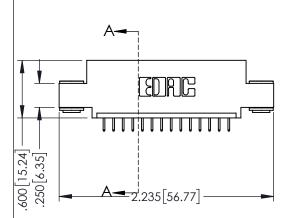
<u>Contact Dimensions:</u>
525-P.C. Tail .018 Sq.(0.46 Sq.) - Tail LG=.150(3.81)
.100 (2.54) Contact Spacing x .200 (5.08) Row Spacing



1.975 50.17



- INSULATOR MATERIAL: THERMOPLASTIC PBT BLACK, UL 94V-0
- CONTACT MATERIAL; COPPER TIN ALLOY CONTACT PLATING: GOLD ON THE MATING AREA, TIN PLATING ON THE CONTACT TAILS, NICKEL UNDERPLATE



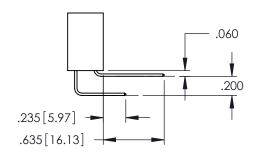


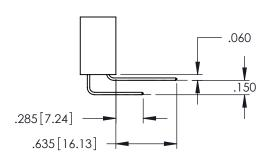
INECTOR	ACAD REFERENCE NO. 345-ENG-MASTER				
WILCION	DRAWN: R.ST.	A.MONICA	DATE:MA	Y.16/2017	
	CHECKED:		DATE:		
DRAWINGS AND SPECIFICATIONS THE PROPERTY OF EDAC INCAND	SCALE:	1:1	SHEET 1	OF 2	
NOT BE REPRODUCED,OR COPIED SED AS THE BASIS FOR THE	DRAWING NU	JMBER		ISSUE	
FACTURE OR SALE OF APPARATUS	345-EN	NG-MASTER		1	

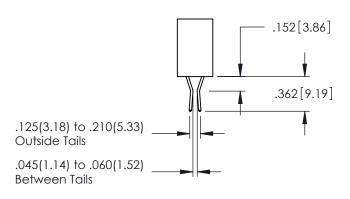
..330[8.38] CARD SLOT .160[4.06] POINT OF CONTACT **SECTION A-A**



.107 [2.72] .082 [2.08] .157 [4] .232 [5.89] .125(3.18) to .210(5.33) .125(3.18) to .210(5.33) Outside Tails Outside Tails .045(1.14) to .060(1.52) .045(1.14) to .060(1.52) Between Tails Between Tails **Contact Code 555 Contact Code 556**







Contact Code 558

Contact Code 559

Contact Code 560

INSULATOR MATERIAL: THERMOPLASTIC POLYESTER, UL 94V-0 DAP MATERIAL AVAILABLE UPON REQUEST

CONTACT MATERIAL; COPPER ALLOY CONTACT PLATING: GOLD ON THE MATING AREA, TIN PLATING ON THE CONTACT TAILS, NICKEL UNDERPLATE

345/395 SERIES CARD EDGE CONNECTOR CONTACT CODE 555,556,558,559,560 DIMENSIONS

YOUR CONNECTION TO QUALITY & SERVICE

	ACAD REFERENCE NO. 345-ENG-MASTER					
	DRAWN: R.STA.MONICA	DATE: MAY.16/2017				
	CHECKED:	DATE:				
	SCALE: 1:1	SHEET 2 OF 2				
D	DRAWING NUMBER	ISSUE				

345-ENG-MASTER