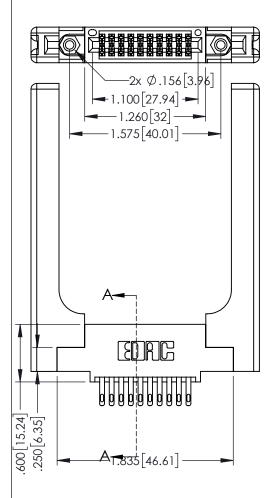
Contact Dimensions: 500-Wire Hole .050x.025(1.27x0.64) - Tail LG=.260(6.60) .100 (2.54) Contact Spacing x .200 (5.08) Row Spacing





345/395 SERIES CARD EDGE CONNECTOR PART NUMBER: 345-020-500-558

YOUR CONNECTION TO QUALITY & SERVICE

ACAD REFERENCE NO	. 345-ENC	G-MASTER
DRAWN: R.STA.MONICA	DATE: <b>MA</b>	Y.16/2017
CHECKED:	DATE:	
SCALE: 1:1	SHEET 1	OF 2
DRAWING NUMBER		ISSUE
345-ENG-MASTER	1	

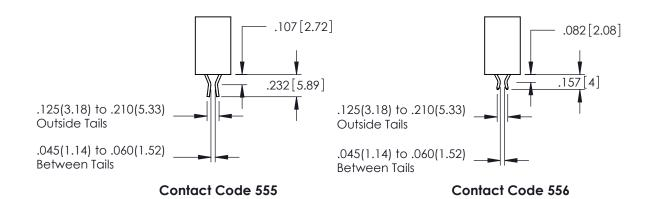
**SECTION A-A** 

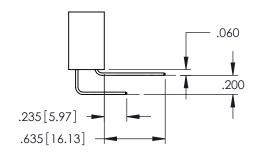
INSULATOR MATERIAL: THERMOPLASTIC PBT BLACK, UL 94V-0 CONTACT MATERIAL; COPPER TIN ALLOY

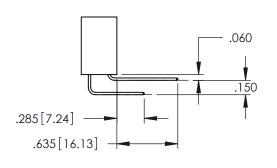
CONTACT PLATING: GOLD ON THE MATING AREA, TIN PLATING ON THE CONTACT TAILS, NICKEL UNDERPLATE

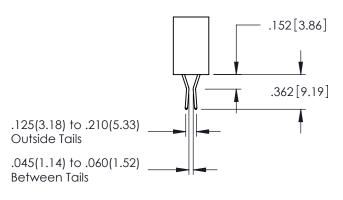
 $160igl[ar{4}.06igr]$  POINT OF CONTACT .330[8.38] CARD SLOT











**Contact Code 558** 

Contact Code 559

**Contact Code 560** 

- INSULATOR MATERIAL: THERMOPLASTIC POLYESTER, UL 94V-0 DAP MATERIAL AVAILABLE UPON REQUEST

CONTACT MATERIAL; COPPER ALLOY CONTACT PLATING: GOLD ON THE MATING AREA, TIN PLATING ON THE CONTACT TAILS, NICKEL UNDERPLATE

345/395 SERIES CARD EDGE CONNECTOR CONTACT CODE 555,556,558,559,560 DIMENSIONS

YOUR CONNECTION TO QUALITY & SERVICE

	NOND REFERENCE NO. 343-LINO-MASTER		
	DRAWN: R.STA.MONICA	DATE: <b>MAY.16/2017</b>	
	CHECKED:	DATE:	
	SCALE: 1:1	SHEET 2 OF 2	
D	DRAWING NUMBER	ISSUE	
	345-ENG-MASTER	1	

ACAD REFERENCE NO 345-ENG-MASTER