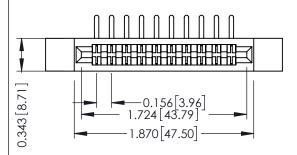
Mounting Option Contact Detail

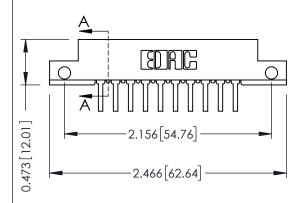
.128 (3.25) Dia. Side Mounting Holes 90 Degree Bend (Code 422 and 440 Contacts)
.156 [3.96] Contact Spacing x .200 [5.08] Row Spacing

THIS IS A C.A.D. GENERATED DRAWING DO NOT MAKE MANUAL REVISIONS TO MAS

R

ORIGINAL





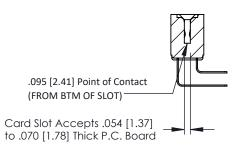
See Accompanying Pages for:

- Contact Bend Details
- Mounting Options

SECTION A-A

307 ENG MASTER
DATE: AUG. 11/09

SHEET 1 OF 3



J.LEE

307 Assembly

NTS

| 307 / 357 Card Edge Connector Part Number: 357-020-458-212 | | | A |
|---|----------------------------|--|----|
| | | | DF |
| | | | С |
| | EDAC INC | THESE DRAWINGS AND SPECIFICATIONS ARE THE PROPERTY OF EDAC INC., AND SHALL NOT BE REPRODUCED, OR COPIED OR USED AS THE BASIS FOR THE | S |
| | TORONTO, ONTARIO CANADA | | DF |
| YOUR CONNECTION TO | OUALITY & SERVICE | MANUFACTURE OR SALE OF APPARATUS | |



