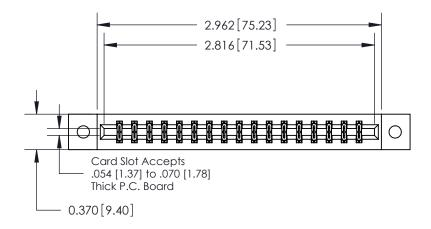
**Mounting Option** 

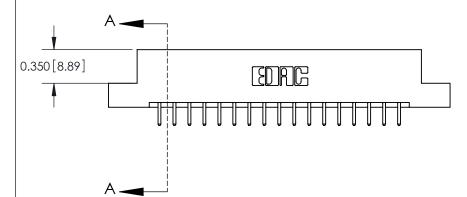
02-.128 (3.25) Dia. Mounting Holes

## **Contact Detail**

520-P.C. Tail .030x.018(0.76x0.46) - Tail LG=.175(4.45)

.156 [3.96] Contact Spacing x .200 [5.08] Row Spacing

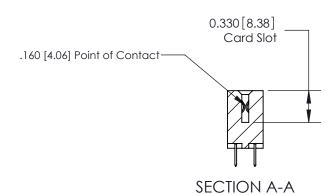




THIS IS A C.A.D. GENERATED DRAWING DO NOT MAKE MANUAL REVISIONS TO MASTER.



ISSUE NUMBER ORIGINAL



**See Accompanying Pages for:** 

**Contact Bend Details** 

837/887 Series High Temp Card Edge Connector Part Number: 887-034-520-202

	EDAC INC
	TORONTO, ONTARIO
	CANADA
YOUR CONNECTION TO	QUALITY & SERVICE

**EDAC INC** TORONTO, ONTARIO CANADA

THESE DRAWINGS AND SPECIFICATIONS ARE THE PROPERTY OF EDAC INC., AND SHALL NOT BE REPRODUCED, OR COPIED OR USED AS THE BASIS FOR THE MANUFACTURE OR SALE OF APPARATUS WITHOUT WRITTEN PERMISSION.

ACAD REFERENCE NO.	837 ENG MASTER		
DRAWN: J.LEE	DATE: OCT. 06/09		
CHECKED:	DATE:		
SCALE: NTS	SHEET 1 OF 2		
DRAWING NUMBER	ISSUE		
837 Assembly	1		



ISSUE NUMBER

ORIGINAL

1



	837/887 Series High Temp Card Edge Connector		ACAD REFERENCE	NO. 837 EN	837 ENG MASTER	
Contact Bend Detail		DRAWN: J.LEE	DATE: OC	DATE: OCT. 06/09		
	Confact bend Defail		CHECKED:	DATE:	DATE:	
EDAC INC THESE DRAWING	THESE DRAWINGS AND SPECIFICATIONS	SCALE: NTS	SHEET	2 <b>OF</b> 2		
	TORONTO, ONTARIO CANADA YOUR CONNECTION TO QUALITY & SERVICE  TORONTO, ONTARIO SHALL NOT BE REPRODUCED, OR COPIED OR USED AS THE BASIS FOR THE MANUFACTURE OR SALE OF APPARATUS WITHOUT WRITTEN PERMISSION.	DRAWING NUMBER		ISSUE		
		MANUFACTURE OR SALE OF APPARATUS	837 Assembly		1	