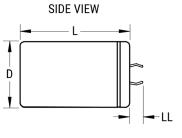


ELG337M400AS5AV

ELG, Aluminum Electrolytic, 330 uF, 20%, 400 VDC, -25/+105°C

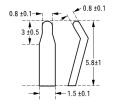


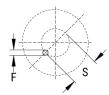




TERMINAL DETAIL

PCB LAYOUT





Click here for the 3D model.

| Dimensions | |
|------------|----------------|
| D | 30mm +1mm |
| L | 45mm +2mm |
| S | 10mm +/-0.5mm |
| LL | 4mm +/-1mm |
| F | 1.5mm +/-0.1mm |

| Packaging Specifications | |
|--------------------------|-----------|
| Packaging | Bulk, Bag |
| Packaging Quantity | 200 |

| General Information | | |
|---------------------|--------------------------------|--|
| Series | ELG | |
| Dielectric | Aluminum Electrolytic | |
| Description | Snap-In, Aluminum Electrolytic | |
| RoHS | Yes | |
| Lead | 2 Pin | |
| AEC-Q200 | No | |

| Specifications | |
|-------------------------|--------------------------|
| Capacitance | 330 uF |
| Capacitance Tolerance | 20% |
| Voltage DC | 400 VDC, 450 VDC (Surge) |
| Temperature Range | -25/+105°C |
| Rated Temperature | 105°C |
| Life | 2000 Hrs |
| Dissipation Factor | 15% 120Hz 20C |
| Resistance | 0.603 mOhms (20kHz) |
| Ripple Current | 1400 mAmps (120Hz) |
| Leakage Current | 2600 uA (5min 20°C) |
| Impedance Ratio at -25C | 4 |

Statements of suitability for certain applications are based on our knowledge of typical operating conditions for such applications, but are not intended to constitute - and we specifically disclaim - any warranty concerning suitability for a specific customer application or use. This Information is intended for use only by customers who have the requisite experience and capability to determine the correct products for their application. Any technical advice inferred from this Information or otherwise provided by us with reference to the use of our products is given gratis, and we assume no obligation or liability for the advice given or results obtained.