

FORM



DOC REF: 7167

REVISION: 2.00

Customer Product Change Notice

	CINCH
1.645.30	a bel group

Page 1 of 1

Part Number:	VBM211-75
Change No:	D17471
Raised By:	M.SALMON
Department:	ENGINEERING
Date:	03/06/2021

Detailed description of the change

Include previous revision and new revision. List all changes from the previous to the new revision clearly. Attach new marked up drawing to accompany this PCN document.

VBM211-75 ISSUE 005 (13TH MAY 2015) UPDATED TO VBM211-75 ISSUE 006 (30TH APR 2021).

VBM211-75 DRAWING UP-ISSUED IN LINE WITH CINCH SUPPLIER PART DOCUMENTATION QUALITY REVIEW AND DIMENSIONAL PART INSPECTION. SEE ANNOTATED ISSUE 006 DRAWING ATTACHED FOR HIGHLIGHTED CHANGES AGAINST THE PREVIOUS ISSUE 005 DRAWING.

ELECTRONICAL CHARACTERISTICS UPDATES

Frequency Range: DC to 1GHz TO DC to 4.0GHz

Centre Contact Resistance: 1.5 Megohms Outer Contact Resistance: 1.0 Megohms

Temperature Range: -55°C to +85°C TO -65°c to +160°c

MATERIAL / PLATING UPDATES

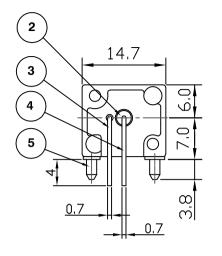
Ground Terminal: Copper / Tin TO Brass / Tin

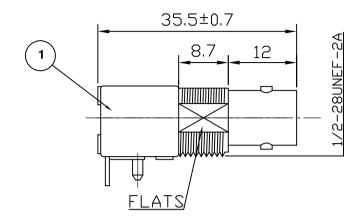
Socket Contact: Phosphor Bronze / Gold TO Brass / Tin

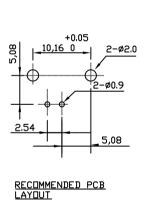
Lock Washer: Brass / Nickel TO Iron / Nickel Hex Nut: Brass / Nickel TO Zinc / Nickel

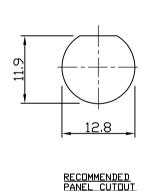
PCN Approved By (Cinch Use Only)	Sign & Print Name	Date
Engineering:		
Product/Business Development:		

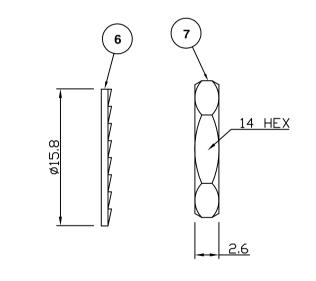
RoHS COMPLIANT











Electrical Characteristics

Nominal Impedance: 75 ohms
Frequency Range: DC to 1GHz
VSWR: 1.3:1 maximum
Insertion Loss: 0.2 dB at 1 GHz

Operating Voltage (rms): 500 V maximum at sea level
Dielectric Withstand Voltage (rms): 1500 V maximum at sea level
Contact Resistance: 3.0 milliohms maximum
Insulation Resistance: 5000 megohms minimum

Mechanical Characteristics

Mating Cycles: 500 cycles minimum
Interface Dimensions: Conform to MIL-C-39012

Environmental Characteristics

Temperature Range: -55 °C to +85 °C

REF.	DESCPIPTION	MATERIAL	PLATING	
1	Body	Zinc Alloy	Nickel	
2	Insulator	POM		
3	Ground Terminal	Copper-Clad Steel	Tin	
4	Socket Contact	Phosphor Bronze	Gold	
5	Mount Post	Brass	Tin >5 Microns	
6	Lock Washer	Brass	Nickel	
7	Hex Nut	Brass	Nickel	

Dimension Update	JC	5	13 May 15
Complete Update	KA	4	17 Mar 08
Plating thickness of mtg post added	MS	3	29 Nov 07
CAD Issue	PDC	2	06 Jun 02
First Issue	СВВ	1	02 Sep 99
DESCRIPTION OF REVISION	APPVD	ISS	DATE



11 Bilton Road, Chelmsford, Essex, CM1 2UP UK. Tel: +44 (0) 1245 359515 Fax: +44 (0) 1245 358938

 SCALE: Not To Scale
 DRAWN BY:
 P Couzens

 DIMENSIONS: mm
 CHECKED BY:
 P Couzens

 TOLERANCES:
 ± 0.2mm unless
 APPROVED BY:
 S Nash

 otherwise stated
 DATE:
 06 Jun 02

| TITLE:

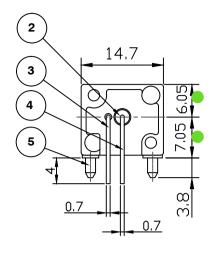
BNC Right Angle PCB Mount
Jack Low Profile 75 Ohm

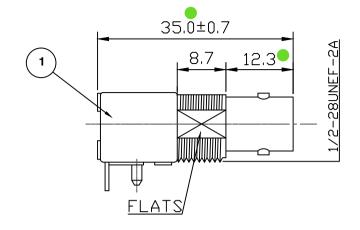
PART NUMBER:

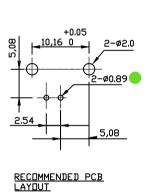
VBM211-75

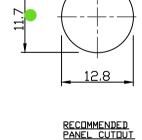
PAGE: 1 of 1

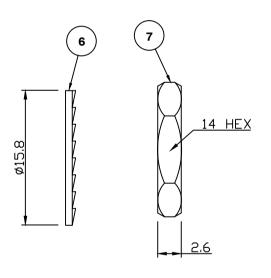
RoHS COMPLIANT











OUPDATED



CINCH CONNECTIVITY SOLUTIONS 11 Bilton Road, Chelmsford.Essex. CM1 2UP, UK. Tel: +44 (0) 1245 359515 Fax: +44 (0) 1245 358938

SCALE: Not To Scale	DRAWN BY:	P Couzens
DIMENSIONS: mm	CHECKED BY:	P Couzens
TOLERANCES: ± 0.2mm unless	APPROVED BY:	S Nash
otherwise stated	DATE:	06 Jun 02

TITLE:

BNC Right Angle PCB Mount Jack Low Profile 75 Ohm

Electrical Characteristics

Nominal Impedance: 75 ohms DC to 4.0 GHz Frequency Range: VSWR: 1.3:1 maximum

0.2 dB at 1 GHz Insertion Loss:

500 V maximum at sea level Operating Voltage (rms): Dielectric Withstand Voltage (rms): 1500 V maximum at sea level

1.5 megohms Centre Contact Resistance: 1.0 megohms Outer Contact Resistance:

5000 megohms minimum Insulation Resistance:

Mechanical Characteristics

500 cycles minimum Mating Cycles: Interface Dimensions: Conform to MIL-C-39012

Environmental Characteristics

-65°C to +160 °C Temperature Range:

REF.	DESCPIPTION	MATERIAL	PLATING
1	Body	Zinc	Nickel
2	Insulator	POM	Natural
3	Ground Terminal	Brass 🛑	Tin
4	Socket Contact	Brass 🛑	Tin
5	Mount Post	Brass	Tin
6	Lock Washer	Iron 🛑	Nickel
7	Hex Nut	Zinc 🛑	Nickel

Dimension/Info Update - ECN D17472	MS	6	30 Apr 21
Dimension Update	JC	5	13 May 15
Complete Update	KA	4	17 Mar 08
Plating thickness of mtg post added	MS	3	29 Nov 07
CAD Issue	PDC	2	06 Jun 02
First Issue	CBB	1	02 Sep 99
DESCRIPTION OF REVISION	APPVD	ISS	DATE

PART NUMBER:

VBM211-75

PAGE: 1 of 1

COPYRIGHT (C) THIS DRAWING MAY NOT BE REPRODUCED IN WHOLE OR IN PART WITHOUT OUR WRITTEN PERMISSION