Mounting Option

Contact Detail

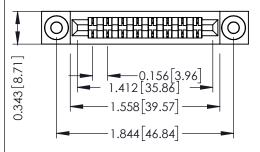
.116 (2.95) I.D. Floating Eyelets

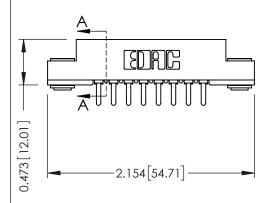
PC Tail .046x.014(1.17x0.36) - Tail LG=.213(5.41) .156 [3.96] Contact Spacing x .200 [5.08] Row Spacing

THIS IS A C.A.D. GENERATED DRAWING DO NOT MAKE MANUAL REVISIONS TO MASTER.



ISSUE NUMBER 1 ORIGINAL

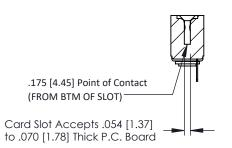




See Accompanying Pages for:

- **Contact Bend Details**
- **Mounting Options**

SECTION A-A



| 307 / 357 Card Edge Connector | | |
|-------------------------------|----------|----------------------|
| Part Number: 357-008-421-103 | | |
| | FDAC INC | THESE DRAWINGS AND S |

TORONTO, ONTARIO CANADA YOUR CONNECTION TO QUALITY & SERVICE

SPECIFICATIONS ARE THE PROPERTY OF EDAC INC., AND SHALL NOT BE REPRODUCED, OR COPIED OR USED AS THE BASIS FOR THE MANUFACTURE OR SALE OF APPARATUS WITHOUT WRITTEN PERMISSION.

| ACAD REFERENCE NO. | 307 ENG MASTER | |
|--------------------|------------------|--|
| DRAWN: J.LEE | DATE: AUG. 11/09 | |
| CHECKED: | DATE: | |
| SCALE: NTS | SHEET 1 OF 3 | |
| DRAWING NUMBER | ISSUE | |
| 307 Assembly | 1 | |



