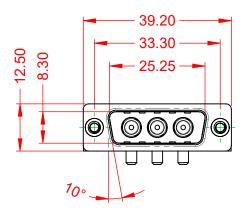
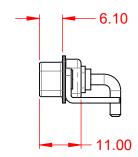
| TOLERANCE<br>UNLESS OTHERWISE<br>SPECIFIED |       |  |  |
|--|-------|--|--|
| .X   | ±0.25 |  |  |
| .XX  | ±0.13 |  |  |
| .XXX                                       | ±0.05 |  |  |

THIS IS A C.A.D. GENERATED DRAWING DO NOT MAKE MANUAL REVISIONS TO MASTER.



ISSUE NUMBER ORIGINAL





NOTES:

MATERIAL:

**HOUSING:** THERMOPLASTIC POLYESTER, UL94V-0

SHELL: STEEL, NICKEL PLATED

CONTACT: COPPER ALLOY, 30µ" GOLD PLATED

**OPERATING TEMPERATURE:** -55°C ~ 125°C

20A (CURRENT) POWER/CO-AX CONTACT RATING:

(IF PRESENT)

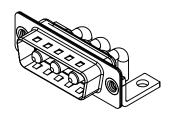
SIGNAL CONTACT CURRENT RATING: 5A PER CONTACT

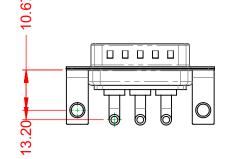
SIGNAL CONTACT RESISTANCE:  $10m\Omega$  MAX.

**INSULATOR RESISTANCE:** 5000MΩ min.

**DIELECTRIC** 

WITHSTANDING VOLTAGE: 1000V AC rms





## **COMBINATION D-SUB**



EDAC INC TORONTO, ONTARIO CANADA

THESE DRAWINGS AND SPECIFICATIONS ARE THE PROPERTY OF EDAC INC..AND SHALL NOT BE REPRODUCED, OR COPIED OR USED AS THE BASIS FOR THE MANUFACTURE OR SALE OF APPARATUS WITHOUT WRITTEN PERMISSION.

|   | SW REFERENCE NO.: 629 COMBO ASSEMBLY |                    |  |  |  |  |
|---|--------------------------------------|--------------------|--|--|--|--|
|   | DRAWN: C.B                           | DATE: JAN. 01/2019 |  |  |  |  |
|   | CHECKED:                             | DATE:              |  |  |  |  |
|   | SCALE: (IN C.A.D. 1:1)               | SHEET 1 OF 2       |  |  |  |  |
| ĺ | DD 414/11/0 411/14DED 000 014/0      | 640.0N4            |  |  |  |  |

DRAWING NUMBER: 629-3W3-640-2N4 ISSUE PART NUMBER: 629-3W3-640-2N4

THIS SERIES FULLY CONFORMS TO THE EUROPEAN UNION DIRECTIVES 2011/65/EU FOR RoHS COMPLIANCY.

TOLERANCE UNLESS OTHERWISE SPECIFIED

.X ±0.25 .XX ±0.13 .XXX ±0.05

THIS IS A C.A.D. GENERATED DRAWING DO NOT MAKE MANUAL REVISIONS TO MASTER.



ISSUE NUMBER (1) ORIGINAL

00 2W2

00000

3W3

2WK2

000

3WK3

0(.0. 5W1

0...0

...o... 11W1

7W2

000 .....0 13W3

9W4

0:::::::0

..... 21W1

17W2

000000:::

00000

17W5

00000000 8W8

00000 5W5

> 0(00:::::0 25W3

13W6

O ::::::::::::: 27W2

0000000

21W4

00000000 24W7

0.00::::::0 36W4





47W1

**COMBINATION D-SUB** 

YOUR CONNECTION TO QUALITY & SERVICE

EDAC INC TORONTO, ONTARIO CANADA

THESE DRAWINGS AND SPECIFICATIONS ARE THE PROPERTY OF EDAC INC..AND SHALL NOT BE REPRODUCED,OR COPIED OR USED AS THE BASIS FOR THE MANUFACTURE OR SALE OF APPARATUS WITHOUT WRITTEN PERMISSION.

| SW REFERENCE NO.:               | 629 C | 629 COMBO ASSEMBLY |      |       |    |  |
|---------------------------------|-------|--------------------|------|-------|----|--|
| DRAWN: C.B                      |       | DATE:              | JAN. | 01/20 | 19 |  |
| CHECKED:                        |       | DATE:              |      |       |    |  |
| SCALE: N.T.S                    |       | SHEET              | 2    | OF    | 2  |  |
| DRAWING NUMBER: 629-3W3-640-2N4 |       | ISSU               | E    |       |    |  |

DRAWING NUMBER: 629-3W3-64U-2N4 PART NUMBER: 629-3W3-640-2N4