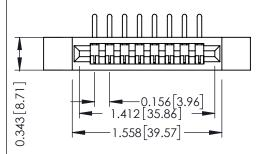
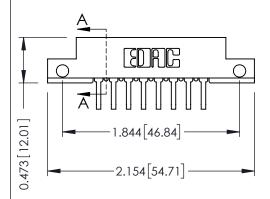
**Mounting Option Contact Detail** 

.128 (3.25) Dia. Side Mounting Holes 90 Degree Bend (Code 522 and 540 Contacts) .156 [3.96] Contact Spacing x .200 [5.08] Row Spacing





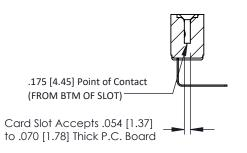
## **See Accompanying Pages for:**

- **Contact Bend Details**
- **Mounting Options**

## SECTION A-A

307 ENG MASTER DATE: AUG. 11/09

SHEET 1 OF 3



307 / 357 Card Edge Connector Part Number: 357-008-558-112		ACAD REFERENCE NO.	
		DRAWN: J.LEE	D
		CHECKED:	D
COOO EDAC INC	NC THESE DRAWINGS AND SPECIFICATIONS ARE THE PROPERTY OF EDAC INCAND	SCALE: NTS	S
TORONTO, OI	NTARIO SHALL NOT BE REPRODUCED, OR COPIED	DRAWING NUMBER	
YOUR CONNECTION TO QUALITY & S	MANUFACTURE OR SALE OF APPARATUS	307 Assembly	



