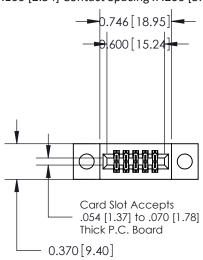
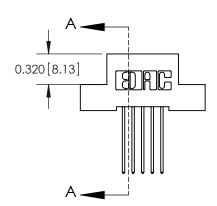
Mounting Option

04-.156 (3.96) Dia. Mounting Holes

Contact Detail

542-Wire Wrap .025 Sq.(0.64 Sq.) - Tail LG=.655(16.64) .100 [2.54] Contact Spacing x .200 [5.08] Row Spacing





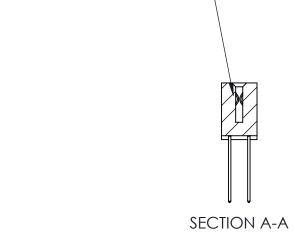
See Accompanying Pages for:

- **Contact Bend Details**
- **Mounting Options**



1

.240 [6.10] Point of Contact-



842/892 Series High Temp Card Edge Connector
Part Number: 892-010-542-204



DRAWN: J.LEE	DATE: OCT. 06/09		
CHECKED:	DATE:		
SCALE: NTS	SHEET 1 OF 3		
DRAWING NUMBER	ISSUE		

ACAD REFERENCE NO. 842 ENG MASTER

842 Assembly

THIS IS A C.A.D. GENERATED DRAWING DO NOT MAKE MANUAL REVISIONS TO MASTER

ORIGINAL (1)



842/892 Series High Temp Card Edge Connector Contact Bend Detail		ACAD REFERENCE NO. 842 ENG MASTER			
		DRAWN:	J.LEE	DATE: OC	T. 06/09
		CHECKE):	DATE:	
EDAC INC	ARE THE PROPERTY OF EDAG ING AND		NTS	SHEET :	2 OF 3
TORONTO, ONTARIO	ONIO, ONIARIO SHALL NOT BE REPRODUCED,OR COPIED	DRAWING	NUMBER		ISSUE
	MANUFACTURE OR SALE OF APPARATUS		42 Assembly		1

THIS IS A C.A.D. GENERATED DRAWING
DO NOT MAKE MANUAL REVISIONS TO MASTER



ISSUE NUMBER

ORIGINAL

1



842/892 Series High Temp Card Edge Con Mounting Options	DRAWN: J.LEE			
EDAC INC THESE DRAWINGS AND SPI		SHEET 3	3 OF 3	
	ED, OR COPIED DRAWING NUMBER		ISSUE	
YOUR CONNECTION TO QUALITY & SERVICE WITHOUT WRITTEN PERMISS			1	