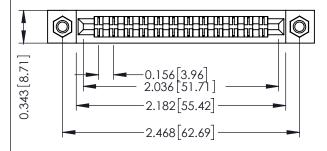
Mounting Option
M3-0.5 Metric Threaded Inserts

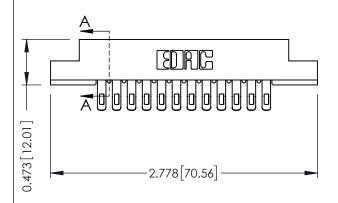
**Contact Detail** 

Extender Board Bend (Code 400 Contacts)
.156 [3.96] Contact Spacing x .200 [5.08] Row Spacing

THIS IS A C.A.D. GENERATED DRAWING DO NOT MAKE MANUAL REVISIONS TO MAS

ORIGINAL





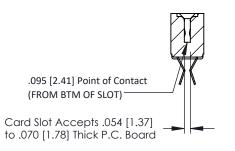
## **See Accompanying Pages for:**

- Contact Bend Details
- Mounting Options

SECTION A-A

307 ENG MASTER
DATE: AUG. 11/09

SHEET 1 OF 3



J.LEE

307 Assembly

NTS

307 / 357 Card Edge Connector Part Number: 307-024-455-207		, (
		)
EDAC INC	THESE DRAWINGS AND SPECIFICATIONS S	ì
TORONTO, ONTARK	SHALL NOT BE REPRODUCED, OR COPIED OR USED AS THE BASIS FOR THE	)
YOUR CONNECTION TO QUALITY & SERVICE	MANUFACTURE OR SALE OF APPARATUS E WITHOUT WRITTEN PERMISSION.	



