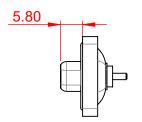


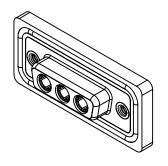
| TOLERANCE<br>UNLESS OTHERWISE<br>SPECIFIED |       |  |  |  |
|--|-------|--|--|--|
| .X   | ±0.25 |  |  |  |
| .XX  | ±0.13 |  |  |  |
| XXX  | +0.05 |  |  |  |

THIS IS A C.A.D. GENERATED DRAWING DO NOT MAKE MANUAL REVISIONS TO MASTER.



ISSUE NUMBER ORIGINAL







MATERIAL:

HOUSING: THERMOPLASTIC POLYESTER, UL94V-0

SHELL: STEEL, NICKEL PLATED

CONTACT: COPPER ALLOY, 5µ GOLD PLATING

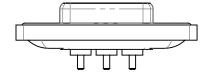
OPERATING TEMPERATURE: -55°C ~ 125°C

SIGNAL CONTACT CURRENT RATING: 5A PER CONTACT

SIGNAL CONTACT RESISTANCE: 10mΩ MAX. INSULATOR RESISTANCE: 5000MΩ min.

**DIELECTRIC** 

WITHSTANDING VOLTAGE: 1000V AC rms



## **COMBINATION D-SUB**



EDAC INC TORONTO, ONTARIO CANADA

THESE DRAWINGS AND SPECIFICATIONS ARE THE PROPERTY OF EDAC INC..AND SHALL NOT BE REPRODUCED,OR COPIED OR USED AS THE BASIS FOR THE MANUFACTURE OR SALE OF APPARATUS WITHOUT WRITTEN PERMISSION.

|          | SW REFERENCE NO.: 628 C                      | COMBO ASSEMBLY     |  |  |  |  |  |
|----------|--|--------------------|--|--|--|--|--|
|          | DRAWN: C.B                                   | DATE: JAN. 01/2019 |  |  |  |  |  |
| CHECKED: |  | DATE:              |  |  |  |  |  |
|          | SCALE: (IN C.A.D. 1:1)                       | SHEET 1 OF 4       |  |  |  |  |  |
|          | DD 114/11/0 11/11/DDD 000/11/0/11/0 404 41/0 |                    |  |  |  |  |  |

628W3W3-124-1N2 DRAWING NUMBER: ISSUE PART NUMBER: 628W3W3-124-1N2



THIS SERIES FULLY CONFORMS TO THE EUROPEAN UNION DIRECTIVES 2011/65/EU FOR RoHS COMPLIANCY. TOLERANCE UNLESS OTHERWISE SPECIFIED

.X ±0.25 .XX ±0.13 .XXX ±0.05

THIS IS A C.A.D. GENERATED DRAWING DO NOT MAKE MANUAL REVISIONS TO MASTER.



ORIGINAL (1)

2W2

○ **(**) ○ ○

ೕ

5W1

0000 3W3 3WK3

0...0 o

11W1

○ ○ ○ ○ ○ ○ ○ ○ ○

9W4

000000

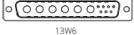
13W3

00.....0



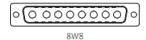
17W2

21W1



0000000

17W5




25W3




21W4









43W2

47W1

## **COMBINATION D-SUB**

EDAC INC
TORONTO, ONTARIO
CANADA
YOUR CONNECTION TO QUALITY & SERVICE

THESE DRAWINGS AND SPECIFICATIONS
ARE THE PROPERTY OF EDAC INC., AND
SHALL NOT BE REPRODUCED, OR COPIED
OR USED AS THE BASIS FOR THE
MANUFACTURE OR SALE OF APPARATUS
WITHOUT WRITTEN PERMISSION.

|   | SW REFERENCE NO.: 628 COMBO ASSEMBLY |                    |  |  |  |
|---|--------------------------------------|--------------------|--|--|--|
|   | DRAWN: C.B                           | DATE: JAN. 01/2019 |  |  |  |
|   | CHECKED:                             | DATE:              |  |  |  |
|   | SCALE: N.T.S                         | SHEET 2 OF 6       |  |  |  |
| ) | DRAWING NUMBER: 628W3                | 3W3-124-1N2 ISSUE  |  |  |  |

628W3W3-124-1N2

PART NUMBER:



TOLERANCE UNLESS OTHERWISE SPECIFIED .X ±0.25 .XX ±0.13

.XXX ±0.05

THIS IS A C.A.D. GENERATED DRAWING DO NOT MAKE MANUAL REVISIONS TO MASTER.



ISSUE NUMBER ORIGINAL

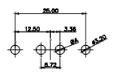
2W2 / 2WK2

3W3 / 3WK3

5W1 Male/Female

7W2 Male/Female

24W7 Male/Female



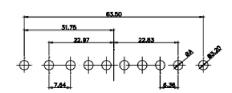


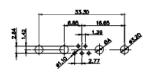




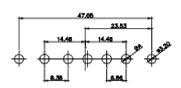
5W5 Male

8W8 Male

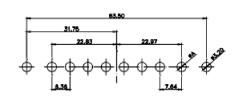




5W5 Female



8W8 Female

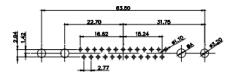


11W1 Male/Female



27W2 Male/Female

21W4 Male/Female



CURRENT RATING / ØA

10A / 2.2 20A / 3.3 30A / 3.7 40A / 4.2 17W2 Male/Female



21W1 Male/Female



**COMBINATION D-SUB** 



EDAC INC TORONTO, ONTARIO CANADA

THESE DRAWINGS AND SPECIFICATIONS ARE THE PROPERTY OF EDAC INC.,AND SHALL NOT BE REPRODUCED,OR COPIED OR USED AS THE BASIS FOR THE MANUFACTURE OR SALE OF APPARATUS WITHOUT WRITTEN PERMISSION.

|                         | SW REFERENCE NO.: 628 COMBO ASSEMBLY |          |       |      |       |    |  |
|-------------------------|--------------------------------------|----------|-------|------|-------|----|--|
|                         | DRAWN: C.B                           |          | DATE: | JAN. | 01/20 | 19 |  |
|                         | CHECKED:                             |          | DATE: |      |       |    |  |
|                         | SCALE: N.T.S                         |          | SHEET | 3    | OF    | 4  |  |
| DRAWING NUMBER: 628W3W3 |                                      | R-124-1N | 2     | ĺ    | ISSUE |    |  |

PART NUMBER: 628W3W3-124-1N2

THIS SERIES FULLY CONFORMS TO THE EUROPEAN UNION DIRECTIVES 2011/65/EU FOR RoHS COMPLIANCY.

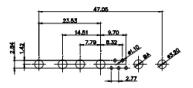


THIS IS A C.A.D. GENERATED DRAWING DO NOT MAKE MANUAL REVISIONS TO MASTER.

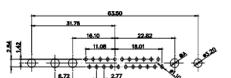


ISSUE NUMBER ORIGINAL

9W4 Male



25W3 Male



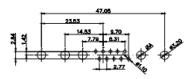
9W4 Female



25W3 Female



13W3 Male



36W4 Male



13W3 Female



36W4 Female



13W6 Male



43W2 Male



13W6 Female



43W2 Female



17W5 Male



47W1 Male



17W5 Female



47W1 Female



## **COMBINATION D-SUB**



EDAC INC TORONTO, ONTARIO CANADA

THESE DRAWINGS AND SPECIFICATIONS ARE THE PROPERTY OF EDAC INC.,AND SHALL NOT BE REPRODUCED,OR COPIED OR USED AS THE BASIS FOR THE MANUFACTURE OR SALE OF APPARATUS WITHOUT WRITTEN PERMISSION.

| SW REFERENCE NO.: 628 COMBO ASSEMBLY |  |       |      |       |    |  |
|--------------------------------------|--|-------|------|-------|----|--|
| DRAWN: C.B                           |  | DATE: | JAN. | 01/20 | 19 |  |
| CHECKED:                             |  | DATE: |      |       |    |  |
| SCALE: N.T.S                         |  | SHEET | 4    | OF    | 4  |  |
|                                      |  |       |      |       |    |  |

628W3W3-124-1N2 DRAWING NUMBER: ISSUE PART NUMBER: 628W3W3-124-1N2

THIS SERIES FULLY CONFORMS TO THE EUROPEAN UNION DIRECTIVES 2011/65/EU FOR RoHS COMPLIANCY.