Mounting Option

08-#4-40 Unified Threaded Inserts

Contact Detail

540-Wire Wrap .025 Sq.(0.64 Sq.) - Tail LG=.560(14.22) .100 [2.54] Contact Spacing x .300 [7.62] Row Spacing

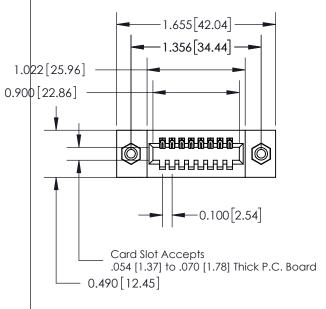
THIS IS A C.A.D. GENERATED DRAWING

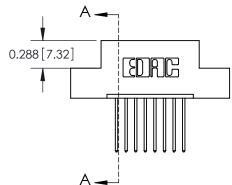
TER.

ISSUE NUMBE


ORIGINAL

0.600[15.24]





See Accompanying Page for: Mounting Options



325 Card Edge Connector Part Number: 325-008-540-108		ACAD REFERENCE NO. 325 ENG MASTER				
		DRAWN:	J.LEE	DATE: O	CT. 06/09	
		CHECKED	:	DATE:		
CANADA CANADA	THESE DRAWINGS AND SPECIFICATIONS ARE THE PROPERTY OF EDAC INC.,AND SHALL NOT BE REPRODUCED,OR COPIED OR USED AS THE BASIS FOR THE MANUFACTURE OR SALE OF APPARATUS WITHOUT WRITTEN PERMISSION.	SCALE:	NTS	SHEET	1 OF 2	
		DRAWING	NUMBER		ISSUE	
		3:	25 Assembly		1	

THIS IS A C.A.D. GENERATED DRAWING
DO NOT MAKE MANUAL REVISIONS TO MASTER.



SSUE NUMBER

DRIGINAL

1



325 Card Edge Connector			ACAD REFERENCE NO. 325 ENG MASTER				
Mounting Options		DRAWN:	J.LEE	DATE: O	CT. 06/09		
	Mounting Options		CHECKED:		DATE:		
	EDAC INC TORONTO, ONTARIO	THESE DRAWINGS AND SPECIFICATIONS ARE THE PROPERTY OF EDAC INC.,AND SHALL NOT BE REPRODUCED,OR COPIED OR USED AS THE BASIS FOR THE	SCALE:	NTS	SHEET 2	2 OF 2	
			DRAWING	NUMBER		ISSUE	
YOUR	YOUR CONNECTION TO QUAL	CANADA	MANUFACTURE OR SALE OF APPARATUS	3	25 Assembly		1