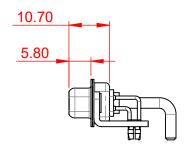


| TOLERANCE<br>UNLESS OTHERWISE<br>SPECIFIED |       |  |  |  |  |
|--|-------|--|--|--|--|
| X.   | ±0.25 |  |  |  |  |
| .XX  | ±0.13 |  |  |  |  |
| .XXX                                       | ±0.05 |  |  |  |  |

THIS IS A C.A.D. GENERATED DRAWING DO NOT MAKE MANUAL REVISIONS TO MASTER.



ISSUE NUMBER ORIGINAL



NOTES:

MATERIAL:

**HOUSING:** THERMOPLASTIC POLYESTER, UL94V-0

SHELL: STEEL, NICKEL PLATED

CONTACT: COPPER ALLOY, 30µ GOLD PLATED

**OPERATING TEMPERATURE:** -55°C ~ 125°C

POWER/CO-AX CONTACT RATING: 20A (CURRENT)

(IF PRESENT)

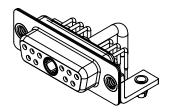
SIGNAL CONTACT CURRENT RATING: 5A PER CONTACT

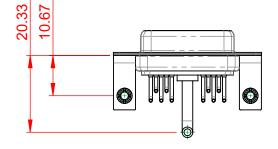
SIGNAL CONTACT RESISTANCE:  $10m\Omega$  MAX.

**INSULATOR RESISTANCE:** 5000MΩ min.

**DIELECTRIC** 

WITHSTANDING VOLTAGE: 1000V AC rms





## **COMBINATION D-SUB**



EDAC INC TORONTO, ONTARIO CANADA

THESE DRAWINGS AND SPECIFICATIONS ARE THE PROPERTY OF EDAC INC..AND SHALL NOT BE REPRODUCED, OR COPIED OR USED AS THE BASIS FOR THE MANUFACTURE OR SALE OF APPARATUS WITHOUT WRITTEN PERMISSION.

|   | SW REFERENCE NO.: 630 C         | COMBO ASSEMBLY     |  |  |  |  |
|---|---------------------------------|--------------------|--|--|--|--|
|   | DRAWN: C.B                      | DATE: JAN. 01/2019 |  |  |  |  |
|   | CHECKED:                        | DATE:              |  |  |  |  |
|   | SCALE: (IN C.A.D. 1:1)          | SHEET 1 OF 2       |  |  |  |  |
| ĺ | DDAWING NUMBER: 620 11W1660 2ND |                    |  |  |  |  |

DRAWING NUMBER: 630-11W1650-2NB ISSUE PART NUMBER: 630-11W1650-2NB



TOLERANCE UNLESS OTHERWISE SPECIFIED

.X ±0.25 .XX ±0.13 .XXX ±0.05

THIS IS A C.A.D. GENERATED DRAWING DO NOT MAKE MANUAL REVISIONS TO MASTER.



ISSUE NUMBER (1) **ORIGINAL** 

00 2W2





5W1

00000 3W3







11W1

00000 5W5





13W3





000000:::



17W5





13W6



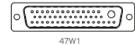
00\*\*\*\*\*\*\*00

21W4









## **COMBINATION D-SUB**



EDAC INC TORONTO, ONTARIO CANADA

THESE DRAWINGS AND SPECIFICATIONS ARE THE PROPERTY OF EDAC INC..AND SHALL NOT BE REPRODUCED, OR COPIED OR USED AS THE BASIS FOR THE MANUFACTURE OR SALE OF APPARATUS WITHOUT WRITTEN PERMISSION.

|   | DRAWN: C.B      |                 | DATE: | JAN.  | 01/20 | 19 |
|---|-----------------|-----------------|-------|-------|-------|----|
|   | CHECKED:        |                 | DATE: |       |       |    |
|   | SCALE: N.T.S    |                 | SHEET | 2     | OF    | 2  |
| ) | DRAWING NUMBER: | 630-11W1650-2NB |       | ISSUE |       |    |

630-11W1650-2NB

630 COMBO ASSEMBLY

SW REFERENCE NO .:

PART NUMBER: