



SQUBA 3.6 INTERCONNECT

Wire-To-Wire **CONNECTOR SYSTEMS**





Squba Connectors Web Page

TEMPLATE FILENAME: 1703070003 REV A



REVISION:	ECM INFORMATION:	TITLE:					SHEET No.
	EC No: 732935			PRODUCT SPEC			1 of 15
<u> </u>	DATE: 2022/12/22		SQL	JBA 3.6 INTERCO	NNECT SYSTE	M	10113
DOCUMENT NUMBER:		DOC TYPE:	DOC PART:	CREATED / REVISED BY:	CHECKED BY:	APPRO	VED BY:
2077760000-PS		PS	000	VENKAS5	VENKAS5	MRAMA	KRISHNA



Receptacle Weather Cap	Plug Weather Cap
Series: <u>220424</u>	Series: <u>220423</u>

Squba Connectors Web Page



REVISION:	ECM INFORMATION:	TITLE:					SHEET No.		
	EC No: 732935			PRODUCT SPEC			2 of 15		
	DATE: 2022/12/22		SQL	SQUBA 3.6 INTERCONNECT SYSTEM					
DOCUMENT NUMBER:		DOC TYPE:	DOC PART:	CREATED / REVISED BY:	CHECKED BY:	APPRO	VED BY:		
2077760000-PS		PS	000	VENKAS5	VENKAS5	MRAMA	KRISHNA		

Table of Contents

<u>ITEM</u>	<u>S</u>		<u>PAGE</u>
1.0	SCOPE		4
2.0	PRODUCT 2.1 2.2 2.3 2.4	DESCRIPTION	4 4 4
3.0	APPLICAB 3.1 3.2	LE DOCUMENTS AND SPECIFICATIONMOLEX DOCUMENTSINDUSTRY DOCUMENTS	5
4.0	4.1 4.2 4.3 4.4 4.5 4.6	AL PERFORMANCE RATINGS VOLTAGE CURRENT AND APPLICABLE WIRES (MAXIMUM AMPERES) VOLTAGE DROP AT RATED CURRENT TEMPERATURE DURABILITY GLOW WIRE SERIES	5 5 7 7 8
5.0	QUALIFICA	ATION	8
6.0	PERFORM 6.1 6.2 6.3	IANCEELECTRICAL PERFORMANCE	9
7.0	TEST SEQ	UENCE GROUPS1	2
8.0	PACKAGIN	NG 1	4
9.0	CABLE TIE	AND / OR TWIST TIE LOCATION1	4
10.0	POLARIZA	TION AND KEYING OPTIONS1	5

Squba Connectors Web Page

TEMPLATE FILENAME: 1703070003 REV A



E	EC No: 732935 DATE: 2022/12/22	DOC	SQL	PRODUCT SPECIBLE SPECIFICATION OF THE PRODUCT		3 of 15
2077760000-PS		TYPE:	PART: 000	VENKAS5	VENKAS5	 KRISHNA



1.0 SCOPE

This Product Specification covers the performance requirements for the Squba 3.6 Sealed Wire-To-Wire, 3.6 mm pitch single row connector series which uses copper terminals with tin plated contact interface terminated with 16 to 20 AWG wire using Molex crimp technology. The mated system meets IP68 requirements.

2.0 PRODUCT DESCRIPTION

2.1 DESCRIPTION, SERIES NUMBER, AND LINKS

DESCRIPTION	SERIES NUMBER
Squba 3.6, Receptacle Crimp Terminal	<u>207777</u>
Squba 3.6, Plug Crimp Terminal	<u>207776</u>
Squba 3.6, Receptacle assembly	<u>207782</u>
Squba 3.6, Plug assembly	<u>207778</u>
Squba Plug Weather Cap	220423
Squba Receptacle Weather Cap	220424

2.2 DIMENSIONS, MATERIALS, PLATINGS

Dimensions & Plating: See individual sales drawings.

Plug Crimp Terminal Sales Drawing	2077760000-SD
Receptacle Crimp Terminal Sales Drawing	2077770000-SD
Plug Assembly Sales Drawing	2077780000-SD
Receptacle Assembly Sales Drawing	2077820000-SD
Plug Weather Cap Sales Drawing	2077780000-SD
Receptacle weather Cap Sales Drawing	

2.3 ENVIRONMENTAL CONFORMANCE

To find product compliance information:

- a. Go to molex.com
- b. Enter the part number in the search field.
- c. At the bottom of the page go to "Environmental" to see compliance status.

2.4 SAFETY AGENCY LISTINGS

UL File: E29179

Squba Connectors Web Page



REVISION:	ECM INFORMATION:	TITLE:					SHEET No.
	EC No: 732935			PRODUCT SPE	ECIFICATION		A -4 A E
=	DATE: 2022/12/22		SQL	JBA 3.6 INTERC	ONNECT SYSTE	M	4 of 15
1							

DOCUMENT NUMBER:	TYPE:	PART:	CREATED / REVISED BY:	CHECKED BY:	APPROVED BY:
2077760000-PS	PS	000	VENKAS5	VENKAS5	MRAMAKRISHNA
TEMPLATE FILENAME: 1703070003 REV A					



3.0 APPLICABLE DOCUMENTS AND SPECIFICATION

3.1 MOLEX DOCUMENTS

Squba 3.6 Interconnect System Test summary 2077760000-TS-000

Squba 3.6 Interconnect System Application summary 2077760000-AS-000

Molex Quality Crimping Handbook Order No. 63800-0029

Molex Moisture Technical Advisory AS-45499-001

Molex Package Handling Specification 454990100-PK

ATS – Application Tooling Specification*

*Application Tooling Specification for terminals is not provided in this document. ATS for terminals can be available from respective terminal part number page in Molex.com

3.2 INDUSTRY DOCUMENTS

EIA-364-1000 IEC-60529

4.0 ELECTRICAL PERFORMANCE RATINGS

4.1 VOLTAGE

600 Volts AC/DC

4.2 CURRENT AND APPLICABLE WIRES (MAXIMUM AMPERES)

Note: Ratings shown represent *MAXIMUM* current carrying capacity of a fully loaded connector with all circuits powered in air. Ratings are based on a 30°C maximum temperature rise limit over ambient (room temperature). Current is application dependent and below charts are intended as a guideline. Appropriate de-rating is required depending on factors such as higher ambient temperature, gross heating from adjacent modules or components and other factors that influence connector performance.

Wire	Insulation			
AWG	Diameter, mm	2	3	4
16	1.90 to 2.40	14.0 A	13.2 A*	12.5 A
18	1.46 to 2.10	11.5 A*	10.3 A*	9.2 A*
20	1.46 to 2.10	9.0 A	7.5 A*	6.0 A

^{*}Interpolated Values

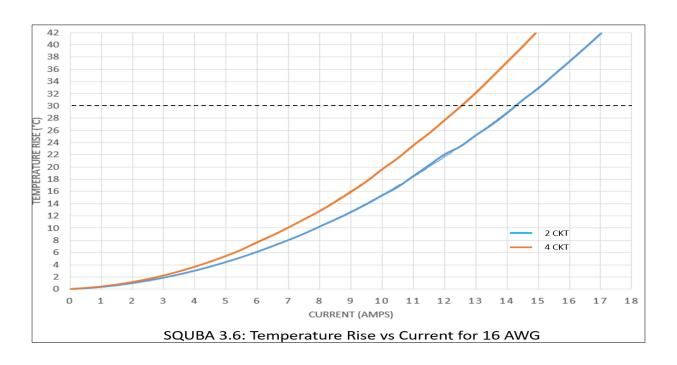
Squba Connectors Web Page

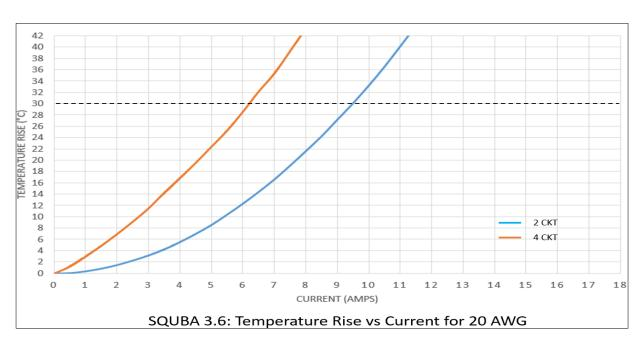
TABLE OF CONTENTS



							EL-Franchis
REVISION:	ECM INFORMATION:	TITLE:					SHEET No.
F	EC No: 732935		001	PRODUCT SPE		_	5 of 15
-	DATE: 2022/12/22		SQU	JBA 3.6 INTERCO	NNECT SYSTEM	A	
DOCUMEN	IT NUMBER:	DOC	DOC	CREATED / REVISED BY	: CHECKED BY:	APPRO	VED BY:

2077760000-PS PS 000 VENKAS5 VENKAS5 MRAMAKRISHNA





Squba Connectors Web Page

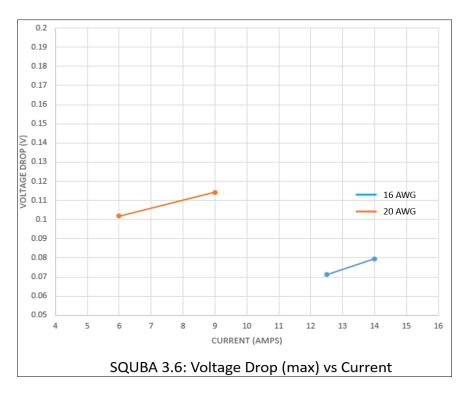


REVISION: ECM INFORMATION: TITLE	<u>::</u>				SHEET No.
E EC No: 732935 DATE: 2022/12/22	SQL	PRODUCT SPEC JBA 3.6 INTERCO		M	6 of 15
DOCUMENT NUMBER: DOC TYPE	DOC PART:	CREATED / REVISED BY:	CHECKED BY:	APPRO	VED BY:
2077760000-PS PS	000	VENKAS5	VENKAS5	MRAMA	KRISHNA

molex

PRODUCT SPECIFICATION

4.3 VOLTAGE DROP AT RATED CURRENT



4.4 TEMPERATURE

TEMPLATE FILENAME: 1703070003 REV A

Operating Temperature Range (includes T-Rise from applied current): - 40°C to + 105°C Non-Operating Range: -40°C to + 105°C

Field Temperature and Field Life: 60°C for 10 years (based EIA-364-1000, table 8)

Note: Temperature life test duration (section 6.3. item 1) assumes that the contact spends its entire life at the rated field maximum temperature (based on EIA-364-1000, table 8).

Squba Connectors Web Page



E	EC No: 732935 DATE: 2022/12/22 IT NUMBER:	DOC	SQL	PRODUCT SPECIFICATION OF THE PRODUCT SPECIFIC		1	7 of 15
2077760000-PS		TYPE:	PART: 000	VENKAS5	VENKAS5		KRISHNA



4.5 DURABILITY

Plating Type	Number of Cycles
Tin Plated	25

As tested in accordance with EIA-364-1000 test method (see sec 6.2.4 of this specification). Durability per EIA-364-09

4.6 GLOW WIRE SERIES

The following series are glow capable: 207778, 207782. Representative samples were tested and found compliant with EN 60695-2-11-2001 / IEC 60695-2-11-2000 Glow Wire Test Methods for End-Products. These were additionally investigated for compliance with EN 60335-1 / IEC 60335-1 750C / 2 sec with no flaming.

5.0 QUALIFICATION

TEMPLATE FILENAME: 1703070003 REV A

Laboratory condition, sample selection and test sequences are in accordance with EIA-364-1000.

Squba Connectors Web Page



DOCUMENT NUMBER: 2077760000-PS		DOC TYPE: PS	DOC PART: 000	CREATED / REVISED BY: VENKAS5	CHECKED BY: VENKAS5		I VED BY: KRISHNA
E	EC No: 732935 DATE: 2022/12/22		PRODUCT SPECIFICATION SQUBA 3.6 INTERCONNECT SYSTEM				8 of 15
REVISION:	ECM INFORMATION:	TITLE:					SHEET No.



6.0 **PERFORMANCE**

6.1 **ELECTRICAL PERFORMANCE**

ITEM	DESCRIPTION	TEST CONDITION	REQUIREMENT
6.1.1	Contact Resistance (Low Level)	Mate connectors: apply a maximum voltage of 20 mV and a current of100 mA. EIA-364-23	10 milliohms MAXIMUM [initial]
6.1.2	Insulation Resistance	Unmate & unmount connectors: apply a voltage of 500 VDC between adjacent terminals and between terminals to ground. EIA-364-21	1000 Megohms MINIMUM
6.1.3	Dielectric Withstanding Voltage	Mate connectors: apply a voltage of 2200 VAC for 1 minute between adjacent terminals and between terminals to ground. EIA-364-20	No breakdown; current leakage < 5 mA
6.1.4	Temperature Rise (Current Profiling)	Mate connectors: measure the temperature rise at the rated current. EIA-364-70, Method 2	Temperature rise: +30°C MAXIMUM [Over ambient] See table under section 4.2
6.1.5	Temperature Rise (via Current Cycling)	Mate connectors: measure the temperature rise at the rated current after: 96 hours (steady state) 240 hours (45 minutes ON and 15 minutes OFF per hour) 96 hours (steady state) Steady state per EIA-364-70, Method 2. Current cycling per EIA-364-55, Test Condition A, Test Method 4	Temperature rise: +30°C MAXIMUM [Over ambient]
6.1.6	Contact Resistance @ rated current	Mate Connectors: Apply a maximum voltage of 20mV at rated current. Wire resistance shall be removed from the measured value	10 milliohms Max (Initial)
6.1.7	Contact Resistance of wire termination	Terminate the applicable wire to the and measure wire using a voltage of 20mV and a current of 100mA	10 milliohms Max (Initial)

Squba Connectors Web Page



REVISION	ECM INFORMATION:	TITLE:					SHEET No.
	EC No: 732935			PRODUCT SPEC	CIFICATION		9 of 15
=	DATE: 2022/12/22		SQL	JBA 3.6 INTERCO	NNECT SYSTE	M	90113
DOCUME	NT NUMBER:	DOC TYPE:	DOC PART:	CREATED / REVISED BY:	CHECKED BY:	APPRO	VED BY:
20	77760000-PS	PS	000	VENKAS5	VENKAS5	MRAMA	KRISHNA
TEMPLATE FIL	ENAME: 1703070003 REV A						

6.2 **MECHANICAL PERFORMANCE**

ITEM	DESCRIPTION	TEST CONDITION	REQUIREMENT
6.2.1	Connector Mate and Unmate Forces	Mate and unmate connector (male to female) at a rate of 25 ± 6 mm (1 ± ¼ inch) per minute.	50 N (11.24 lbf) Maximum mate force & 10 N (2.25 lbf) MINIMUM unmate force
6.2.2	Terminal Retention Force (in Housing)	Axial pullout force on the terminal in the housing at a rate of 25 ± 6 mm $(1 \pm \frac{1}{4})$ inch per minute.	40 N (8.99 lbf) MINIMUM retention force
6.2.3	Terminal Insertion Force (into Housing)	Apply an axial insertion force on the terminal at a rate of 25 ± 6 mm $(1 \pm \frac{1}{4})$ inch).	15.0 N (3.37 lbf) MAXIMUM insertion force
6.2.4	Durability	Mate connectors up to 25 cycles at a maximum rate of 10 cycles per minute. EIA-364-09	20 milliohms MAXIMUM (change from initial)
6.2.5	Vibration (Random) Shock (Mechanical) EIA-364-1000 Test Group 3 (See section 7.0)	Mate connectors and vibrate per EIA 364-28, test condition VII, Letter D. Test Duration: 15 minutes each axis. Mate connectors and shock at 50 g's with ½ sine wave (11 milliseconds) shocks in the ±X, ±Y, ±Z axes (18 shocks total). EIA-364-27, Test Condition H	20 milliohms MAXIMUM (change from initial) & Discontinuity < 1 microsecond
6.2.6	Wire Pullout Force (Axial)	Apply an axial pullout force on the wire at a rate of 25 ± 6 mm (1 ± ¼ inch).	16 AWG = 88 N (19.8 lbf) 18 AWG = 88 N (19.8 lbf) 20 AWG = 36 N (8.09 lbf) MINIMUM pullout force according to UL1977
6.2.7	Connector Un-mate Force w/o Thumb Latch Locked (destructive)	Mate loaded connectors fully. Pull connectors apart at a rate of 25 ± 6mm (1 ± 1/4 inch) per minute.	80 N (17.98 lbf) MINIMUM retention force
6.2.8	Normal Force	Apply a perpendicular force	3.58 N MAX
6.2.9	Plug weather Cap Mate/Unmate	Insert and withdraw (male to female) at a rate of 25 ± 6 mm (1 ± ¼ inch) per minute.	Mate: 70N Max Unmate: 4N Min

Squba Connectors Web Page



REVISION:	<u>ECM INFORMATION:</u> <u>EC No:</u> 732935	TITLE:	PRODUCT SPECIFICATION				SHEET No.
DATE: 2022/12/22 SQUBA 3.6 INTERC					NNECT SYSTE	M	10 of 15
DOCUMEN	DOCUMENT NUMBER:		DOC PART:	CREATED / REVISED BY:	CHECKED BY:	<u>APPRO</u>	VED BY:
207	7760000-PS	PS	000	VENKAS5	VENKAS5	MRAMA	KRISHNA
TEMPLATE FILE	NAME: 1703070003 REV A						



6.2.10	Receptacle Weather Cap Mate/Unmate	Insert and withdraw (male to female) at a rate of 25 ± 6 mm (1 ± ¼ inch) per minute.	Mate: 35N Max Unmate: 50N Min
6.2.11	Vibration (Weather cap)	Per EIA-364-28 test condition VII-G Mate connectors halves to respective Caps and vibrate for 15 minutes each axis.	Weather Cap should not unmate

6.3 **ENVIRONMENTAL PERFORMANCE**

ITEM	DESCRIPTION	TEST CONDITION	REQUIREMENT
6.3.1	Temperature life EIA-364-1000 Test group 1 (See section 7.0)	Mate connectors; expose to: 240 hours at 105 ± 2°C. EIA-364-17, Method A	20 milliohms MAXIMUM (change from initial) & Visual: No Damage
6.3.2	Shock (Thermal) EIA-364-1000 Test group 2A & 2B (See section 7.0)	Mate connectors; expose to 5 cycles of: Temperature °C Duration (Minutes) -40 +0/-3 30 +25 ±10 5 MAXIMUM +105 +3/-0 30 +25 ±10 5 MAXIMUM EIA-364-32, Test Condition VIII	20 milliohms MAXIMUM (change from initial) & Visual: No Damage
6.3.3	IPX8 Continuous Water Immersion	IEC 60529, Ed. 2.1. Mate connectors/ weather caps and immerse in water at a depth of 1.5 meter from the water surface for 30 minutes.	No signs of water indicating ingress inside the connector system
6.3.4	IP6X Dust Exposure	IEC 60529, Ed. 2.1, Connectors: Category 1 Enclosure,8-hour duration. Weather Caps: Category 2 Enclosure,8- hour duration.	No deposit of dust indicating ingress inside the connector system

Squba Connectors Web Page



REVISION:	ECM INFORMATION:	TITLE:					SHEET No.
	EC No: 732935			PRODUCT SPEC	CIFICATION		11 of 15
-	DATE: 2022/12/22		SQL	JBA 3.6 INTERCO	NNECT SYSTE	М	110113
DOCUMENT NUMBER: DOC TYPE:		DOC PART:	CREATED / REVISED BY:	CHECKED BY:	APPRO	VED BY:	
207	7760000-PS	PS	000	VENKAS5	VENKAS5	MRAMA	KRISHNA
TEMPLATE FILE	NAME: 1703070003 REV A						

molex

6.3.5

PRODUCT SPECIFICATION

Cyclic Temperature & Humidity

EIA-364-1000 Test group 2A & 2B (See section 7.0) Mate connectors: cycle per EIA-364-31: 24 cycles at temperature $25 \pm 3^{\circ}$ C at $80 \pm 5^{\circ}$ relative humidity and $65 \pm 3^{\circ}$ C at $50 \pm 5^{\circ}$ relative humidity; dwell time of 1.0 hour; ramp time of 0.5 hours.

20 milliohms MAXIMUM (change from initial)

&

Dielectric Withstanding Voltage: No Breakdown at 500 VAC

ጼ

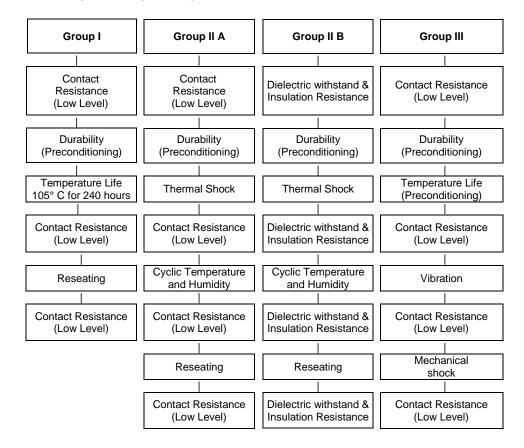
Insulation Resistance: 1000 Megohms MINIMUM

8

Visual: No Damage

7.0 TEST SEQUENCE GROUPS

Reliability Test Sequences per EIA-364-1000



Squba Connectors Web Page



REVISION:	ECM INFORMATION: EC No: 732935 DATE: 2022/12/22	TITLE:	PRODUCT SPECIFICATION SQUBA 3.6 INTERCONNECT SYSTEM				
DOCUMENT NUMBER:		DOC TYPE:	DOC PART:	CREATED / REVISED BY:	CHECKED BY:	APPRO	VED BY:
207	77760000-PS	PS	000	VENKAS5	VENKAS5	MRAMA	KRISHNA
TEMPLATE FILE	NAME: 1703070003 REV A						

molex

PRODUCT SPECIFICATION

Water Sealing (IPX8)

Visual

IPX8 Leak Test

Visual

Dust Sealing (IP6X)

Visual

IP6X Dust Test

Visual

Individual Tests

Connector Mate / Un-mate Force

Crimp Terminal Insertion force

Crimp Terminal Retention force

Wire Pullout force (Axial)

Connector Un-mate force w/o Thumb Latch Locked

Weather Cap Mate/Unmate

Vibration (Weather caps)

Squba Connectors Web Page

TABLE OF CONTENTS



REVISION:	ECM INFORMATION:	TITLE:	SHEET No.
	EC No: 732935	PRODUCT SPECIFICATION	40 × 4E
=	DATE: 2022/12/22	SQUBA 3.6 INTERCONNECT SYSTEM	13 of 15

DOCUMENT NUMBER:	DOC TYPE:	DOC PART:	CREATED / REVISED BY:	CHECKED BY:	APPROVED BY:
2077760000-PS	PS	000	VENKAS5	VENKAS5	MRAMAKRISHNA
TEMPLATE FILENAME: 1703070003 REV A					




8.0 PACKAGING

Parts shall be packaging to protect the parts from damage during standard shipping, storage, and handling.

Plug Crimp Terminal Packaging Specification	2077760000-PK
Receptacle Crimp Terminal Packaging Specification	2077770000-PK
Plug Assembly Packaging Specification	2077780000-PK
Receptacle Assembly Packaging Specification	2077820000-PK

9.0 CABLE TIE AND / OR TWIST TIE LOCATION

CKT Size	Dim T Min.		
2	50.8 mm (2.00")		
3	50.8 mm (2.00")		
4	76.2 mm (3.00")		



The "T" dimension defines a "free" length of wire, or a length of wire that is not subject to significant bias by external factors such as a wire tie, wire twisting, or other means of bending or deforming of the wires that repositions them from their natural relaxed state or location where they enter the housing. Wires are to be dressed in such a manner to allow the terminals to float freely in the pocket. This dimension is general recommendation and may need to be adjusted for different wire gauges and wire type and insulation thickness and insulation material.

Squba Connectors Web Page

PS

2077760000-PS

000

TABLE OF CONTENTS

VENKAS5



MRAMAKRISHNA

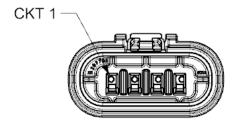
							EEST-17:78CABABA
REVISION:	ECM INFORMATION:	TITLE:					SHEET No.
E	EC No: 732935 DATE: 2022/12/22		SQL	PRODUCT SPE JBA 3.6 INTERCO		М	14 of 15
DOCUMENT NUMBER:		DOC TYPE:	DOC PART:	CREATED / REVISED BY:	CHECKED BY:	APPRO	VED BY:

VENKAS5

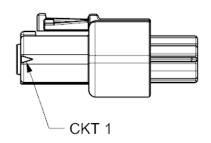


10.0 POLARIZATION AND KEYING OPTIONS

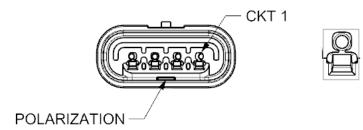
10.1 Receptacle Assembly (Series: 207782)

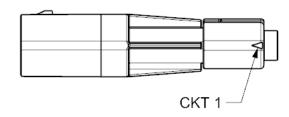






10.2 Plug Assembly (Series: 207778)





Squba Connectors Web Page



REVISION:	ECM INFORMATION:	TITLE:					SHEET No.	
	EC No: 732935		PRODUCT SPECIFICATION				15 of 15	
	DATE: 2022/12/22		SQUBA 3.6 INTERCONNECT SYSTEM					
DOCUMENT NUMBER:		DOC TYPE:	<u>DOC</u> PART:	CREATED / REVISED BY:	CHECKED BY:	APPROVED BY:		
2077760000-PS		PS	000	VENKAS5	VENKAS5	MRAMA	KRISHNA	