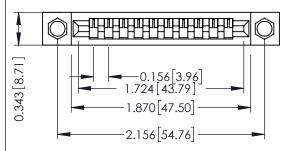
Mounting Option
.156 (3.96) Dia. Mounting Holes

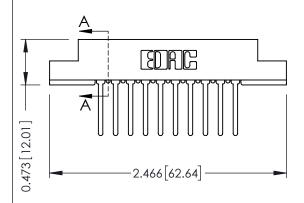
Contact Detail

Wire Wrap .046x.013(1.17x0.33) - Tail LG=.520(13.21) .156 [3.96] Contact Spacing x .200 [5.08] Row Spacing

THIS IS A C.A.D. GENERATED DRAWING DO NOT MAKE MANUAL REVISIONS TO MAS ER.

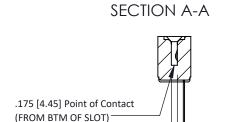
ORIGINAL





See Accompanying Pages for:

- Contact Bend Details
- Mounting Options



J.LEE

307 Assembly

NTS

307 ENG MASTER

DATE: AUG. 11/09

SHEET 1 OF 3

Card Slot Accepts .054 [1.37] to .070 [1.78] Thick P.C. Board

307 / 357 Card Edge Connector Part Number: 357-010-547-104		ACAD RE
		DRAWN:
		CHECKE
EDAC IN	THESE DRAWINGS AND SPECIFICATIONS ARE THE PROPERTY OF EDAG INCAND	SCALE:
TORONTO, ON	VIARIO SHALL NOT BE REPRODUCED, OR COPIED	DRAWING
CANADA	MANUFACTURE OR SALE OF APPARATUS	,

YOUR CONNECTION TO QUALITY & SERVICE WITHOUT WRITTEN PERMISSION.



